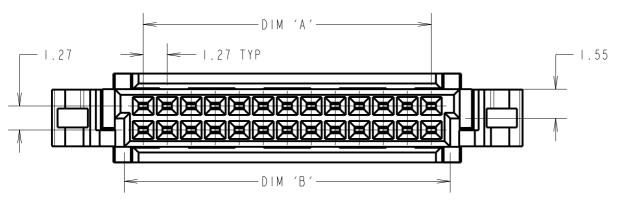
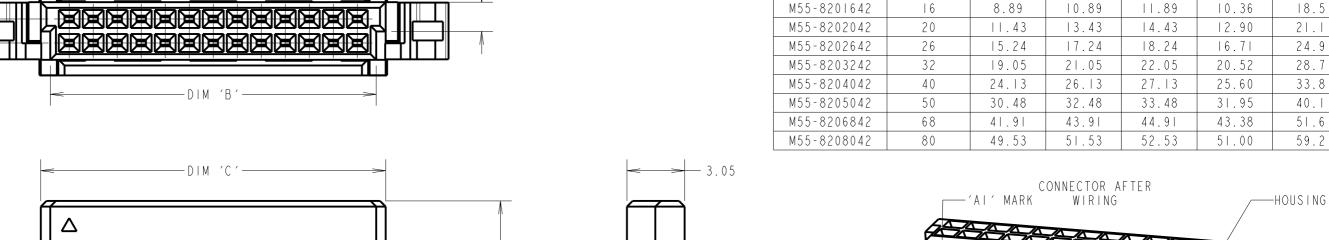
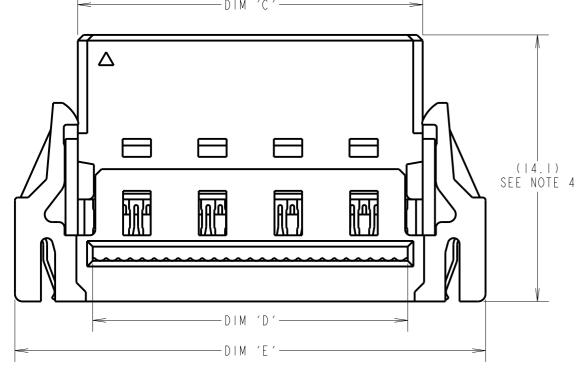
Customer Information Sheet

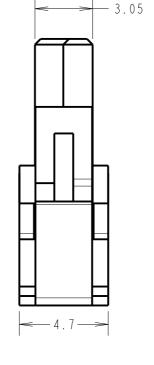
DRAWING No.: M55-820XX42 NOT TO SCALE THIRD ANGLE PROJECTION ALL DIMENSIONS IN mm

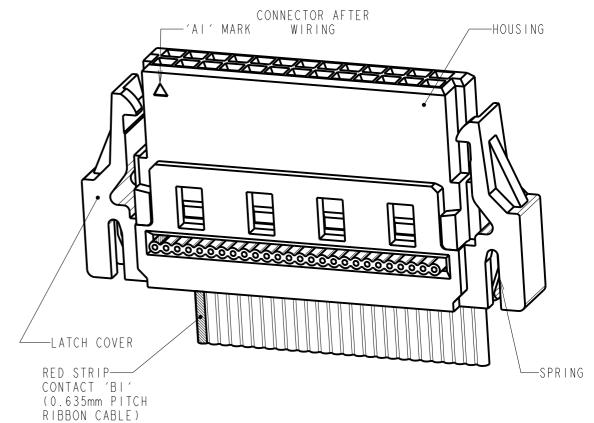






SH SH





DIM 'A'

6.35

CONTACTS

12

DIM 'C'

9.35

DIM 'B'

8.35

DIM 'D'

7.82

DIM 'E'

16.0

- I. RECOMMENDED FOR USE WITH UL2678 30AWG 0.635mm PITCH IDC FLAT RIBBON CABLE.
- 2. FOR PREMADE CABLE ASSEMBLIES SEE PART NUMBER: M55-800XX42-XXXXA.
- 3. FOR COMPLETE SPECIFICATION, SEE COMPONENT SPECFICATION CO47XX
- CONNECTOR HEIGHT ONCE ASSSEMBLED WITH WIRE IS 12.2mm.

PART NUMBER

M55-8201242

- 5. CONNECTORS PACKAGED IN TRAYS. SEE SHEET 4 FOR DETAILS
- 6. RECOMMENDED ASSEMBLY TOOL = Z55-020. SEE INSTRUCTION SHEET IS-51 FOR ASSEMBLY INSTRUCTIONS.

04.08.22 NAME ISS DATE APPROVED: MGP

CHECKED: RTP RAWN: R.ALEXANDER

CUSTOMER REF.:

ASSEMBLY DRG: M55-800XX42-XXXXA

(3.3)

www.harwin.com technical@harwin.com THIS DRAWING AND ANY
INFORMATION OR DESCRIPTIVE
MATTER SET OUT HEREON ARE
CONFIDENTIAL AND COPYRIGHT
PROPERTY OF THE HARWIN
GROUP AND MUST NOT BE DISCLOSED, LOANED, COPIED OR USED FOR MANUFACTURING, TENDERING OR FOR ANY

OTHER PURPOSE WITHOUT THEIR WRITTEN PERMISSION

TOLERANCES X. = ±1mm X.X = ±0.50mr $X.XX = \pm 0.20$ mn $X.XXX = \pm 0.01$ mr

SEE CO47XX (LATEST ISSUE)

MATERIAL:

FINISH: SEE ORDER CODE & CO47XX

1.27mm PITCH IDC FEMALE CABLE CONNECTOR

DRAWING NUMBER:

M55-820XX42 TOTAL No. OF CONTACTS: 12, 16, 20, 26, 32, 42 = GOLD FLASH ON CONTACT AREA. 40, 50, 68, 80 TIN TAILS

ORDER CODE:

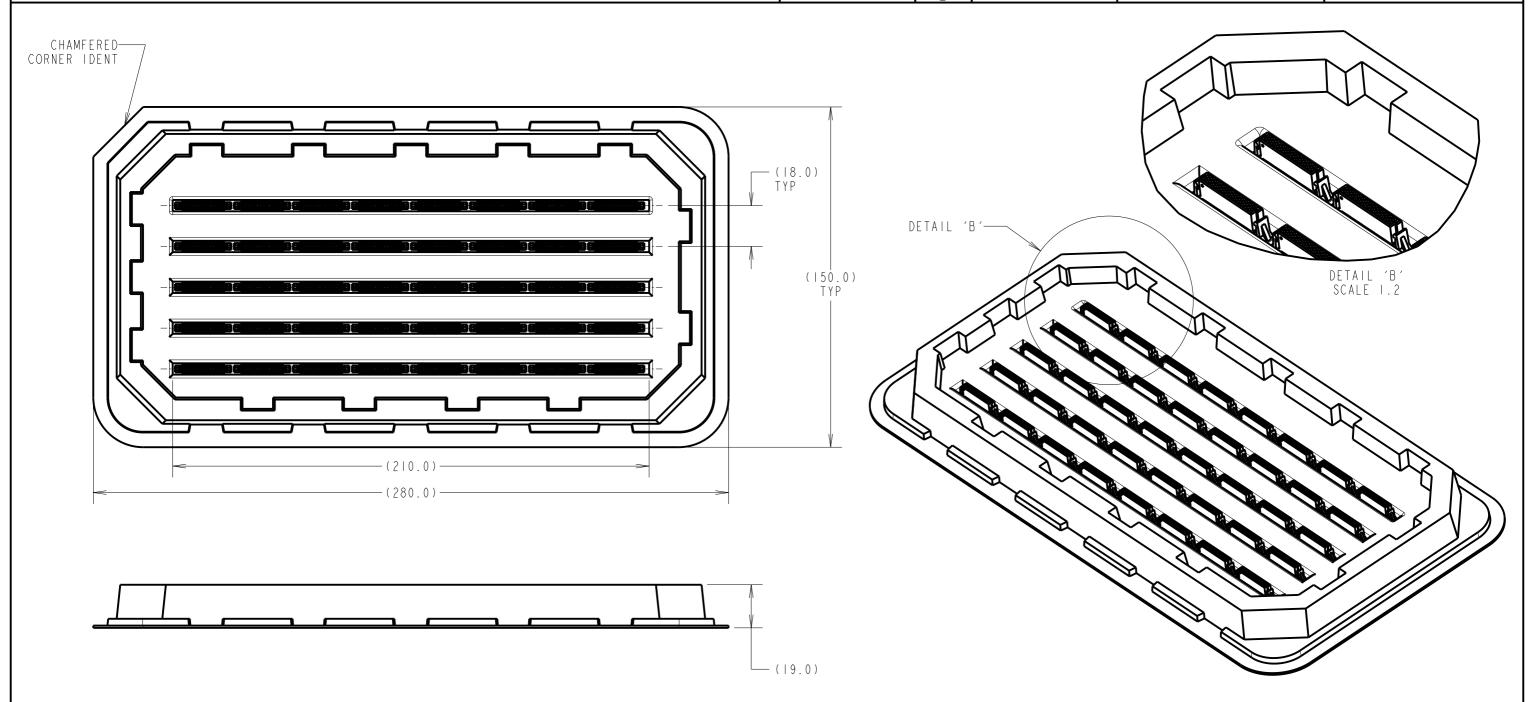
ANGLES = $\pm 5^{\circ}$

UNLESS STATED

M55-820XX42

Customer Information Sheet

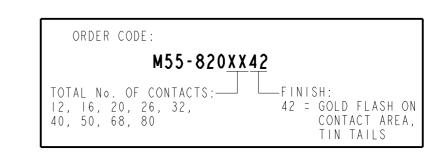




PART NUMBER	PARTS PER ROW	PARTS PER TRAY	PARTS PER BOX
M55-8201242	55-8201242 12		780
M55-8201642	11	55	715
M55-8202042	9	45	585
M55-8202642	8	40	520
M55-8203242	7	35	455
M55-8204042	6	30	390
M55-8205042	5	25	325
M55-8206842	4	20	260
M55-8208042	3	15	195

NOTEC

6. FOR COMPONENT DETAILS SEE SHEET 3.



MGP	2	04.08.22	31771		
NAME	ISS.	DATE	CN/CO		
APPROVED: MGP					
CHECKED: RTP					
DRAWN: R.ALEXANDER					
CUSTOMER REF.:					
ASSEMBLY DRG:					
M55-800XX42-XXXXA					

	MARWIN
ı	www.harwin.com

technical@harwin.com

THIS DRAWING AND ANY
INFORMATION OR DESCRIPTIVE
MATTER SET OUT HEREON ARE
CONFIDENTIAL AND COPYRIGHT
PROPERTY OF THE HARWIN
GROUP AND MUST NOT BE
DISCLOSED, LOANED, COPIED
OR USED FOR MANUFACTURING,
TENDERING OR FOR ANY
OTHER PURPOSE WITHOUT
THEIR WRITTEN PERMISSION.

 $\begin{array}{c} \text{YL} \\ \text{HT} \\ \text{HT} \\ \text{X.X} = \pm 0.50 \text{mm} \\ \text{X.XX} = \pm 0.20 \text{mm} \\ \text{X.XXX} = \pm 0.20 \text{mm} \\ \text{ANGLES} = \pm 5^{\circ} \\ \text{I.} \\ \text{UNLESS STATED} \end{array}$

TOLERANCES

MATERIAL: SEE CO47XX (LATEST ISSUE)

FINISH: SEE ORDER CODE & CO47XX

I.27mm PITCH IDC FEMALE CABLE CONNECTOR

DRAWING NUMBER:

M55-820XX42

20XX42