Datamate

Contents

Introduction	74
Datamate Mix-Tek: 2.00/4.00mm pitch High-Reliability Connectors	
Specifications	76
Power Connectors	78
Power/Signal Connectors	85
Coax Connectors	90
Housings Only	95
Contacts	102
Metal Backshells	105
Datamate J-Tek: Jackscrew 2.00mm pitch High-Reliability Connectors	
Specifications	108
Female Connectors & Cable Assemblies	111
Female T-Contact & Cable Assemblies	127
Female Backshells	132
Male Connectors & Cable Assemblies	133
Male Backshells	149
Flex Circuit Assemblies	150
Datamate J-Tek 3-Row: 2.00mm pitch High-Reliability Connectors	
Specifications	151
Female Connectors	152
Male Connectors	155
Datamate L-Tek: Latched 2.00mm pitch High-Reliability Connectors	
Specifications	157
Female Connectors & Cable Assemblies	159
Male Connectors	166

Tooling 174

These Catalog pages are provided for reference only. Please consult the applicable Drawings and Specifications online for the latest technical data.

Datamate Connectors Introduction

Datamate is a 2mm pitch High-Reliability, high performance connector range from Harwin. The range has a proven track record for performance under extreme conditions, and complies with British Standard 9525-F0033

Datamate provides a low-profile solution for all variations of cable-to-board, board-to-board and cable-to-cable interconnect requirements. The range has seen many developments to match customer and market demands, and now includes 1-, 2- and 3-row configurations, vertical and horizontal in both Throughboard and Surface Mount designs for PCB flexibility. To meet the demanding requirements of vibration, shock and acceleration, added security is available with the options of latches (for space-saving) or jackscrews (for maximum strain-relief).


With the addition of Datamate Mix-Tek, the 3A signal contacts can be supplied in the same connector as 20A power, 40A high power, or 6GHz coax connections, giving complete flexibility of design. Other range additions include the 101Lok fixing - designed for fast mating with a quarter-turn bayonet-style jackscrew.

- ✤ 3A per contact (all electrically loaded; 3.3A per individual contact)
- 4-finger contact design to maintain electrical contact through high vibration and shock
- Beryllium Copper Contact for improved temperature range: -55°C to +125°C
- Datamate Signal
- Strong stainless steel jackscrew fixings for maximum strain relief, or lightweight space-saving locking latches
- Lightweight metal and plastic hood options for shielding and additional cable protection
- Choices of pre-wired contacts or full cable assemblies from stock, for prototyping and full production

- 500 Mating cycles durability
- Professional connector system at commercial prices
- Ongoing development program for High-Reliability connectors from Harwin
- Online videos and Cable assembly facility for assistance with cabling requirements

Datamate Mix-Tek

- Multiple variations of power-only, power-and-signal, or coax only cariations of connectors, available from stock
- Full cable assembly options for coax and power, in 2/4/6/8 contact connectors on 4mm pitch
- Compatible with lightweight metal hoods for shielding and cable protection



Datamate Connectors Product Features

Four Finger Beryllium Copper Contact

Proven high-reliability contact design ensures signal integrity under extremes of bump, vibration and shock. Durable to over 500 mating cycles.



Polarization

All Datamate designs feature polarization to prevent mis-mating in everyday use.



Rugged construction

For use in harsh environments where high vibration, shock and temperature are a consideration.



Innovative fast-acting bayonet fixing

101Lok utilises a 101-degree turn to quickly and simply lock mating connectors together.



Ready-made Cable Assemblies

Wide selection of stocked single and double-ended cable assemblies, with jackscrews or latching connectors, signal or power contacts.



Single piece metal Backshells for EMC Shielding

Compatible with the J-Tek and Mix-Tek connector ranges, these robust hoods provide full 360° shielding, complete with retention feature on cable exit for fixing additional braiding.



Low outgassing emissions

Plastic housings with outgassing emissions within NASA & ESA recommendations, ready for space and low-pressure research.



All dimensions in mm.

Comprehensive Operating Temperature

All connectors suitable for operational temperatures from -55°C to +125°C, due to high quality material choice.





Datamate Mix-Tek Specification

Glass-filled thermoplastic UL94V-0

Brass shell, with Beryllium Copper

Housings: Female contacts:

Male contacts: Finish:

Current

Individual contacts in isolation:	3.3A max (at)
	2.6A max (at
All contacts simultaneously:	3.0A max (at 2

Working voltage

At sea level 1013 mbar: Voltage proof

- At sea level 1013 mbar:
- Contact resistance Initial: After conditionina:

Insulation resistance Initial: After conditioning:

25°C) 85°C) 25°C) 2.2A max (at 85°C)

See individual pages

800V DC or ACrms

inner contact

Copper alloy

1,200V DC or ACrms

20m0 max 25mΩ max

1.000MΩ min $100M\Omega$ min

Power Contacts

Materials

Latching collar: Other metallic parts: Beryllium Copper, Nickel plated Copper alloy, Gold plated

Electrical

Current (in isolation) 32x, 33x: PFx, PMx: Contact resistance:

20A max 40A nominal, up to 80A max 6mΩ max

Insertion force (max) 32x, 33x: PFx, PMx:	8N 15N
Withdrawal force (min):	0.5N
Contact replacement in connector:	5 times
Power contact accommodation 32x, 33x:	12 to 20 AWG
PFx, PMx:	10 AWG

All dimensions in mm.

Durability:	500 operations
Insertion force (max):	2.8N
Withdrawal force (min):	0.2N
Signal crimp accommodation:	22 AWG to 28 AWG BS 3G 210 Type A

Environmental

Environmental classification: Operational temperature: *Vibration sensitivity:

*Bump severity: *Shock severity: *Acceleration severity: 55/125/56 days at 95% RH -55°C to +125°C 10Hz to 2000Hz, 0.75mm, 98m/s² (10G), duration 6h 390m/s² (40G), 4000 ±10 bumps 981m/s² (100G) for 6ms 490m/s² (50G)

AWG

* Tested with connectors with Jackscrews.

Coax Contacts

Materials

Latching collar: Other metallic parts: Insulator:

Beryllium Copper, Nickel plated Copper alloy, Gold plated PTFE

GHz max

Electrical

Frequency range:	6GHz (depending on cable)
Impedance:	50Ω
VSWR:	1.05 + (0.04 x Frequency) GF
Operating voltage (sea level):	180V AC at 500mA
Maximum voltage (sea level):	1000V ACrms
Contact resistance:	6mΩ max
Insulation resistance:	$10^6 M\Omega$ at 250V ACrms

Mechanical

Insertion force (max): Withdrawal force (min): Contact replacement in connector:

0.5N

20N

5 times

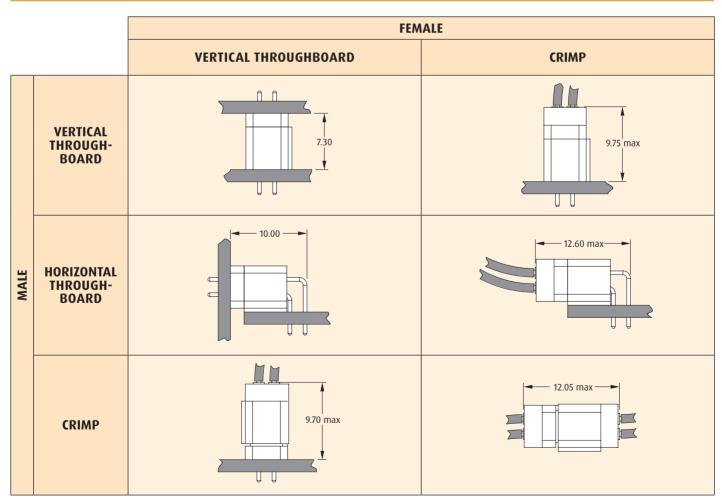


Datamate Mix-Tek Pin Numbering

	FEMALE	MALE
POWER OR COAX ONLY		
SIGNAL AND POWER		A B 456

DATAMATE MIX-TEK

Mating Profiles



All dimensions in mm.



Standard high-reliability connectors fitted with power contacts on 4mm pitch.

	ТҮРЕ		
	Cable Assemblies	Female Cable - Hex Slotted Jackscrews	Male Horizontal 3.5mm PC Tail - 5mm Board Mount Jackcrew
2 Power	Female Single Ended (Female to Cut End) Hex Socket Jackscrews M80-FC325F1-02-0150L		
	Male Single Ended (Male to Cut End) Jackscrew Fixing M80-MC335M1-02-0150L	M80-4000000F1-02-325-00-000	б ^{иб¹бб¹ м80-500000м5-02-333-00-000}
1.5	Female Single Ended (Female to Cut End) Hex Socket Jackscrews M80-FC325F1-04-0150L	80000 m	<u>@@@@@@</u>
4 Power	Male Single Ended (Male to Cut End) Jackscrew Fixing M80-MC335M1-04-0150L	M80-4000000F1-04-325-00-000	BO ⁹ O ⁹ O ⁹ B M80-5000000M5-04-333-00-000
	Female Single Ended (Female to Cut End) Hex Socket Jackscrews M80-FC325F1-06-0150L	2000000 g	<u>@</u> \
6 Power	Male Single Ended (Male to Cut End) Jackscrew Fixing M80-MC335M1-06-0150L	M80-4000000E1-06-325-00-000	M80-5000000M5-06-333-00-000
	Female Single Ended (Female to Cut End) Hex Socket Jackscrews M80-FC325E1-08-01501	200000000 35	@ <u>@@@@@@@@@@</u>
8 Power	Male Single Ended (Male to Cut End) Jackscrew Fixing	and a consider of the of the	Gererer a 22 a
			M80-5000000M5-08-333-00-000
10 Power		The second secon	Geographic Construction of the second
		M80-4000000F1-10-325-00-000	M80-5000000M5-10-333-00-000
2 High	Hex Socket Jackscrews M80-FCPF5F1-02-0150L		
Power	Male Single Ended (Male to Cut End) Jackscrew Fixing M80-MCPM5M1-02-0150L	M80-4000000F1-02-PF5-00-000	M80-5000000M5-02-PM3-00-000
4 High	Female Single Ended (Female to Cut End) Hex Socket Jackscrews M80-FCPF5F1-04-0150L		Planade
Power	Male Single Ended (Male to Cut End) Jackscrew Fixing M80-MCPM5M1-04-0150L	M80-4000000F1-04-PF5-00-000	M80-5000000M5-04-PM3-00-000
6 High	Female Single Ended (Female to Cut End) Hex Socket Jackscrews M80-FCPF5F1-06-0150L		Pacadael
Power	Male Single Ended (Male to Cut End) Jackscrew Fixing M80-MCPM5M1-06-0150L	M80-4000000F1-06-PF5-00-000	M80-5000000M5-06-PM3-00-000
	Female Single Ended (Female to Cut End) Hex Socket Jackscrews		
8 High Power	M80-FCPF5F1-08-0150L Male Single Ended (Male to Cut End) Jackscrew Fixing M80-MCPM5M1-08-0150L		
	IO Power 2 High Power 4 High Power 6 High Power 8 High	2 PowerFemale Single Ended (Female to Cut End) Hex Socket Jackscrews M80-FG325F1-02-0150L4 PowerFemale Single Ended (Male to Cut End) Jackscrew Fixing M80-MC335M1-02-0150L4 PowerFemale Single Ended (Female to Cut End) Hex Socket Jackscrews M80-FG325F1-04-0150L6 PowerFemale Single Ended (Female to Cut End) Jackscrew Fixing M80-MC335M1-04-0150L6 PowerFemale Single Ended (Female to Cut End) Jackscrew Fixing M80-MC335M1-04-0150L8 PowerFemale Single Ended (Male to Cut End) Jackscrew Fixing M80-MC335M1-06-0150L8 PowerFemale Single Ended (Female to Cut End) Jackscrew Fixing M80-MC335M1-06-0150L8 PowerFemale Single Ended (Female to Cut End) Jackscrew Fixing M80-MC335M1-08-0150L8 PowerFemale Single Ended (Female to Cut End) Jackscrew Fixing M80-MC335M1-08-0150L4 High PowerFemale Single Ended (Female to Cut End) Jackscrew Fixing M80-RCPF5F1-02-0150L4 High PowerFemale Single Ended (Female to Cut End) Jackscrew Fixing M80-RCPF5F1-02-0150L4 High PowerFemale Single Ended (Female to Cut End) Jackscrew Fixing M80-RCPF5F1-04-0150L6 High PowerFemale Single Ended (Female to Cut End) Jackscrew Fixing M80-RCPF5F1-04-0150L6 High PowerFemale Single Ended (Female to Cut End) Jackscrew Fixing M80-RCPF5F1-06-0150L7 High PowerFemale Single Ended (Female to Cut End) Jackscrew Fixing M80-RCPF5F1-06-0150L8 High PowerFemale Single Ended (Female to Cut End) Jackscrew Fixing M80-RCPF5F1-06-0150L8 High PowerFemale Single Ended (Female to C	Cable Assemblies Female Cable - Hex Slotted Jackscrews 2 Power Female Single Ended (Female to Cut End) Hes Socket Jackscrew Fixing M80-FG325F1-02-01501 M80-MG335M1-02-01501 4 Power Female Single Ended (Female to Cut End) Hes Socket Jackscrew Fixing M80-MG335M1-02-01501 M80-4000000F1-02-325-00-000 4 Power Female Single Ended (Female to Cut End) Jackscrew Fixing M80-MG335M1-02-01501 M80-4000000F1-02-325-00-000 6 Power Female Single Ended (Female to Cut End) Jackscrew Fixing M80-MG335M1-00-01501 M80-4000000F1-02-325-00-000 8 Power Female Single Ended (Male to Cut End) Jackscrew Fixing M80-MG335M1-00-01501 M80-4000000F1-06-325-00-000 8 Power Female Single Ended (Female to Cut End) Jackscrew Fixing M80-MG335M1-08-01501 M80-4000000F1-08-325-00-000 10 Power Female Single Ended (Female to Cut End) Jackscrew Fixing M80-MG35M1-08-01501 M80-4000000F1-08-325-00-000 4 High Power Female Single Ended (Female to Cut End) Jackscrew Fixing M80-MC95F1-00-21501 M80-4000000F1-08-325-00-000 4 High Power Female Single Ended (Female to Cut End) Jackscrew Fixing M80-MC95F1-00-01501 M80-4000000F1-08-325-00-000 4 High Power Female Single Ended (Female to Cut End) Jackscrew Fixing M80-MC95F1-00-01501 M80-4000000F1-08-325-00-000 4 High Power Female Single Ended

All dimensions in mm.

DATAMATE POWER

Standard high-reliability connectors fitted with power contacts on 4mm pitch.

		ТҮРЕ		
		Male Vertical 3.5mm Tail - Jackscrew Fixing	Male Vertical 3.5mm Tail - 3.5mm Board Mount Jackcrew	Male Vertical 5mm Tail - 5mm Board Mount Jackcrew
	2 Power	M80-5000000M1-02-331-00-000	M80-500000M2-02-331-00-000	M80-500000M3-02-332-00-000
	4 Power	M80-5000000M1-04-331-00-000	M80-5000000M2-04-331-00-000	M80-500000M3-04-332-00-000
	6 Power		M80-500000M2-06-331-00-000	M80-5000000M3-06-332-00-000
OF CONTACTS	8 Power		M80-5000000M2-08-331-00-000	M80-5000000M3-08-332-00-000
TOTAL NO. 0	10 Power		M80-500000M2-10-331-00-000	М80-5000000M3-10-332-00-000
	2 High Power	M80-5000000M1-02-PM1-00-000	M80-5000000M2-02-PM1-00-000	
	4 High Power	M80-5000000M1-04-PM1-00-000	M80-500000M2-04-PM1-00-000	
	6 High Power	M80-500000M1-06-PM1-00-000	M80-5000000M2-06-PM1-00-000	



Female Power Cable Connector Kit

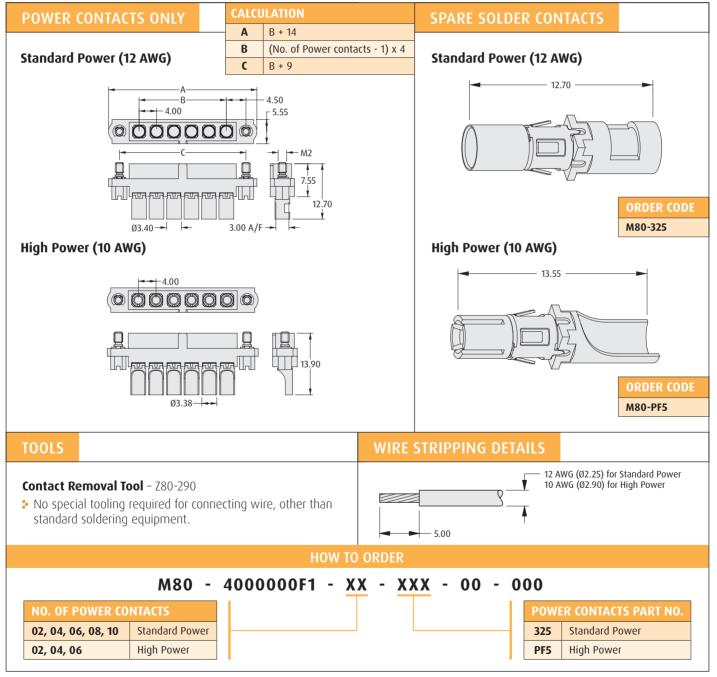
- Part numbers are for a complete kit of a housing and the applicable number of contacts.
- Hexagonal slotted jackscrews are assembled where specified.
- Polarized housings.

DATAMATE POWER

Standard Power contacts rated to 20A, High Power to 40A.



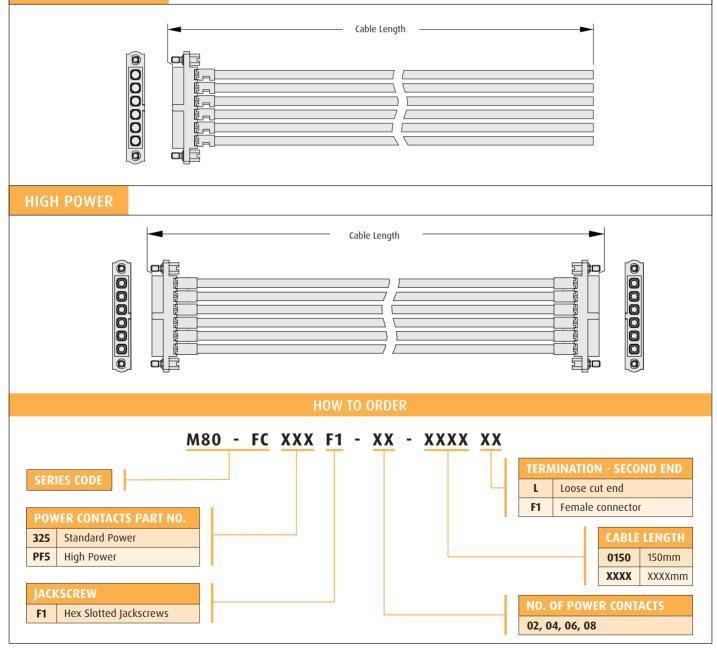
IARWi



Female Cable Assemblies

- Ready-made cable assemblies, fully tested and inspected.
- Standard Power contacts are rated to 20A, and are fitted with 12AWG, white PTFE-insulated cables.
- High Power are rated to 40A nominal, up to 80A max. Fitted with 10AWG, white PTFE-insulated cables.
- Cable assemblies are constructed with Contact A to Contact A, Contact B to Contact B, etc.

STANDARD POWER



0000000000

All dimensions in mm.

10000

Male Vertical Throughboard

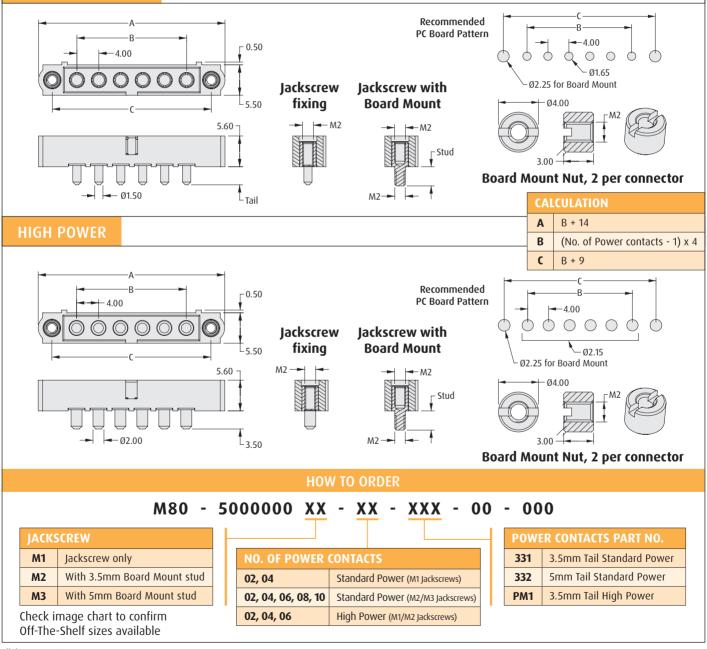
- A selection of stocked Datamate Mix-Tek solder tail standard layouts.
- Choice to suit two PCB thicknesses and two stud lengths
- Standard Power contacts rated to 20A.
- High Power rated to 40A nominal, up to 80A max.



IARWiN

STANDARD POWER

DATAMATE POWER



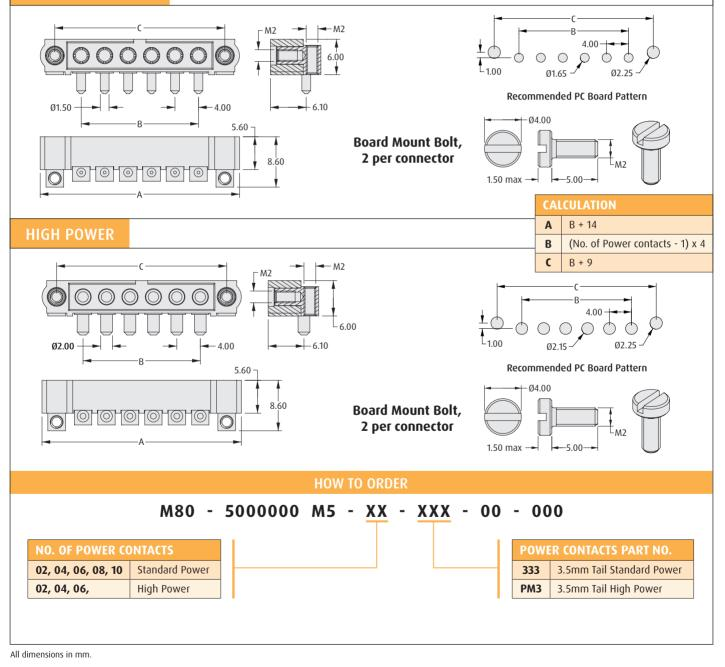
Male Horizontal Throughboard

- Choice to suit two PCB thicknesses and two stud lengths.
- Standard Power contacts rated to 20A
- High Power rated to 40A nominal, up to 80A max.



IARWir

STANDARD POWER





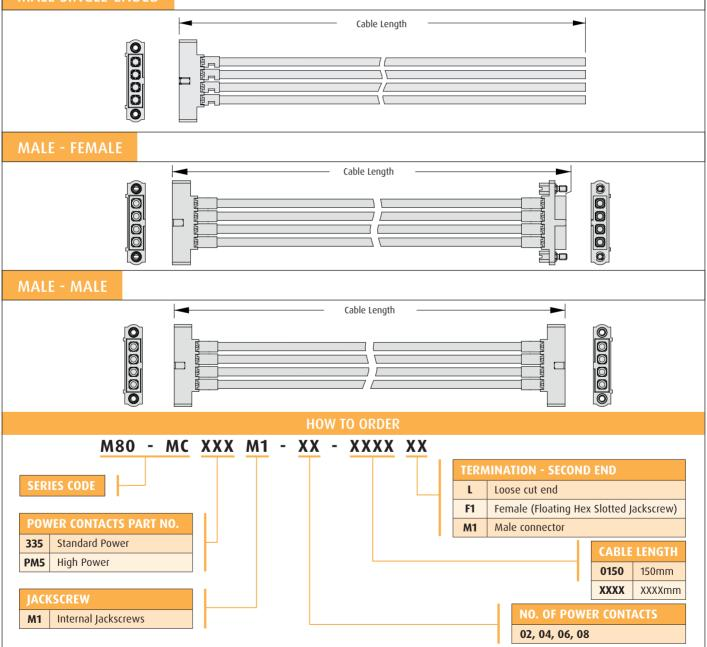
www.harwin.com

Male Cable Assemblies

- ▶ Ready-made cable assemblies, fully tested and inspected
- Standard Power contacts are rated to 20A, and are fitted with 12AWG, white PTFE-insulated cables.
- High Power are rated to 40A nominal, up to 80A max. Fitted with 10AWG, white PTFE-insulated cables.
- Cable assemblies are constructed with Contact A to Contact A, Contact B to Contact B, etc.

MALE SINGLE-ENDED

DATAMATE POWER



1ARWiN

Standard high-reliability connectors fitted with a combination of signal and 20A power contacts.

			ТҮРЕ		
			Female Cable - Hex Slotted Jackscrews	Male Horizontal 3mm Tail - 5mm Board Mount Jackcrew	
		2 Signal	M80-4C10205F1-02-325-00-000		
		4 Signal	M80-4C10405F1-02-325-00-000	M80-5L10405M5-02-333-00-000	
	2 Power	6 Signal	M80-4C10605F1-02-325-00-000		
		8 Signal	M80-4C10805F1-02-325-00-000		
TOTAL NO. OF CONTACTS		12 Signal	M80-4C11205F1-02-325-00-000		
		2 Signal	M80-4C10205F1-04-325-00-000		
		4 Signal	M80-4C10405F1-04-325-00-000	M80-5L10405M5-04-333-00-000	
	4 Power	6 Signal	M80-4C10605F1-04-325-00-000		
		8 Signal	M80-4C10805F1-04-325-00-000		
		12 Signal	M80-4C11205F1-04-325-00-000		

All dimensions in mm.



Standard high-reliability connectors fitted with a combination of signal and 20A power contacts.

			ТҮРЕ		
			Male Vertical 3mm Tail - Jackscrew fixing	Male Vertical 3mm Tail - 3.5mm Board Mount Jackcrew	
		2 Signal	M80-5T10205M1-02-331-00-000	M80-5T10205M2-02-331-00-000	
		4 Signal	M80-5T10405M1-02-331-00-000	M80-5T10405M2-02-331-00-000	
	2 Power	6 Signal	М80-5T10605M1-02-331-00-000		
		8 Signal	М80-5T10805M1-02-331-00-000		
TOTAL NO. OF CONTACTS		12 Signal	<u>Малалалала</u> <u>Малалалала</u> <u>Малалала</u> <u>Малалала</u> <u>Малалала</u> <u>Малалала</u> <u>Малалала</u> <u>Малалала</u> <u>Малалала</u> <u>Малалала</u> <u>Малалала</u> <u>Малалала</u> <u>Малалала</u> <u>Малалала</u> <u>Малалала</u> <u>Малалала</u> <u>Малалала</u> <u>Малалала</u> <u>Малалала</u> <u>Малалала</u> <u>Малалала</u> <u>Малала</u> <u>Малала</u> <u>Малала</u> <u>Малала</u> <u>Малала</u> <u>Малала</u> <u>Малала</u> <u>Малала</u> <u>Малала</u> <u>Малала</u> <u>Малала</u> <u>Малала</u> <u>Малала</u> <u>Малала</u> <u>Малала</u> <u>Малала</u> <u>Малала</u> <u>Малала</u> <u>Малала</u> <u>Малала</u> <u>Малала</u> <u>Малала</u> <u>Малала</u> <u>Малала</u> <u>Малала</u> <u>Малала</u> <u>Малала</u> <u>Малала</u> <u>Малала</u> <u>Малала</u> <u>Малала</u> <u>Малала</u> <u>Малала</u> <u>Малала</u> <u>Малала</u> <u>Малала</u> <u>Малала</u> <u>Малала</u> <u>Малала</u> <u>Малала</u> <u>Малала</u> <u>Малала</u> <u>Малала</u> <u>Малала</u> <u>Малала</u> <u>Малала</u> <u>Малала</u> <u>Малала</u> <u>Малала</u> <u>Малала</u> <u>Малала</u> <u>Малала</u> <u>Малала</u> <u>Малала</u> <u>Малала</u> <u>Малала</u> <u>Малала</u> <u>Малала</u> <u>Малала</u> <u>Малала</u> <u>Малала</u> <u>Малала</u> <u>Малала</u> <u>Малала</u> <u>Малала</u> <u>Малала</u> <u>Малала</u> <u>Малала</u> <u>Малала</u> <u>Малала</u> <u>Малала</u> <u>Малала</u> <u>Малала</u> <u>Малала</u> <u>Малала</u> <u>Малала</u> <u>Малала <u>Малала</u> <u>Малала</u> <u>Малала</u> <u>Малала</u> <u>Малала</u> <u>Малала</u> <u>Малала</u> <u>Малала</u> <u>Малала</u> <u>Малала</u> <u>Малала <u>Малала</u> <u>Малала</u> <u>Малала</u> <u>Малала <u>Малала</u> <u>Малала</u> <u>Малала</u> <u>Малала</u> <u>Малала</u> <u>Малала <u>Малала</u> <u>Малала</u> <u>Малала</u> <u>Малала</u> <u>Малала <u>Малала</u> <u>Малала</u> <u>Малала</u> <u>Малала</u> <u>Малала <u>Малала</u> <u>Малала</u> <u>Малала <u>Малала</u> <u>Малала <u>Малала</u> <u>Малала <u>Малала</u> <u>Малала</u> <u>Малала</u> <u>Малала <u>Малала</u> <u>Малала</u> <u>Малала</u> <u>Малала</u> <u>Малала</u> <u>Малала</u> <u>Малала</u> <u>Малала</u> <u>Малала</u> <u>Малала <u>Малала</u> <u>Малала</u> <u>Малала</u> <u>Малала</u> <u>Малала</u> <u>Малала</u> <u>Малала <u>Малала</u> <u>Малала <u>Малала</u> <u>Малала <u>Малала</u> <u>Малала <u>Малала</u> <u>Малала <u>Малала <u>Малала <u>Мала</u> <u>Малала <u>Малала <u>Малала <u>Малала <u>Малала</u> <u>Малала <u>Малала <u>Малала</u> <u>Малала <u>Малала <u>Малала <u>Малала <u>Малала</u> <u>Малала <u>Малала <u>Малала <u>Малала</u> <u>Малала <u>Малала <u>Малала <u>Малала <u>Малала <u>Малала <u>Малала <u>Малала <u>Малала <u>Малала <u>Малала <u>Малала <u>Малала <u>Малала <u>Малала <u>Малала <u>Малала <u>Малала <u>Малала <u>Малала <u>М</u></u></u></u></u></u></u></u></u></u></u></u></u></u></u></u></u></u></u></u></u></u></u></u></u></u></u></u></u></u></u></u></u></u></u></u></u></u></u></u></u></u></u></u></u></u></u></u></u></u></u></u>		
		2 Signal	M80-5T10205M1-04-331-00-000	M80-5T10205M2-04-331-00-000	
		4 Signal	M80-5T10405M1-04-331-00-000	M80-5T10405M2-04-331-00-000	
	4 Power	6 Signal	M80-5T10605M1-04-331-00-000	M80-5T10605M2-04-331-00-000	
		8 Signal	M80-5T10805M1-04-331-00-000	M80-5T10805M2-04-331-00-000	
		12 Signal	M80-5T11205M1-04-331-00-000		



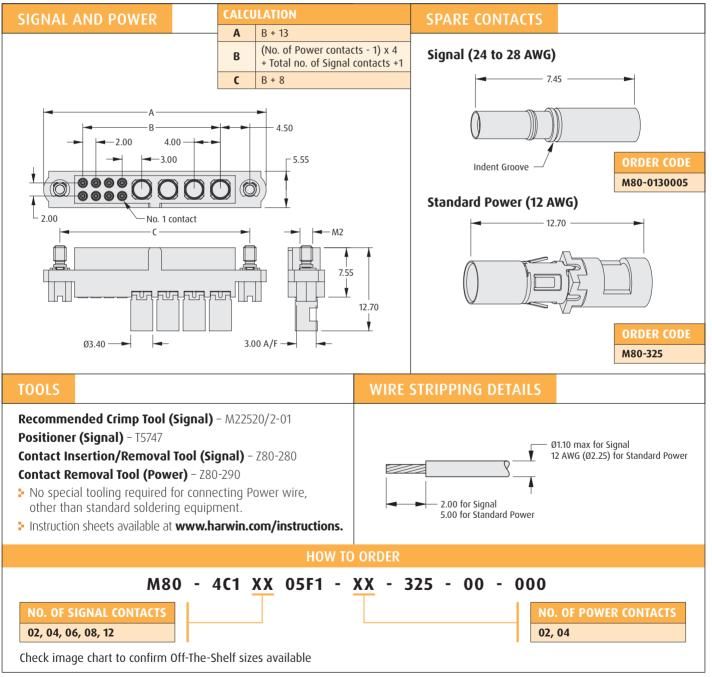
Female Power/Signal Cable Connector Kit

- Part numbers are for a complete kit of a housing and the applicable number of contacts.
- Hexagonal slotted jackscrews are assembled.
- Polarized housings.
- Standard Power contacts rated to 20A, signal to 3A.



1ARWir

DATAMATE POWER/SIGNAI



Male Power/Signal Vertical Throughboard

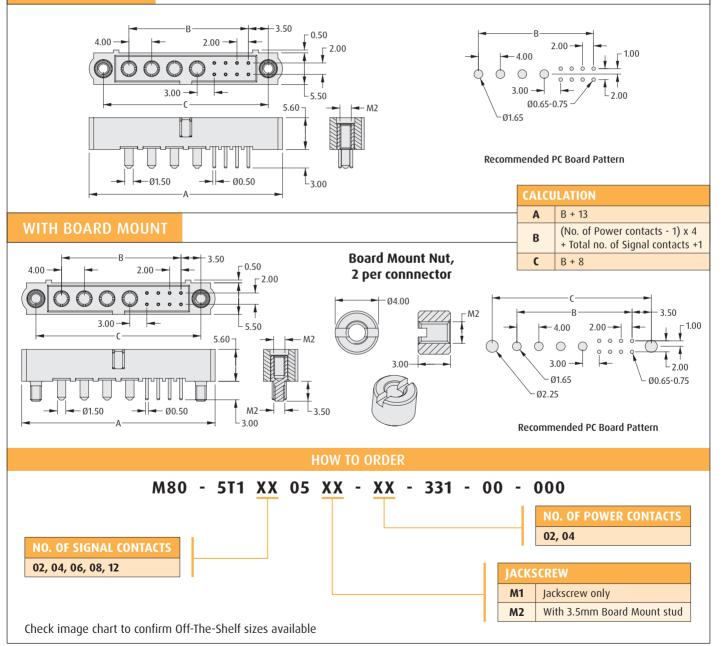
- A selection of stocked Datamate Mix-Tek solder tail standard layouts.
- Choice to suit two PCB thicknesses and two stud lengths
- Polarized housings.

DATAMATE POWER/SIGNAL

Standard Power contacts rated to 20A, signal to 3A.



JACKSCREW ONLY



All dimensions in mm.

IARWiN

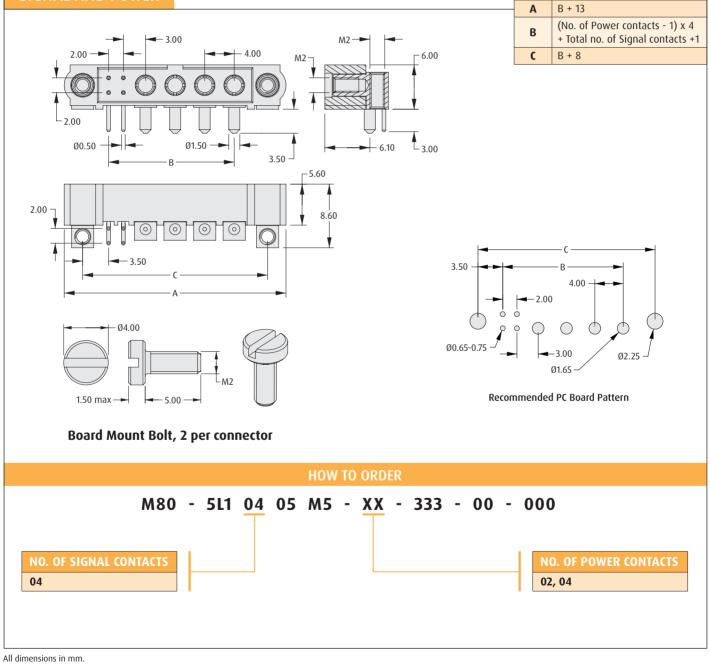
Male Power/Signal Horizontal Throughboard


- A selection of stocked Datamate Mix-Tek solder tail standard layouts.
- Polarized housings.
- Standard Power contacts rated to 20A, signal to 3A.



CALCULATION

SIGNAL AND POWER





Standard high-reliability connectors fitted with coax contacts on 4mm pitch.

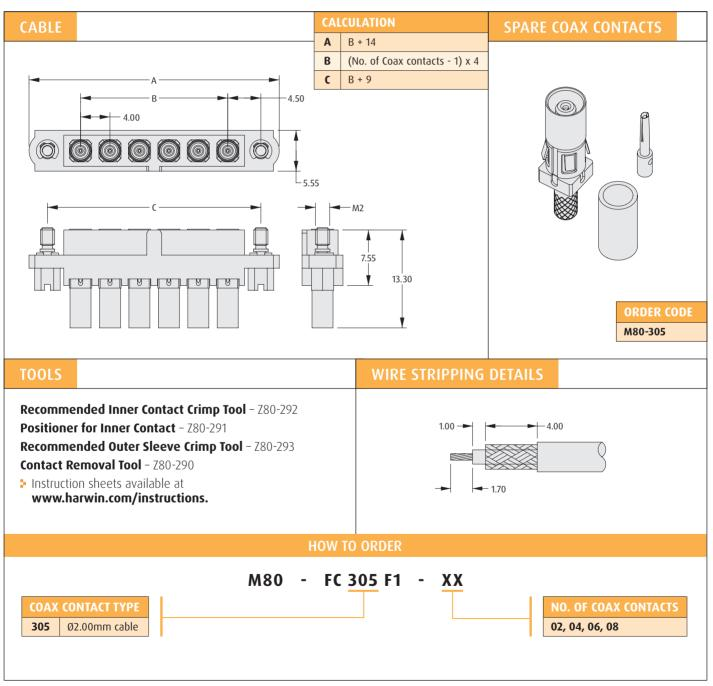
		ТҮРЕ		
		Female Cable Connectors - Hex Slotted Jackscrews	Male Vertical 3mm Tail - 3.5mm Board Mount Jackcrew	Male Vertical 4.5mm Tail - 5mm Board Mount Jackcrew
	2 Coax	M80-FC305F1-02	M80-MV311M2-02	M80-MV312M3-02
F CONTACTS	4 Coax	M80-FC305F1-04	M80-MV311M2-04	M80-MV312M3-04
TOTAL NO. 0	6 Coax	M80-FC305F1-06	М80-МV311M2-06	Мадаа СПЛПППППППП M80-MV312M3-06
	8 Coax	M80-FC305F1-08	М80-МV311M2-08	Падарааа Спицицицицицици м80-мv312м3-08

		ТҮРЕ		
		Female Cable Assemblies - Hex Slotted Jackscrews	Male Horizontal 3mm Tail - 5mm Board Mount Jackcrew	Male Horizontal 4.5mm Tail - 5mm Board Mount Jackcrew
	2 Coax	Single Ended (Female to Cut End) M80-FC305F1-02-0150L Double Ended (Female to Female) M80-FC305F1-02-0150F1	M80-MH313M5-02	M80-MH314M5-02
F CONTACTS	4 Coax	Single Ended (Female to Cut End) M80-FC305F1-04-0150L Double Ended (Female to Female) M80-FC305F1-04-0150F1	M80-MH313M5-04	ARARA B M 80-MH314M5-04
TOTAL NO. 0	6 Coax	Single Ended (Female to Cut End) M80-FC305F1-06-1050L Double Ended (Female to Female) M80-FC305F1-06-0150F1	А О О О О О О О О О О О О О О О О О О О	С. С
	8 Coax	Single Ended (Female to Cut End) M80-FC305F1-08-0150L Double Ended (Female to Female) M80-FC305F1-08-0150F1	Саааааааа ИГИТИТИТИТИТИТИТИ M80-MH313M5-08	Сассаасаса ПППППППППППП М80-МН314М5-08

www.harwin.com

Jack (Female) Crimp Kit

- A selection of stocked jack cable connectors in standard layouts.
- 6GHz, 50Ω Coax contacts, suitable for RG178 cable.
- Product supplied as a complete kit; housing with jackscrews assembled, and the applicable number of coax contacts supplied loose, not assembled.
- Polarized housings.
- Hexagonal slotted jackscrew style.



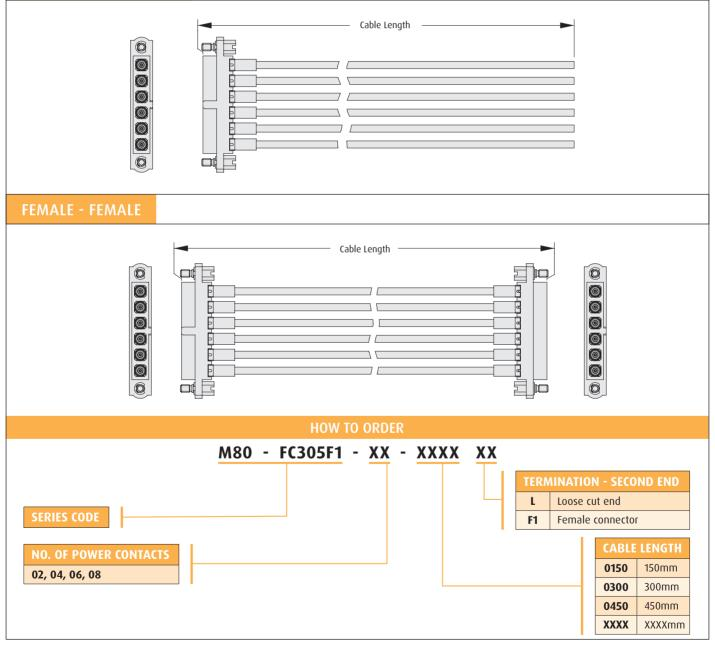
IARWiN

Jack (Female) Cable Assemblies

- A selection of stocked ganged multiport coaxial cable assemblies in standard layouts (custom also available).
- GGHz, 50Ω Coax contacts, assembled with RG178 cable.
- Hexagonal slotted jackscrew style.
- Cable assemblies are constructed with Contact A to Contact A Contact B to Contact B, etc.

FEMALE SINGLE ENDED

DATAMATE COAX



000000

All dimensions in mm.

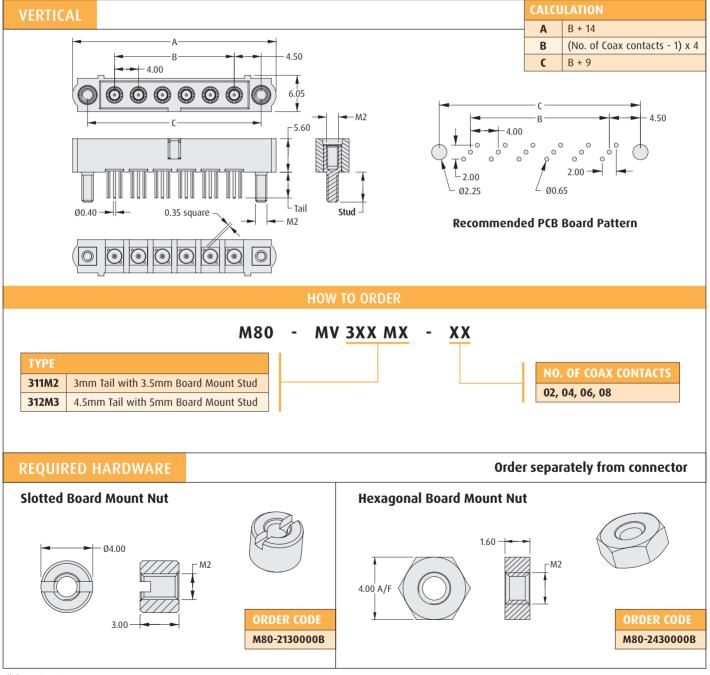
DATAMATE COAX

Datamate Coax Connectors

Plug (Male) Vertical Throughboard

- Stocked coax connectors in vertical orientation, with board-mount jackscrews for added security.
- 6GHz, 50Ω Coax contacts
- Choice to suit two PCB thicknesses.
- Order board mount nuts separately.
- Screwdriver **Z80-298** available for assembling slotted jackscrew nuts.






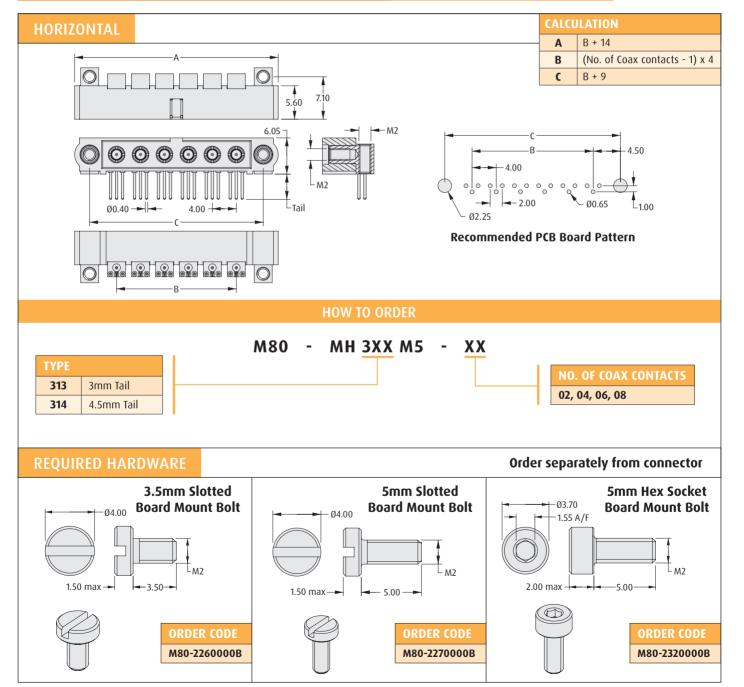
All dimensions in mm.

www.harwin.com

Plug (Male) Horizontal Throughboard

- Stocked coax connectors in horizontal orientation, with board-mount jackscrews for added security.
- 6GHz, 50Ω Coax contacts.
- Choice to suit two PCB thicknesses.
- Order board mount bolts separately.





94





www.harwin.com

Housings only for cable connections, suitable for use with all power, high power and coax contacts. Contacts to be ordered separately.

		MIXED TECHNOLOGY HOUSINGS - FEMALE, HEX SLOTTED JACKSCREWS				
		2 Power/Coax 3 Power/Coax 4 Power/Coax 6 Power/Coax				
2 Sig	nal			M80-263F104-02-00	M80-263F106-02-00	
4 Sig	nal			M80-263F104-04-00		
6 Sig	nal	M80-263F102-06-00				
8 Sig	nal	M80-263F102-08-00	M80-263F103-08-00			
12 Sig	Inal			M80-263F104-12-00		

	POWER/COAX ONLY HOUSINGS - STANDARD GENDER JACKSCREWS				
	Female Hex Slotted floating	Female Hex Socket floating	Female Guide Pin panel mount	Male Internal jackscrew	
2 Contact	M80-263F102-00-00	M80-263F202-00-00	M80-263F302-00-00	M80-273M102-00-00	
3 Contact	M80-263F103-00-00	M80-263F203-00-00	M80-263F303-00-00	M80-273M103-00-00	
4 Contact	M80-263F104-00-00	M80-263F204-00-00	M80-263F304-00-00	M80-273M104-00-00	
6 Contact	M80-263F106-00-00	M80-263F206-00-00	M80-263F306-00-00	M80-273M106-00-00	
8 Contact	M80-263F108-00-00	M80-263F208-00-00	M80-263F308-00-00	M80-273M108-00-00	
10 Contact	M80-263F110-00-00				

	POWER/COAX ONLY HOUSINGS				
	REVERSE FIX JACKSCREWS		101LOK		
	FemaleMale5mm panel mountSlotted floating		Female Male		
2 Contact	M80-263F902-00-00	M80-273MA02-00-00	M80-263FC02-00-00	M80-273MC02-00-00	
3 Contact	M80-263F903-00-00	M80-273MA03-00-00	M80-263FC03-00-00	M80-273MC03-00-00	
4 Contact	M80-263F904-00-00	M80-273MA04-00-00	M80-263FC04-00-00	M80-273MC04-00-00	
6 Contact	M80-263F906-00-00	M80-273MA06-00-00	M80-263FC06-00-00	M80-273MC06-00-00	
8 Contact	M80-263F908-00-00	M80-273MA08-00-00	M80-263FC08-00-00	M80-273MC08-00-00	



Female Mixed Technology Cable Housings

- Female cable housings fitted with floating jackscrews (standard gender), hexagonal slotted heads.
- Compatible with all signal, power and coax female cable contacts.
- Housings only compatible contacts must be purchased separately.
- Mates with any male mixed-technology connectors with the same signal + power/coax layout.
- For other combinations shown on the Technical Drawing, please consult our Experts at www.harwin.com/contact.

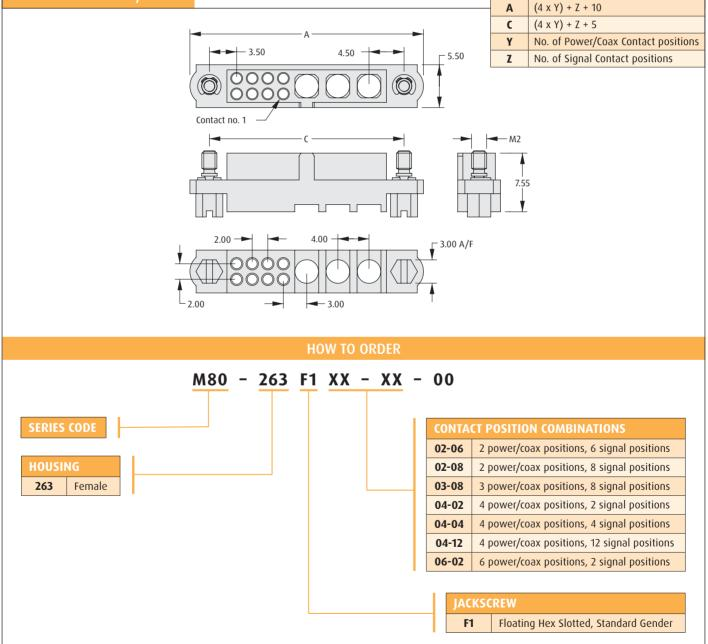


IARWIN

CALCULATION

SIGNAL + POWER/COAX

DATAMATE MIX-TEK

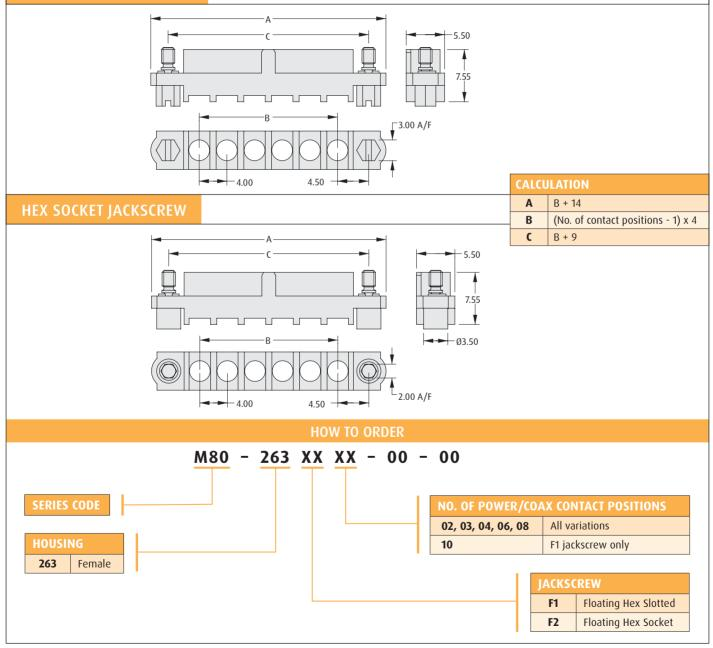




Female Power/Coax Cable Housings

- Female cable housings fitted with floating jackscrews (standard gender).
- Choice of hexagonal slotted or hex socket for the jackscrew head.
- Compatible with all power and coax female cable contacts.
- Housings only compatible contacts must be purchased separately.
- Mates with any male connectors with the same power/coax layout.
- For other combinations shown on the Technical Drawing, please consult our Experts at www.harwin.com/contact.

HEX SLOTTED JACKSCREW



All dimensions in mm.

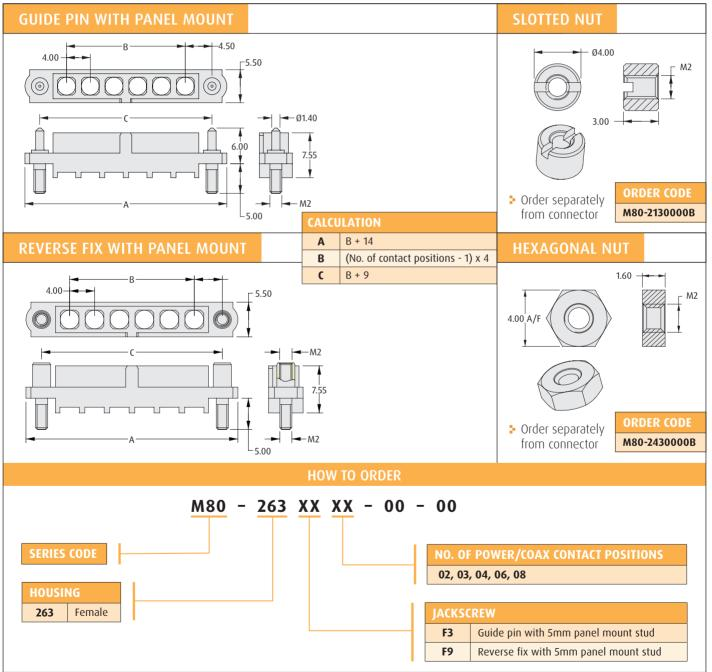


Female Power/Coax Cable Housings - Guide Pin, Reverse Fix

5

ARWir

- Female cable housings fitted with panel mount jackscrews.
- Guide Pins are compatible with male standard gender jackscrews.
- Reverse fix panel mount is only compatible with male connectors fitted with reverse fix.
- Compatible with all power and coax female cable contacts
- Housings only compatible contacts must be purchased separately.
- For other combinations shown on the Technical Drawing, please consult our Experts at www.harwin.com/contact.





DATAMATE MIX-TEK

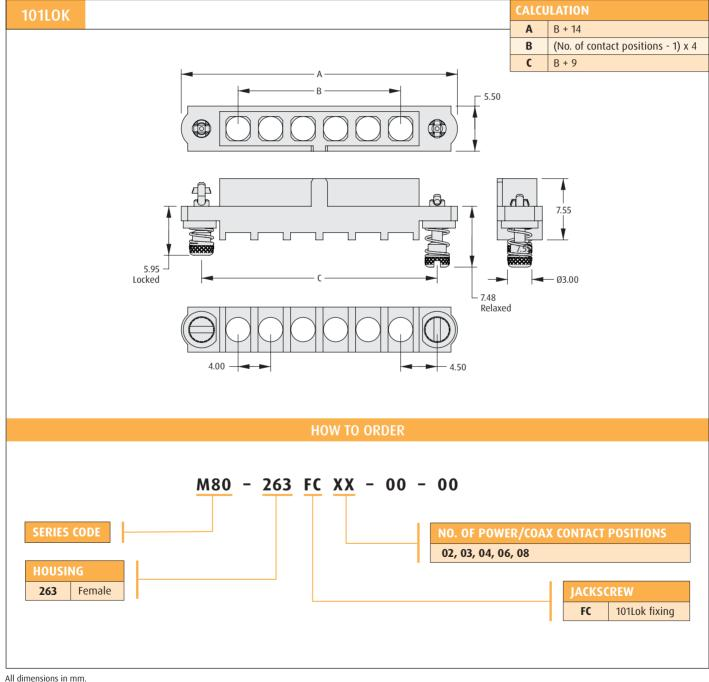
Datamate Mix-Tek Housings

Female Power/Coax Cable Housings - 101Lok

- Female cable housings fitted with secure, fast and simple bayonet fixings, no special tooling required.
- Mates with male connectors fitted with 101Lok receptacles.
- Housings only compatible contacts must be purchased separately.
- Compatible with all power and coax female cable contacts.
- For other combinations shown on the Technical Drawing, pleas consult our Experts at www.harwin.com/contact.



1ARWir



All differisions in min.

Male Power/Coax Cable Housings

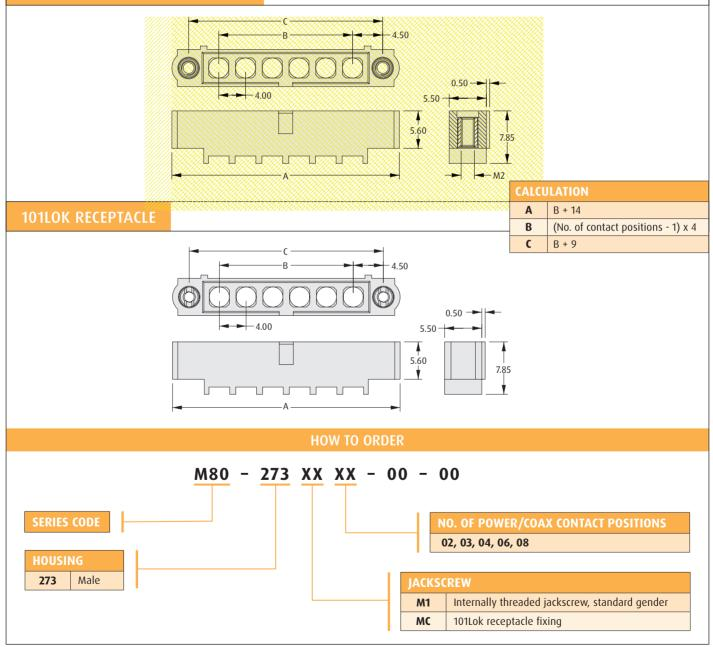
- Male cable housings fitted with either internally threaded jackscrews (standard gender) or 101Lok receptacles.
- Internal threaded jackscrews compatible with standard gender floating jackscrews or guide pins.
- 101Lok receptacle fixings compatible with 101Lok bayonet female fixings
- Housings only compatible power and coax male contacts must be purchased separately.
- For other combinations shown on the Technical Drawing, pleas consult our Experts at www.harwin.com/contact.



IARWin

INTERNAL THREADED JACKSCREW

DATAMATE MIX-TEK





Male Power/Coax Cable Housings - Reverse Fix

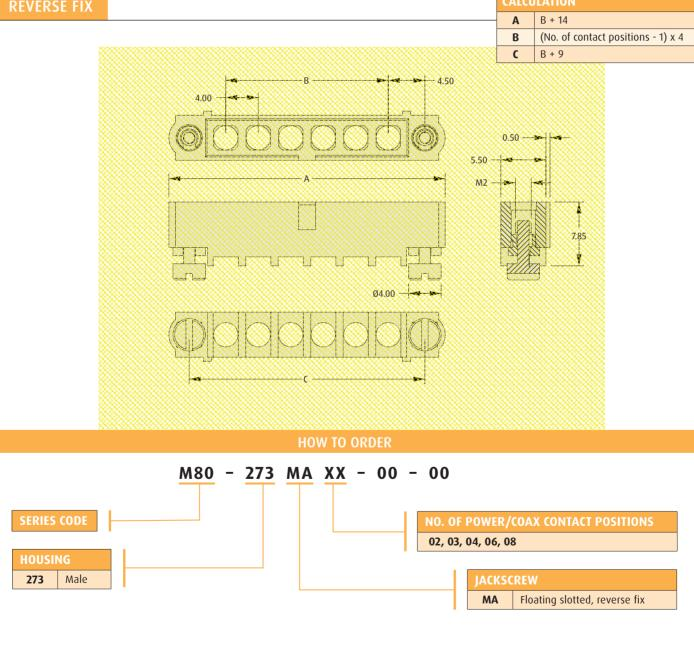
- Male cable housings fitted with floating slotted jackscrews,

- For other combinations shown on the Technical Drawing, please consult our Experts at www.harwin.com/contact.



IARWir

DATAMATE MIX-TE



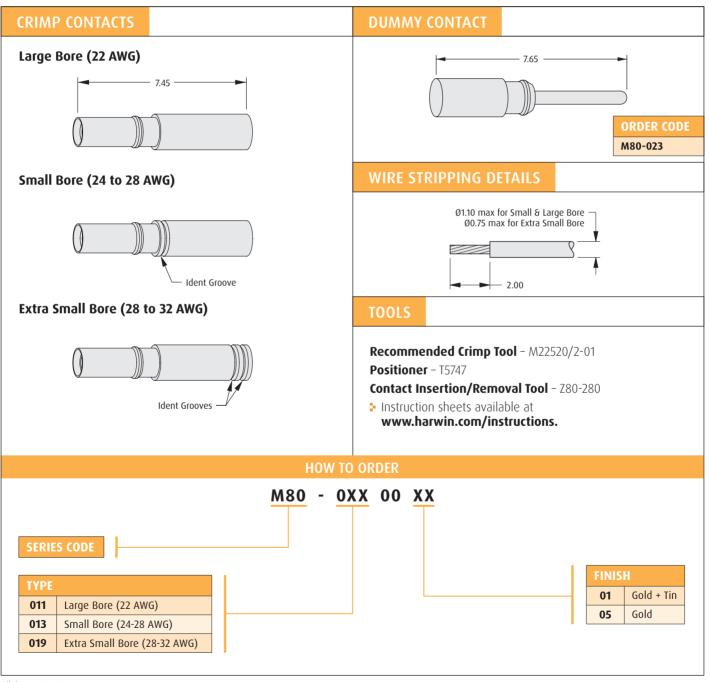
Datamate Mix-Tek Cable Contacts

Female Signal Contacts

Compatible with the signal + power/coax housings.
 See following pages for power and coax contacts.



HARWIN



Datamate Mix-Tek Cable Contacts

Compatible contacts for use with all Mix-Tek cable housings.

Female standard power contacts mate with male standard power, female high power with male high power. Standard power contacts do not mate with high power.

STANDARD POWER					
Female	Male	Wire Size	Current Rating	Connection	Wire Strip Length
M80-325	M80-335	12 AWG	Up to 20A	Solder	5.00mm min
M80-326	M80-336	14 AWG	Up to 15A	Solder	5.00mm min
M80-327	M80-337	16 AWG	Up to 10A	Solder	5.00mm min
M80-328	M80-338	18 AWG	Up to 8A	Crimp	4.75-5.25mm
M80-329	M80-339	20 AWG	Up to 5A	Crimp	4.75-5.25mm
M80-32A		12 AWG	Up to 20A	Solder	5.00mm min
M80-32B		14 AWG	Up to 15A	Solder	5.00mm min
M80-32C		16 AWG	Up to 10A	Solder	5.00mm min
HIGH POWER					
M80-PF5	M80-PM5	10 AWG	Up to 40A	Solder	5.00mm min
TOOLS					
 Recommended Crimp Tool – Z80-294 Positioner – Z80-295 Contact Removal Tool – Z80-290 Crimp Tool and Positioner required only for the Crimp contacts. No special tool is required for connecting wire to the solder contacts, other than standard soldering equipment. Instruction sheets available at www.harwin.com/instructions. 					

Datamate Mix-Tek Cable Contacts

Compatible contacts for use with all Mix-Tek cable housings.

DATAMATE MIX-TEK

Straight coax contacts can mate with right-angle coax contacts.

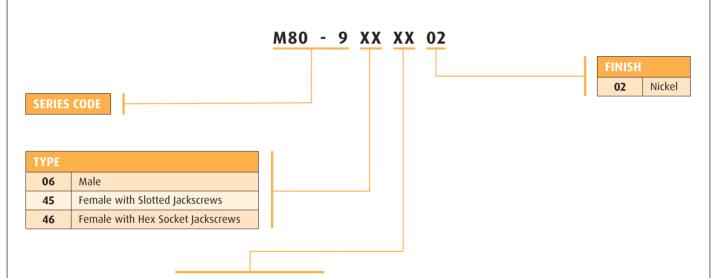
COAX					
Female	Male	Coax Size	Coax Type	Connection	Wire Strip Length
M80-305	M80-315	Ø2.00mm	RG178	Crimp	See Figure 1
M80-307	M80-317	Ø2.70mm	RG174 RG179 RG316	Crimp	See Figure 1
M80-308	M80-318	Ø2.00mm	RG178	Crimp	See Figure 2
M80-309	M80-319	Ø2.70mm	RG174 RG179 RG316	Crimp	See Figure 2
Recommended Inner Contact Crimp Tool - Z80-292 > Instruction sheets available at www.harwin.com/instructions. Positioner for Inner Contact - Z80-291 > Instruction sheets available at www.harwin.com/instructions. Recommended Outer Sleeve Crimp Tool - Z80-293 Contact Removal Tool - Z80-290					
WIRE STRIPPING DETAILS					
	Figure 1			Figure 2	

Datamate Mix-Tek Connectors

Metal Backshell Accessories

- Metal Backshells that can be used with any female cable connector (up to 12AWG), or male connectors with board mount jackscrews.
- Female backshells come with jackscrews any existing jackscrews can be removed by removing the e-clip.
- Suitable for new designs, or in-production addition to enhance existing designs.

PART NUMBERING SYSTEM



EQUIVALENT NO. OF SIGNAL CONTACTS	NO. OF POWER ONLY OR COAX ONLY CONTACTS	NO. OF CONTACTS IN POWER/SIGNAL COMBINATION
08	2 contacts	-
10	-	2 Power, 2 Signal
12	3 contacts	2 Power, 4 Signal
14	-	2 Power, 6 Signal
16	4 contacts	2 Power, 8 Signal
18	-	4 Power, 2 Signal
20	5 contacts	2 Power, 12 Signal or 4 Power, 4 Signal
22	-	4 Power, 6 Signal
24	6 contacts	4 Power, 8 Signal
28	7 contacts	4 Power, 12 Signal
32	8 contacts	-
36	9 contacts	-
40	10 contacts	-
44	11 contacts	-
48	12 contacts	-

All dimensions in mm.

105

No. of Contraction

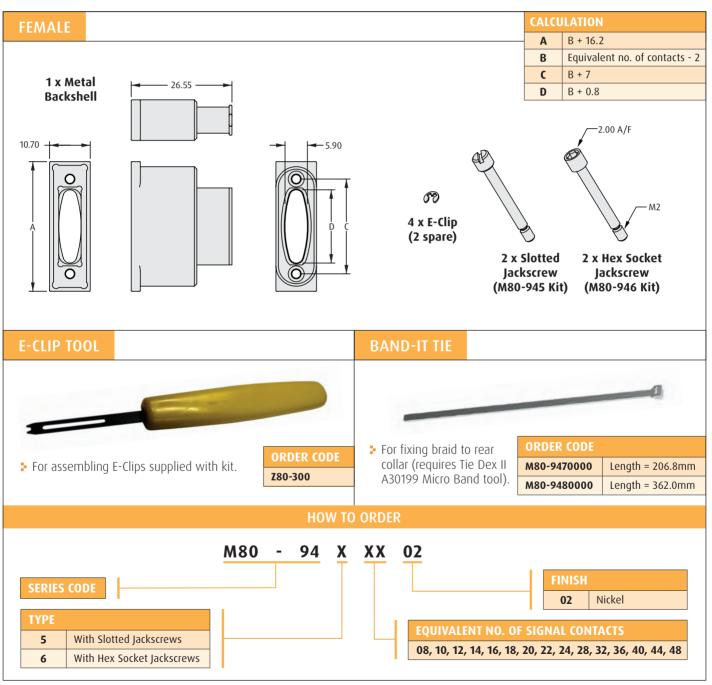


Datamate Mix-Tek Connectors

Female Metal Backshell

DATAMATE MIX-TEK

- Supplied as an accessory kit, including metal backshell, e-clips and the applicable jackscrews.
- To be used with the appropriate size of Female Cable connecto kit without jackscrews (existing jackscrews can be removed).
- Gives 360 degree shielding when used with conductive braid and mated to a compatible male connector with metal backshel
- Instruction sheets available at www.harwin.com/instructions.



All dimensions in mm.

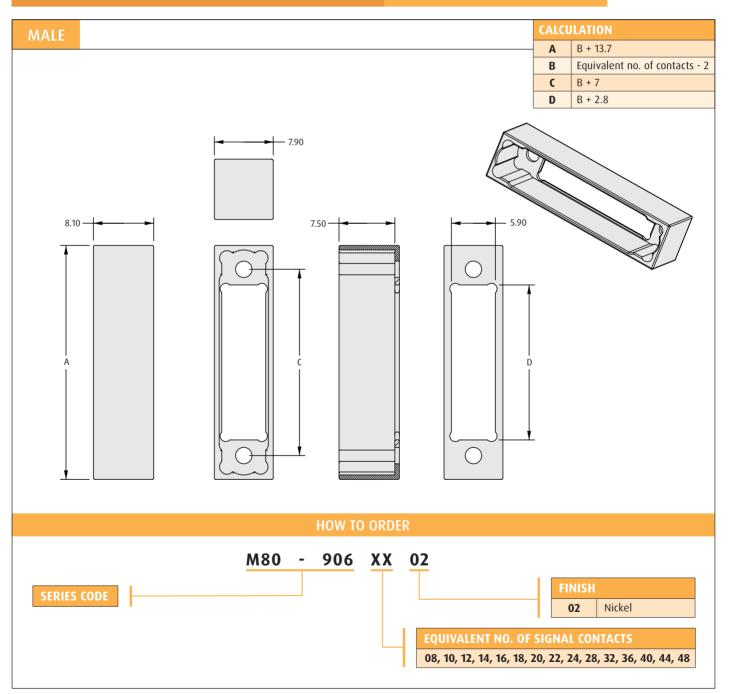


IARWiN

Datamate Mix-Tek Connectors

Male Metal Backshell

- Supplied as an accessory, to be used with existing male connectors.
- Can be fitted to either male vertical PCB connectors with board mount, or male cable connectors with panel mount jackscrews.
- Gives 360 degree shielding when mounted to a conductive panel and mated to a compatible female connector with metal backshell.



All dimensions in mm.

RARES

Datamate J-Tek Specification

Glass-filled thermoplastic UL94V-0 Housings: Female contacts Standard J-Tek: inner contact Beryllium Copper T-Contact: Male contacts: Copper alloy Finish: See individual pages

Current - Standard J-Tek Individual contacts in isolation:	
All contacts simultaneously:	2.6A max (at 85°C) 3.0A max (at 25°C) 2.2A max (at 85°C)
Flex Circuit Assembly:	1.0A max per track (at 25°C)
Current - T-Contact	
Individual contacts in isolation:	8.5A max (at 25°C) 6.5A max (at 85°C)
All contacts simultaneously:	3.5A max (at 25°C) 2.6A max (at 85°C)
Working voltage At sea level 1013 mbar:	800V DC or AC peak
Voltage proof At sea level 1013 mbar:	1,200V DC or AC peak
Contact resistance Initial: After conditioning:	20mΩ max 25mΩ max
Insulation resistance Initial:	1,000MΩ min

 $100M\Omega$ min

Initial: After conditioning: Brass shell, with Beryllium Copper

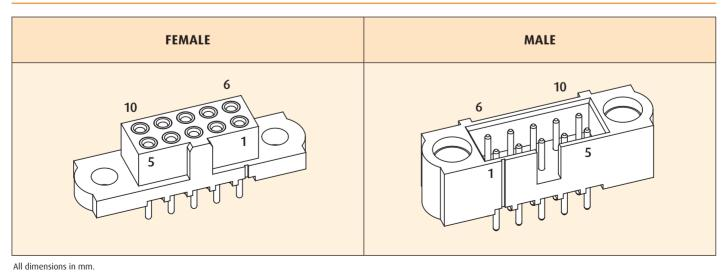
Durability

Standard J-Tek: T-Contact:	500 operations 1,000 operations
Insertion force (max) Standard J-Tek: T-Contact:	2.8N 4.0N
Withdrawal force (min) Standard J-Tek: T-Contact:	0.2N 0.5N
Signal crimp accommodation:	22 AWG to 32 AWG BS 3G 210 Type A, MIL-W-16878

Environmental classification:	55/125/56 days at 95% RH
Operational temperature:	-55°C to +125°C
*Vibration sensitivity Standard J-Tek:	10Hz to 2000Hz, 0.75mm, 98m/s² (10G), duration 6 hours
T-Contact:	10Hz to 2000Hz, 0.75mm, 390m/s² (40G), duration 6 hours
*Bump severity:	390m/s² (40G), 4000 ±10 bumps
*Shock severity:	981m/s² (100G) for 6ms
*Acceleration severity:	490m/s² (50G)

* Tested with connectors with Jackscrews.

Pin Numbering



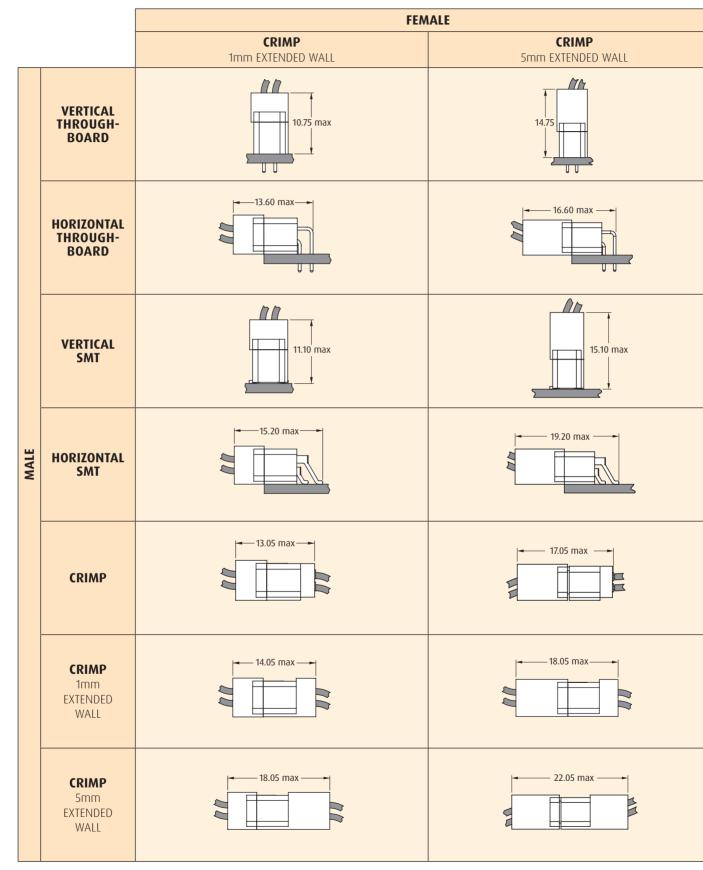


Datamate J-Tek Mating Profiles

		FEMALE					
		VERTICAL THROUGHBOARD	VERTICAL SMT	CRIMP			
MALE	VERTICAL THROUGH- BOARD		7.80	9.75 max			
	HORIZONTAL THROUGH- BOARD			12.60 max-			
	VERTICAL SMT	↑ ↑ 7.55	8.05	10.10 max			
	HORIZONTAL SMT			- 14.20 max			
	CRIMP	9.85 max	10.35 max	- 12.05 max -			
	CRIMP 1mm EXTENDED WALL	10.85 max	11.35 max	13.05 max			
	CRIMP 5mm EXTENDED WALL	14.85 max	15.35 max	17.05 max —			



Datamate J-Tek Mating Profiles



All dimensions in mm.


DATAMATE J-TEK

HARWiN

Datamate J-Tek Connectors

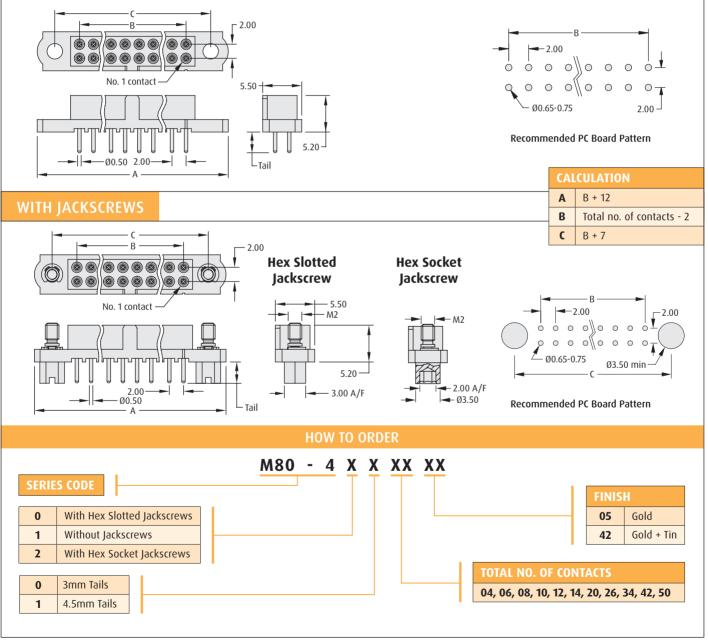
Female Vertical Throughboard

- Fully shrouded contacts.
- Polarized housings.
- Mates with all Datamate J-Tek male connectors with compatible jackscrews.



IARWiN

WITHOUT JACKSCREWS



All dimensions in mm.

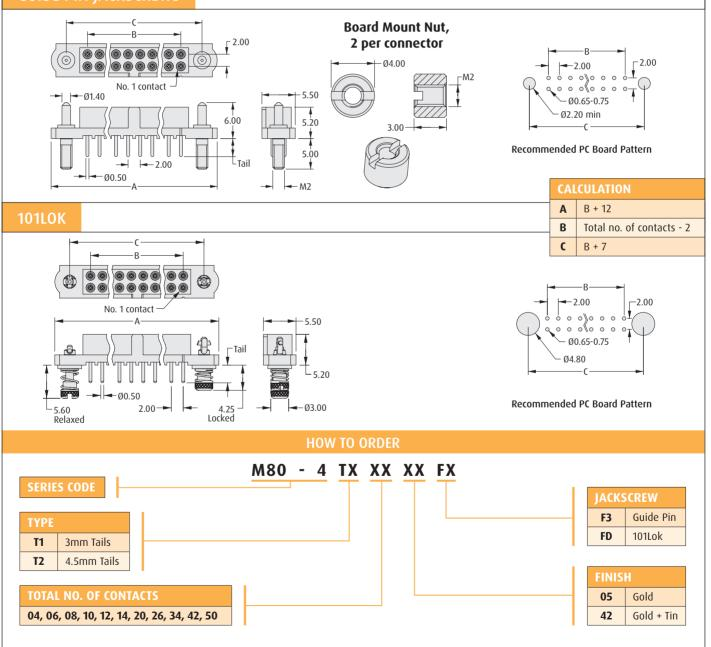
Female Vertical Throughboard, Guide Pin, 101Lok

- Guide pin style includes board mount fixing, and mates with Datamate J-Tek male connectors with compatible jackscrews.
- 101Lok fixing gives secure, fast and simple mating; no special tooling required. Just a simple 101-degree turn is required to fix the connectors together.
- 101Lok style mates with Datamate J-Tek male connectors with compatible 101Lok fixings.



IARWiN

GUIDE PIN JACKSCREWS

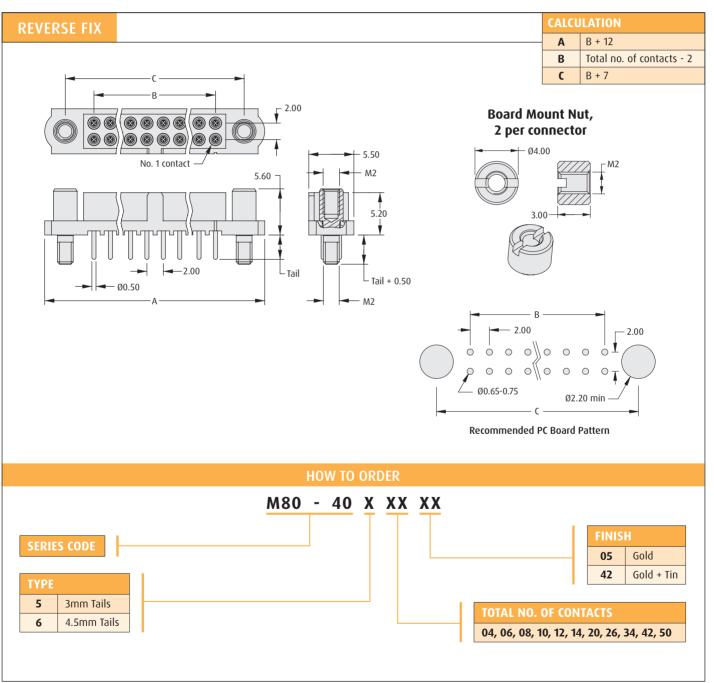


Female Vertical Throughboard Reverse Fix

- Fully shrouded contacts.
- Polarized housings.
- Includes board mount fixing
- Mates with male Datamate J-Tek connectors with compatible Reverse Fix jackscrews.




IARWIN



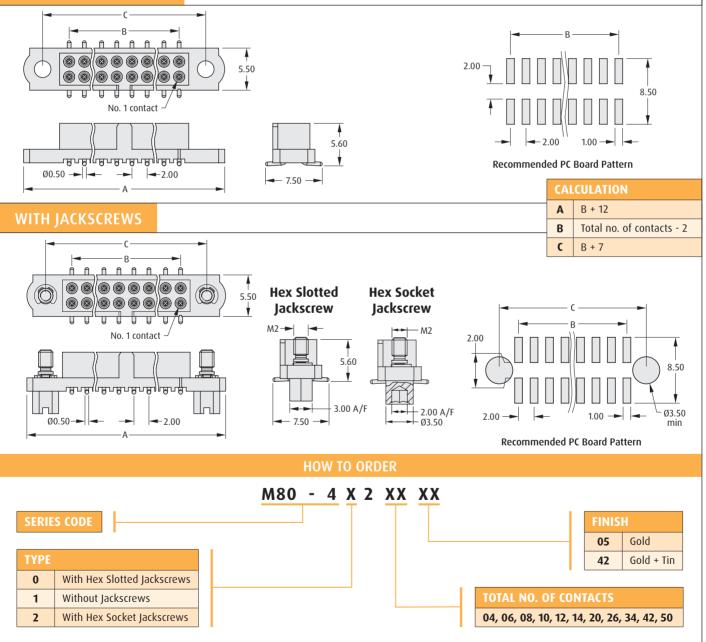
Female Vertical Surface Mount

- Mates with all Datamate J-Tek male connectors with compatible jackscrews.
- Gull wing SMT tails simplify inspection process.



IARWIN

WITHOUT JACKSCREWS



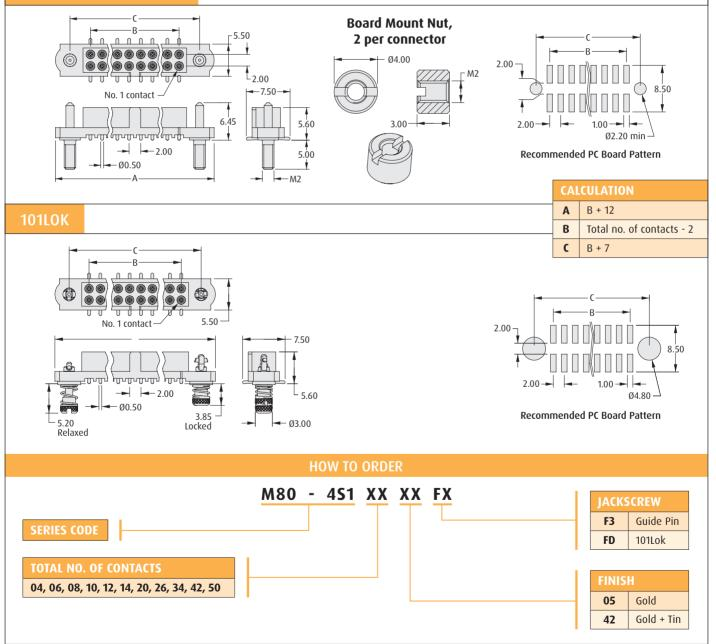
Datamate J-Tek Connectors

Female Vertical Surface Mount Guide Pin, 101Lok

- Guide pin style includes board mount fixing, and mates with Datamate J-Tek male connectors with compatible jackscrews.
- 101Lok fixing gives secure, fast and simple mating; no special tooling required. Just a simple 101-degree turn is required to fix the connectors together.
- 101Lok style mates with Datamate J-Tek male connectors with compatible 101Lok fixings.

TLok

GUIDE PIN JACKSCREWS





Female Vertical Surface Mount Reverse Fix

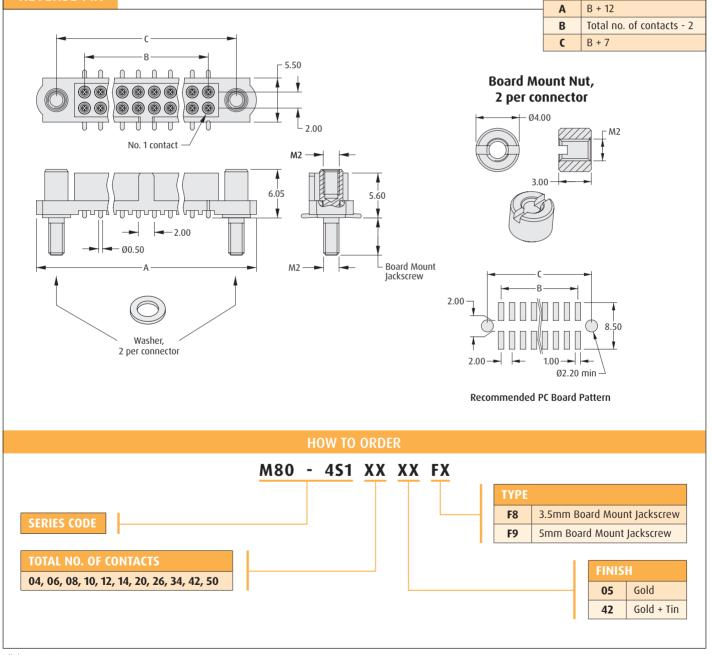
- Fully shrouded contacts.
- Polarized housings.
- Includes Board Mount fixing.
- Mates with male Datamate J-Tek connectors with compatible Reverse Fix jackscrews.
- Washers are supplied loose, and are to be fitted between the PCB and the housing, around the board mount studs.

REVERSE FIX

DATAMATE J-TEK



IARWIN



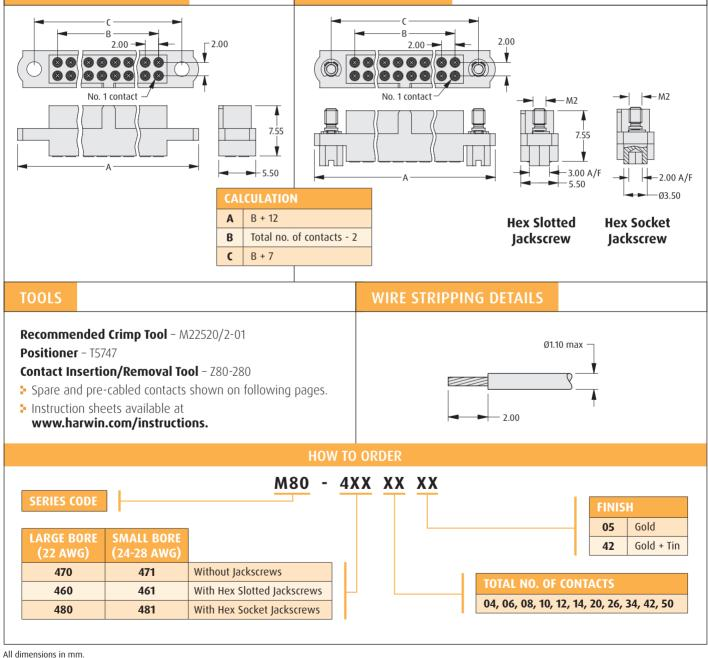
Datamate J-Tek Connectors

Female Crimp Kit

- Part numbers are for a complete kit of a housing and the applicable number of contacts.
- Jackscrews are assembled where specified.
- Crimp contacts are rear insertable.
- Version also available for 28 32 AWG cable see the following page.
- Spare contacts are available.

WITHOUT JACKSCREWS

WITH JACKSCREWS







Female Crimp Kit - Extra Small Bore

- Part numbers are for a complete kit of a housing and the applicable number of contacts.
- Jackscrews are assembled where specified
- Crimp contacts are rear insertable.
- Versions also available for 22 28 AWG cable see the previous page.
- Spare contacts are available.



WITHOUT JACKSCREWS WITH JACKSCREWS r 2.00 2.00 2.00 2.00-¥. @ @ No. 1 contact No 1 contact →M2 -M2 7.55 7.55 ¥. ٠A - 3.00 A/F -5 50 -2.00 A/F - 5 50 CALCULATION Ø3.50 **Hex Slotted Hex Socket** Α B + 12 Jackscrew Jackscrew В Total no. of contacts - 2 С B + 7 TOOLS WIRE STRIPPING DETAILS Recommended Crimp Tool - M22520/2-01 Ø0.75 max Positioner - T5747 Contact Insertion/Removal Tool - Z80-280 Spare and pre-cabled contacts shown on following pages. Instruction sheets available at - 2.00 www.harwin.com/instructions. M80 - 4 E1 XX XX FX **SERIES CODE** 00 Without Jackscrews F1 With Hex Slotted Jackscrews **TYPE** With Hex Socket Jackscrews F2 Extra Small Bore 28-32 AWG E1 **FINISH TOTAL NO. OF CONTACTS** 05 Gold 04, 06, 08, 10, 12, 14, 20, 26, 34, 42, 50 42 Gold + Tin

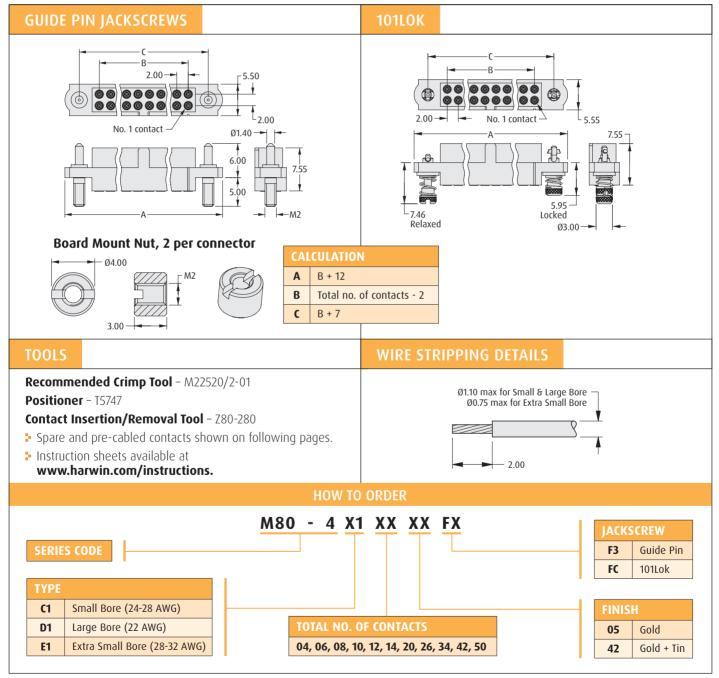
All dimensions in mm.

www.harwin.com

IARWIN

Female Crimp Kit - Guide Pin, 101Lok

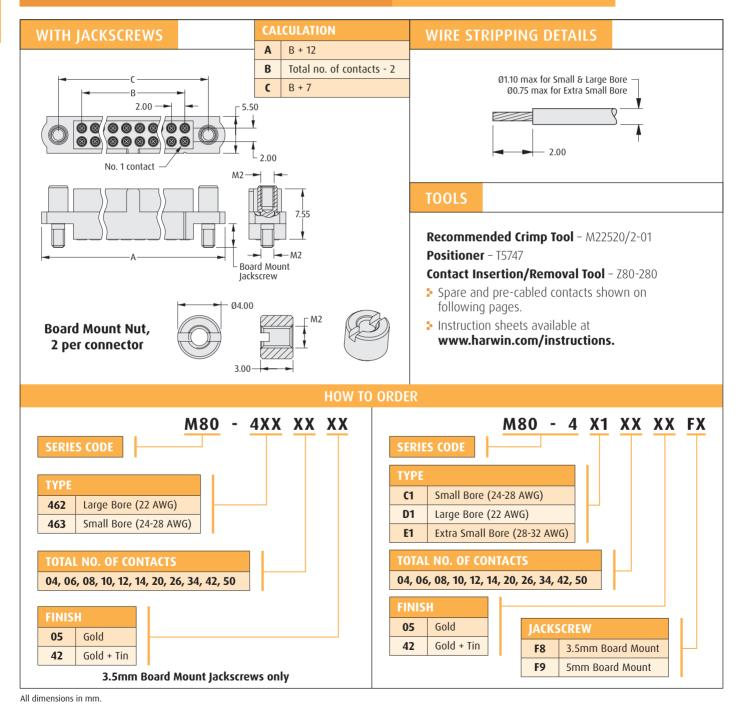
- Guide pin style includes board mount fixing.
- 101Lok fixing gives secure, fast and simple mating; no special tooling required. Just a simple 101-degree turn is required to fix the connectors together.
- Connectors mate with Datamate J-Tek male connectors with applicable jackscrews or 101Lok fixings.
- Part numbers are for a complete kit of a housing and the applicable number of contacts.





Female Crimp Kit - Reverse Fix

- Allows for further flexibility in system design.
- Crimp contacts supplied loose and are inserted from rear.
- Part numbers are for a complete kit of a housing and the applicable number of contacts.
- Jackscrews are assembled.
- Mates with male Datamate J-Tek connectors with compatible Reverse Fix jackscrews.

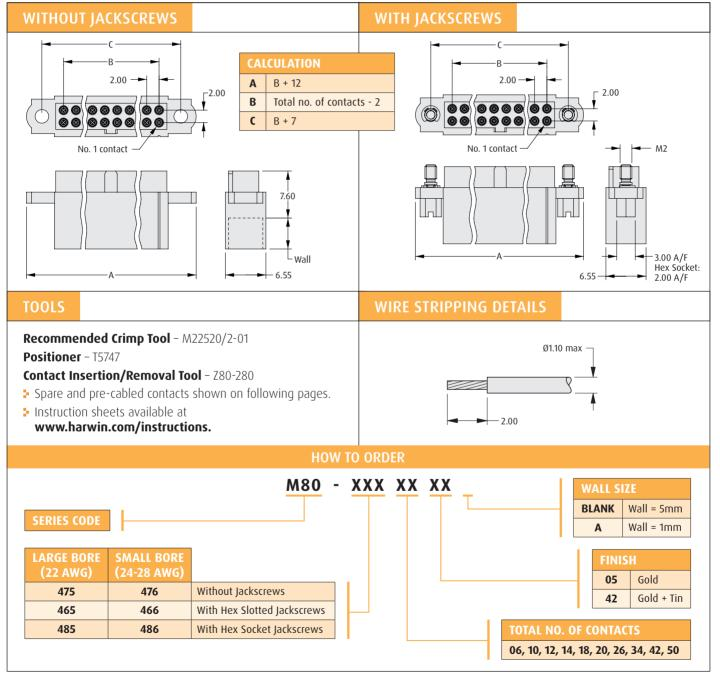




Female Crimp Kit - Extended Wall

- Extended Wall Datamate allows back potting to be performed.
- Polarized housings.
- Crimp contacts are rear insert
- Large bore 22 AWG, small bore 24 28 AWG.
- Part numbers are for a housing and the equivalent number of contacts.





www.harwin.com

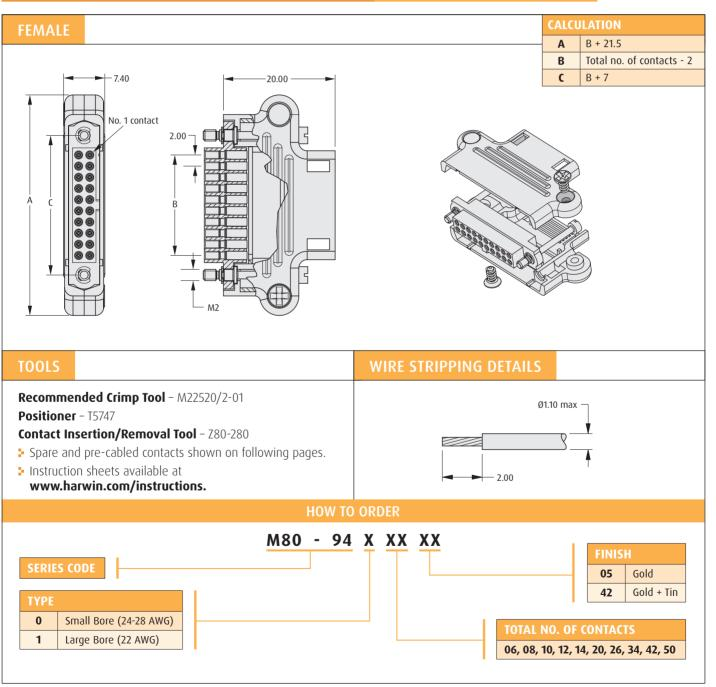
121

Female Crimp Kit with Hood

- Supplied as a complete kit: jackscrews assembled to housing; hood, contacts and assembly screws supplied loose.
- Provides strain relief by preventing cable bending at the rear of the connector, and also has the option of inserting a cable tie to reduce pull strain.



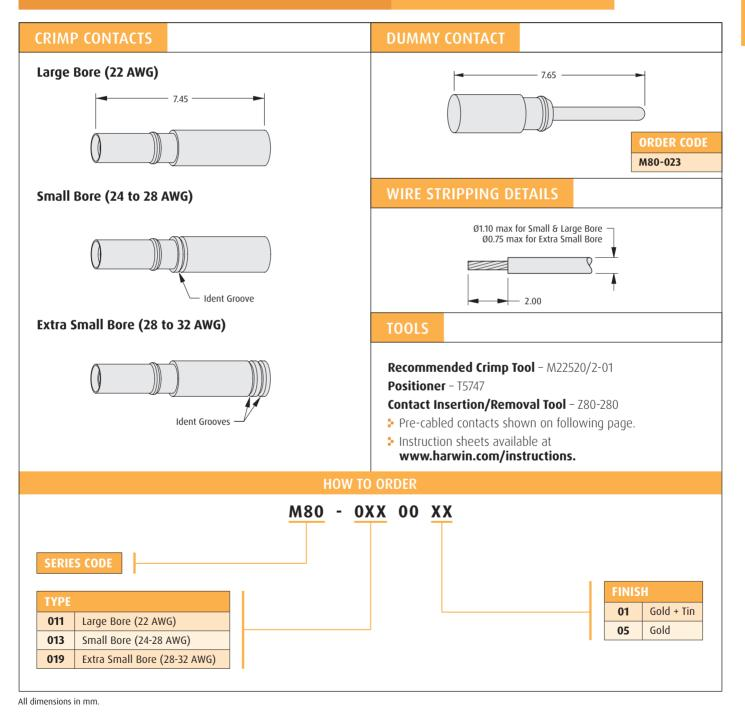
IARWiN



Spare Female Crimp Contacts

 Barrel Crimp Contacts are supplied with the connectors - see previous page. Use the order code for extra spare crimps.





HARWIN

Female Crimp Contacts – Pre-Crimped Wires

- Female crimp contacts pre-assembled with a choice of BS 3G 210 Type A cable at selected lengths.
- PTFE-insulated, multi-strand silver-plated copper conductor equipment wire.
- Ideal for prototype and pre-production applications.



FEMALE SINGLE ENDED	FEMALE -	FEMALE					
Cable Length		Cable L	ength				
TOOLS	·						
 Contact Insertion/Removal Tool - Z80-280 Full crimp connector kits and spare crimp contacts shown on previous pages. Full cable assemblies shown on following page. Instruction sheets available at www.harwin.com/instructions. 							
HOW TO ORDER							
ном	/ TO ORDER						
HOW <u>M80</u> - <u>9XX</u> 0			CABLE COLOR 99 Red				
		FEMALE-FEMALE					
<u>M80</u> - <u>9XX</u> 0	0 99	FEMALE-FEMALE 918	99 Red 22 AWG Cable, 150mm length				
<u>M80</u> - <u>9XX</u> 0	0 99 SINGLE ENDED 910 911	918 919	99Red22 AWG Cable, 150mm length24 AWG Cable, 150mm length				
<u>M80</u> - <u>9XX</u> 0	SINGLE ENDED 910 911 912	918 919 920	99Red22 AWG Cable, 150mm length24 AWG Cable, 150mm length26 AWG Cable, 150mm length				
<u>M80</u> - <u>9XX</u> 0	SINGLE ENDED 910 911 912 913	918 919 920 921	99Red22 AWG Cable, 150mm length24 AWG Cable, 150mm length26 AWG Cable, 150mm length28 AWG Cable, 150mm length				
<u>M80</u> - <u>9XX</u> 0	SINGLE ENDED 910 911 912 913 914	918 919 920 921 922	99Red22 AWG Cable, 150mm length24 AWG Cable, 150mm length26 AWG Cable, 150mm length28 AWG Cable, 150mm length22 AWG Cable, 300mm length				
<u>M80</u> - <u>9XX</u> 0	SINGLE ENDED 910 911 912 913	918 919 920 921	99Red22 AWG Cable, 150mm length24 AWG Cable, 150mm length26 AWG Cable, 150mm length28 AWG Cable, 150mm length				
<u>M80</u> - <u>9XX</u> 0	SINGLE ENDED 910 911 912 913 914 915	918 919 920 921 922 923	99Red22 AWG Cable, 150 mm length24 AWG Cable, 150 mm length26 AWG Cable, 150 mm length28 AWG Cable, 150 mm length22 AWG Cable, 300 mm length24 AWG Cable, 300 mm length				

All dimensions in mm.

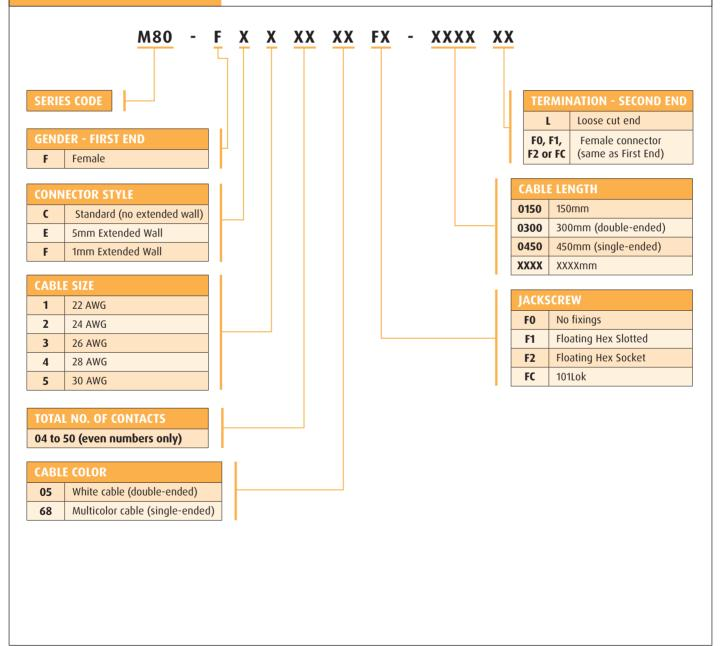
HARWin

Datamate J-Tek Connectors

Female Cable Assemblies

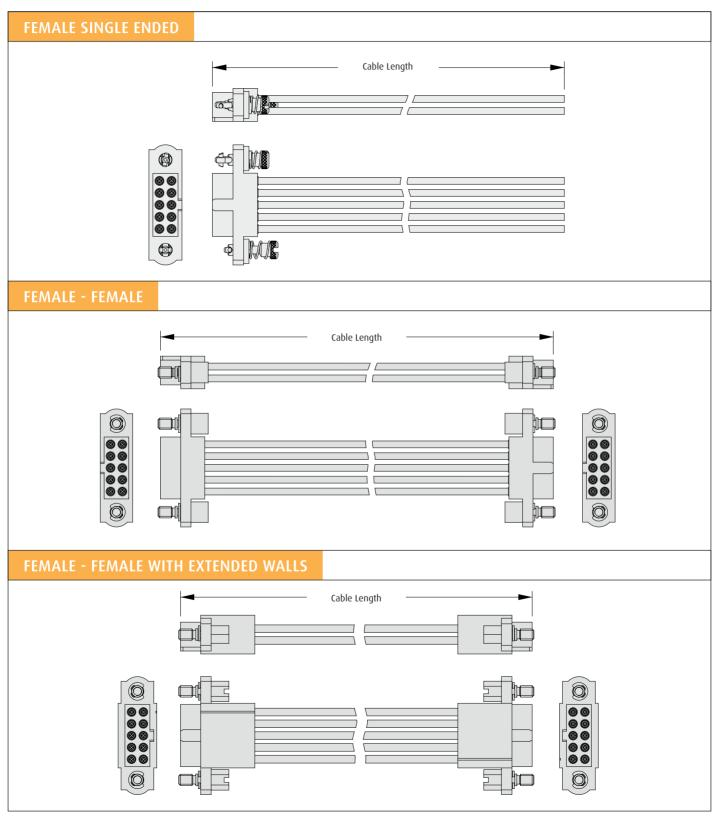
- Constructed with Contact 1 to Contact 1, Contact 2 to Contact 2, etc.

PART NUMBERING SYSTEM





- Examples of available cable assembly options see previous page for part numbering.
- Cable assemblies are constructed with Contact 1 to Contact 1, Contact 2 to Contact 2, etc.



All dimensions in mm.

IARWIN

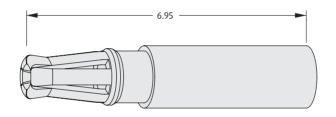
Datamate J-Tek Connectors

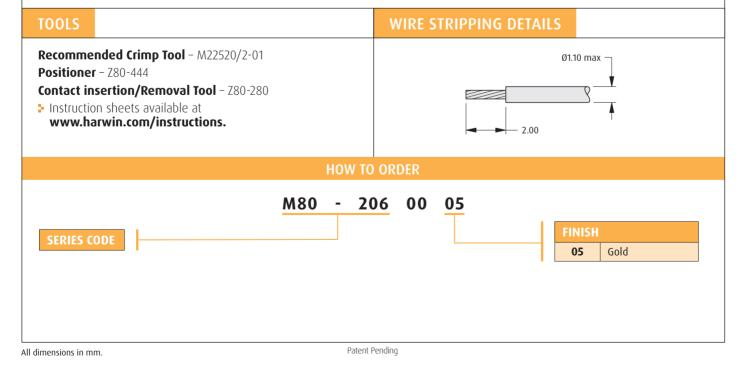
Female Crimp T-Contact

- Advanced single-piece contact design using Beryllium Copper for a 6-finger contact with improved capabilities.
- Current carrying capacity up to 8.5 Amps per contact
- Improved mating durability to 1,000 operations.
- Suitable for use with 22AWG cable, Ø1.1mm maximum insulation diameter.
- Compatible cable housings showing on the following pages order contact and housings separately.

CRIMP CONTACTS

Large Bore (22 AWG)







Female Crimp Housing

- Compatible with all female signal barrel crimp contacts, including T-Contact shown on previous page.
- Use insertion tool to insert crimped contacts into rear of connector housing: order code Z80-280.
- Connectors mate with Datamate J-Tek male connectors with applicable jackscrews.
- Jackscrews are supplied already assembled to housing.

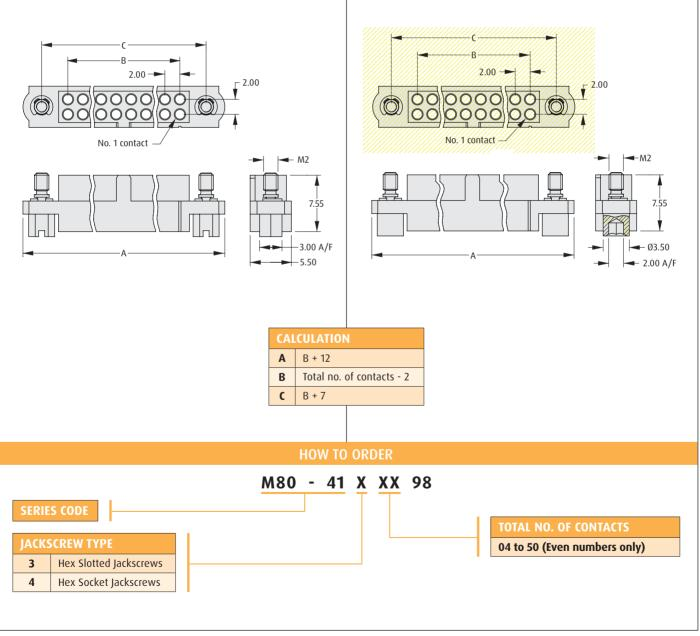


IARWiN

HEX SLOTTED JACKSCREWS

DATAMATE J-TEK

HEX SOCKET JACKSCREWS

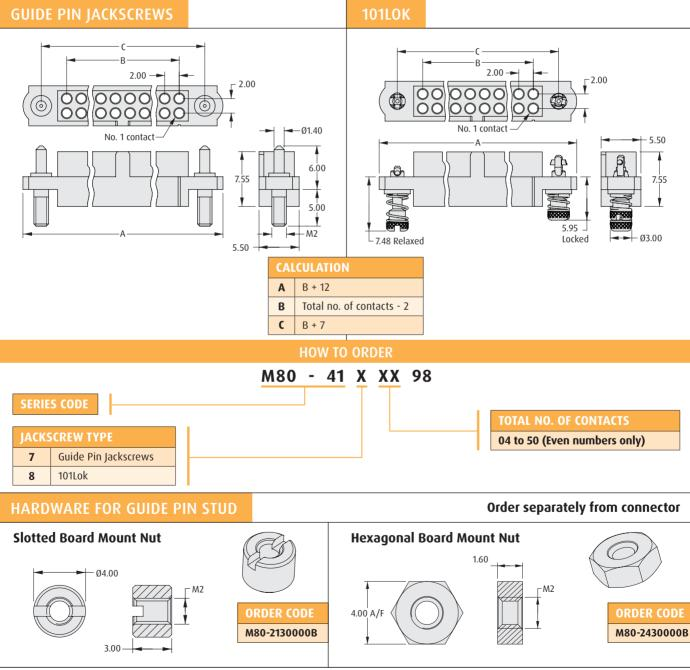




Datamate J-Tek Connectors

Female Crimp Housing - Guide Pin, 101Lok

- Compatible with all female signal barrel crimp contacts,
- Guide pin style includes board mount fixing.
- 101Lok fixing gives secure, fast and simple mating; no special



All dimensions in mm.

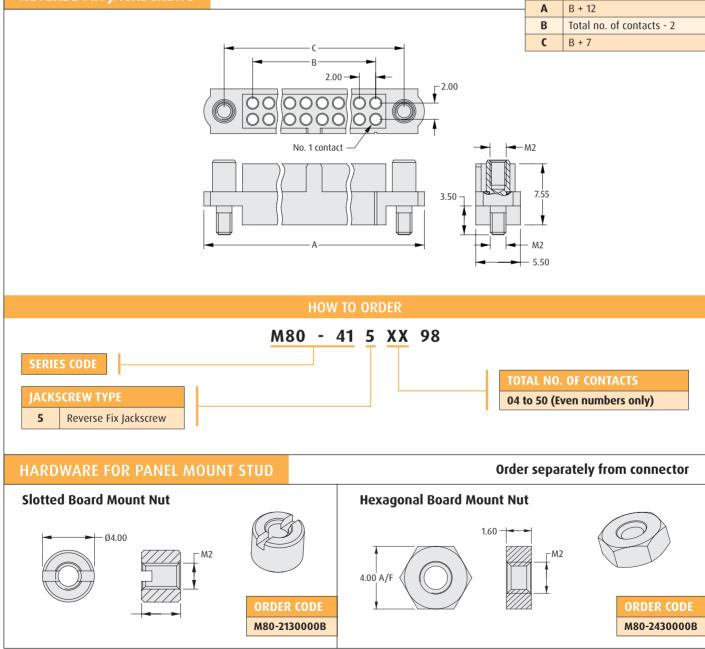


IARWIN

Female Crimp Housing - Reverse Fix

- Compatible with all female signal barrel crimp contacts, including T-Contact shown on previous page.
- Use insertion tool to insert crimped contacts into rear of connector housing: order code Z80-280.
- Jackscrews are supplied already assembled to housin
- Connectors mate with Datamate J-Tek male connectors with compatible Reverse Fix jackscrews.

REVERSE FIX JACKSCREWS



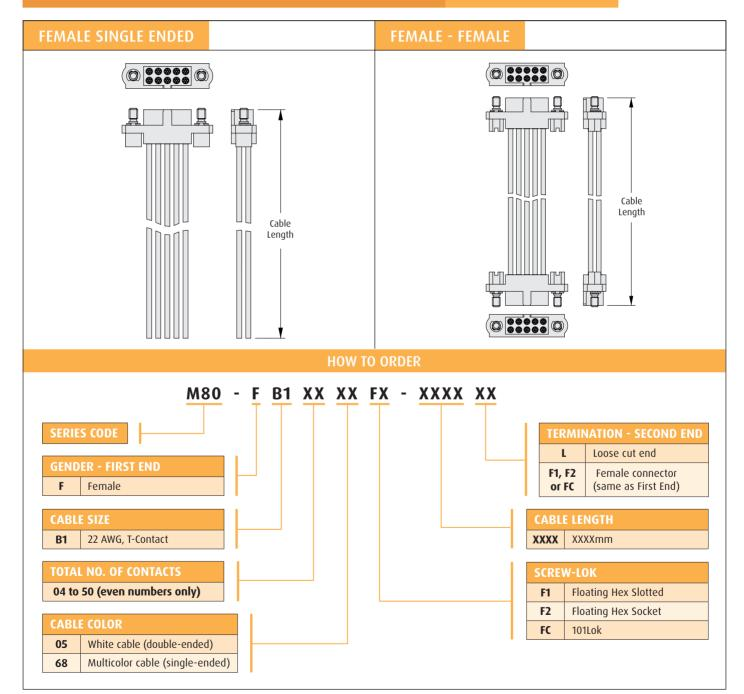
All dimensions in mm.



www.harwin.com

Female Cable Assemblies - T-Contact

- Ready-made cable assemblies, fully tested and inspected.
- 6-finger Beryllium Copper T-Contacts, up to 8.5A per contact.
- Stainless steel jackscrews to mate with applicable male connector.
- Constructed with Contact 1 to Contact 1, Contact A to Contact A, etc.
- For multicolor sequence, check applicable Technical Drawing.

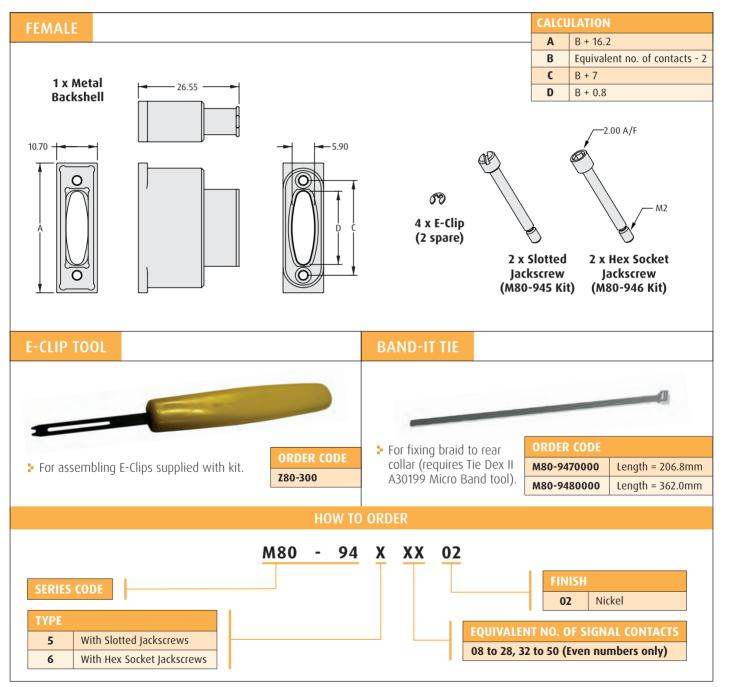




Female Metal Backshell

- Supplied as an accessory kit, including metal backshell, e-clips and the applicable jackscrews.
- To be used with the appropriate size of Female Crimp Kit without jackscrews.
- Gives 360 degree shielding when used with conductive braid and mated to a compatible male connector with metal backshell.
- Instruction sheets available at www.harwin.com/instructions.





All dimensions in mm.

www.harwin.com

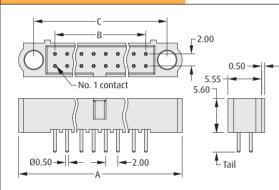
1ARWiN

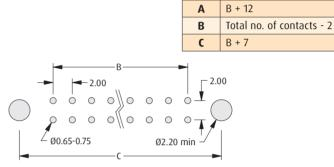
Datamate J-Tek Connectors

Male Vertical Throughboard

- Polarized housings.
- Fully shrouded contacts.
- Jackscrews are assembled where specified
- Choice of throughboard termination length
- Board Mount provides PCB strain relief.
- Mates with female Datamate J-Tek connectors with compatible jackscrews.

WITHOUT JACKSCREWS





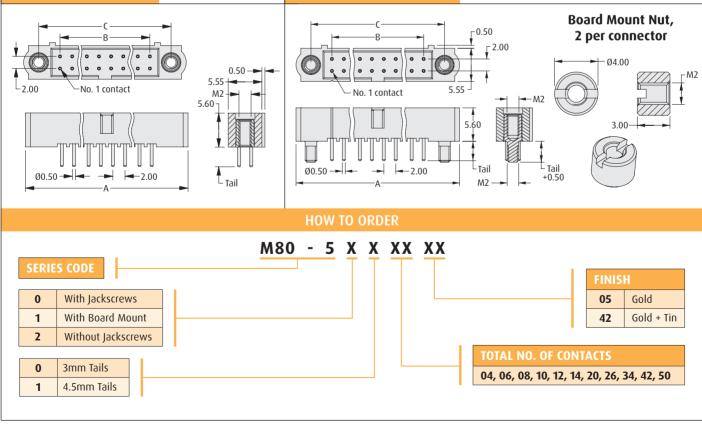
SILLI FLIC

CALCULATION

Recommended PC Board Pattern

WITH JACKSCREWS

WITH BOARD MOUNT



All dimensions in mm.


HARWIN

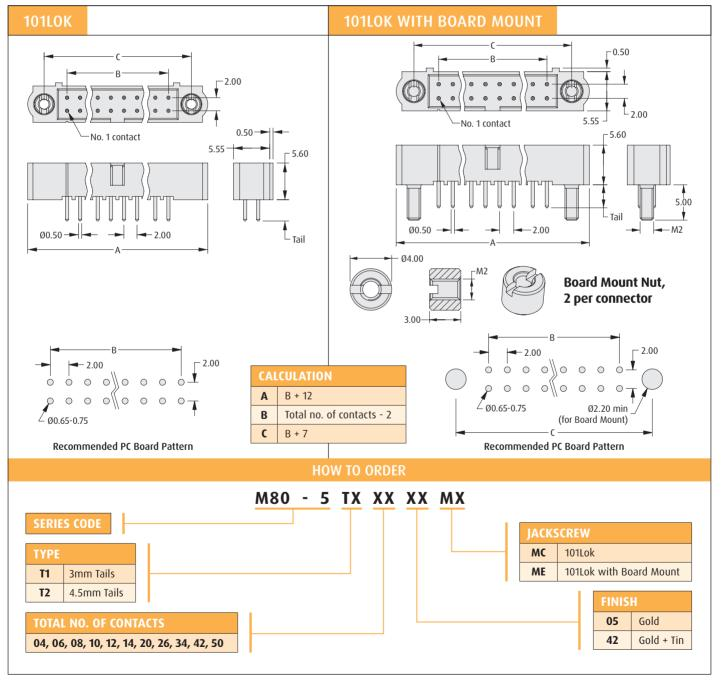
Male Vertical Throughboard 101Lok

- 101Lok fixing gives secure, fast and simple mating; no special tooling required. Just a simple 101-degree turn is required to fix the connectors together.
- Connectors mate with Datamate J-Tek female connectors with applicable 101Lok fixings.
- Board Mount provides PCB strain relief

DATAMATE J-TEK

Choice of throughboard termination length.





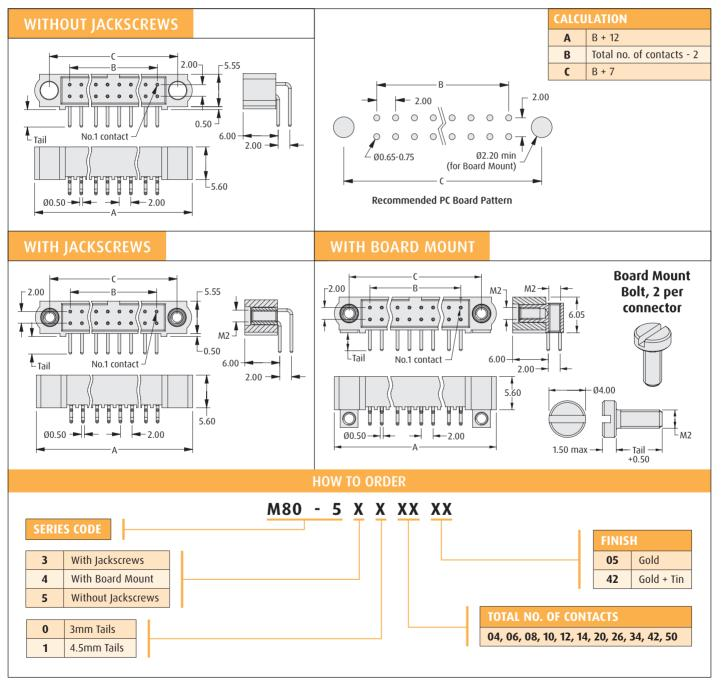
All dimensions in mm.

1ARWin

Datamate J-Tek Connectors

Male Horizontal Throughboard

- Polarized housings.
- Fully shrouded contacts.
- Jackscrews are assembled where specified
- Choice of throughboard termination length
- Board Mount provides PCB strain relief.
- Mates with female Datamate J-Tek connectors with compatible jackscrews.






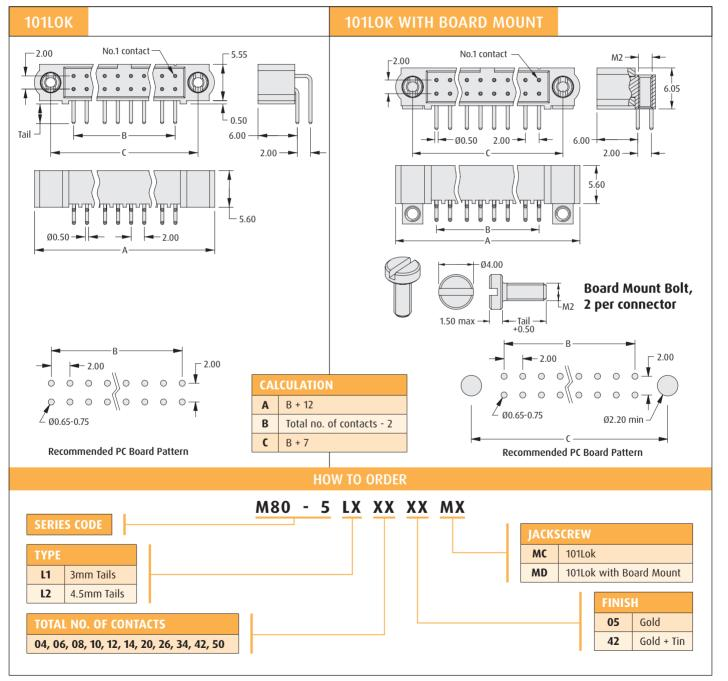
Male Horizontal Throughboard 101Lok

- 101Lok fixing gives secure, fast and simple mating; no special tooling required. Just a simple 101-degree turn is required to fix the connectors together.
- Connectors mate with Datamate J-Tek female connectors with applicable 101Lok fixings.
- Board Mount provides PCB strain relief

DATAMATE J-TEK

• Choice of throughboard termination length.





IARWir

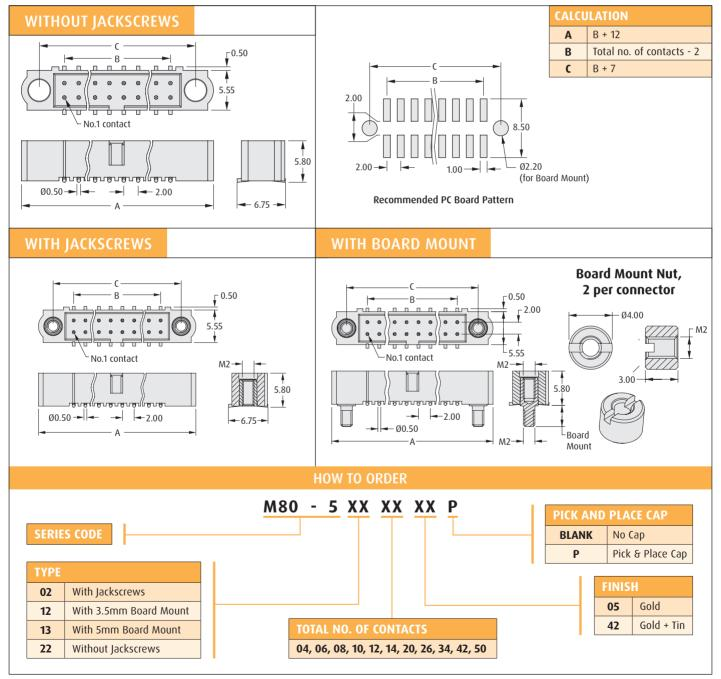
Datamate J-Tek Connectors

Male Vertical Surface Mount

- Gull wing SMT tails simplify inspection process.
- Board Mount provides PCB strain relief
- Optional pick and place cap.
- Mates with female Datamate J-Tek connectors with compatible jackscrews.



IARWiN



Male Vertical Surface Mount 101Lok

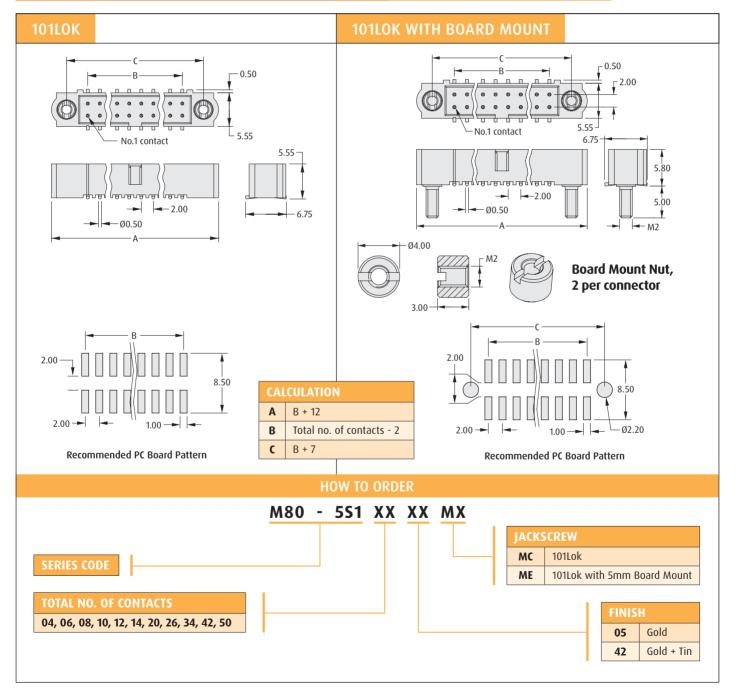
- 101Lok fixing gives secure, fast and simple mating; no special tooling required. Just a simple 101-degree turn is required to fix the connectors together.
- Connectors mate with Datamate J-Tek female connectors with applicable 101Lok fixings.
- Board Mount provides PCB strain relief.

DATAMATE J-TEK

• Gull wing SMT tails simplify inspection process.




1ARWir

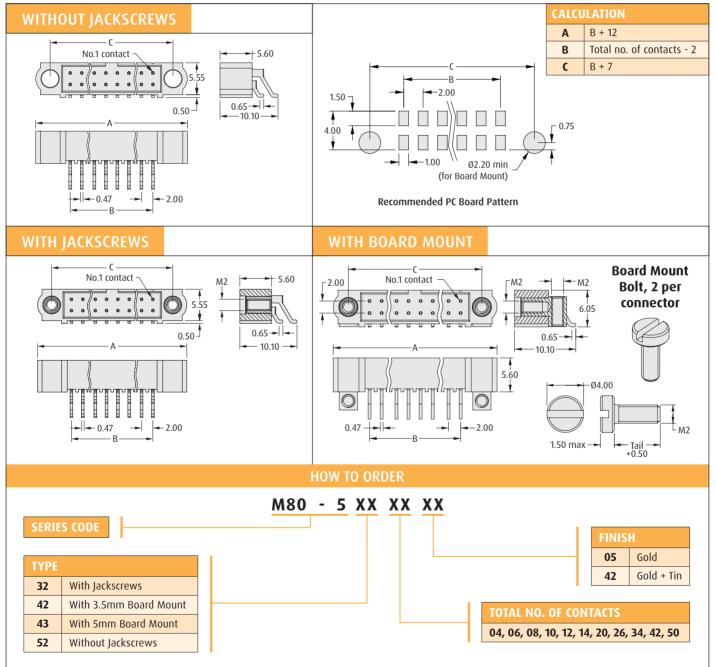


Male Horizontal Surface Mount

- Stamped contact ensures co-planarity.
- Board Mount provides PCB strain relief.
- Mates with female Datamate J-Tek connectors with compatible jackscrews.




IARWIN

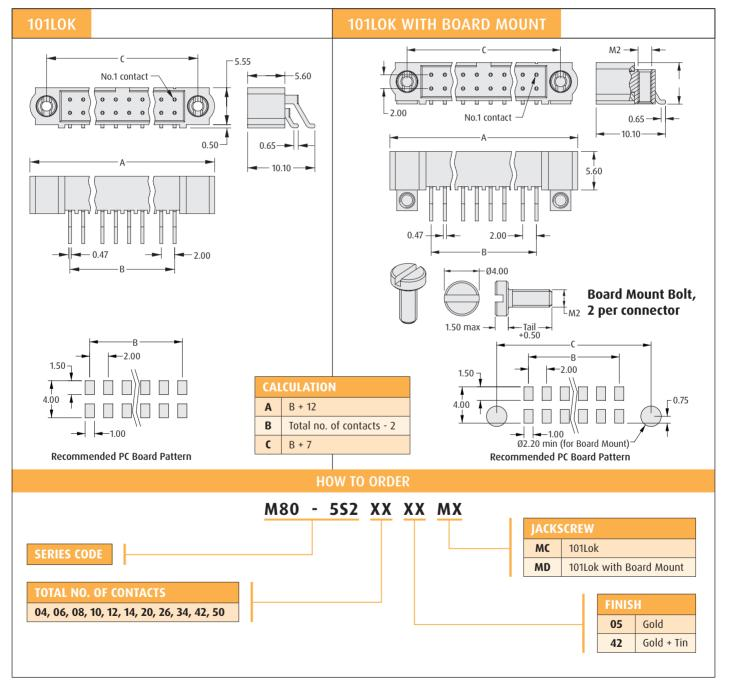


Male Horizontal Surface Mount 101Lok

- 101Lok fixing gives secure, fast and simple mating; no special tooling required. Just a simple 101-degree turn is required to fix the connectors together.
- Connectors mate with Datamate J-Tek female connectors with applicable 101Lok fixings.
- Board Mount provides PCB strain relief.
- Stamped contact ensures co-planarity.




IARWiN



Male Crimp Kit

- Part numbers are for a complete kit of a housing and the applicable number of contacts.
- Jackscrews are assembled where specified
- Crimp contacts supplied loose.
- Crimp contacts are rear insertable and replaceable.
- Spare contacts are available.

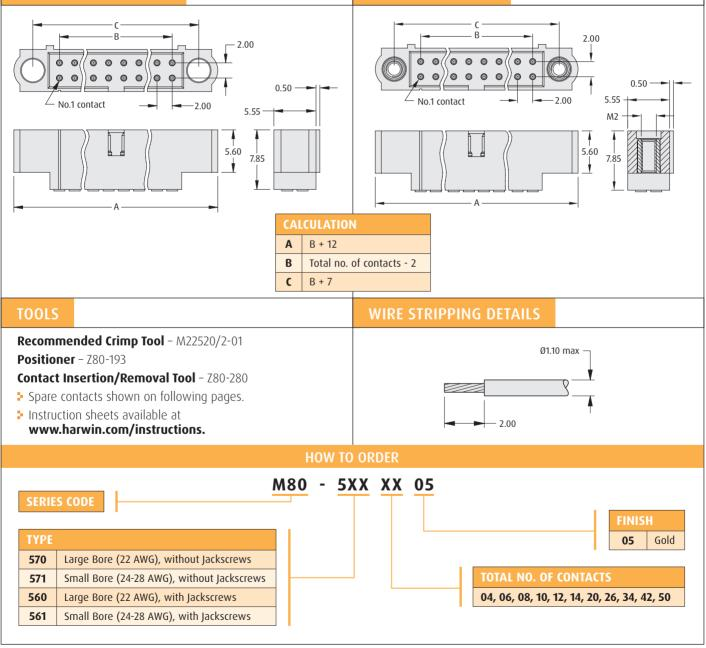


IARWIN

WITH JACKSCREWS

<u>DATAMATE J-TEK</u>

WITHOUT JACKSCREWS

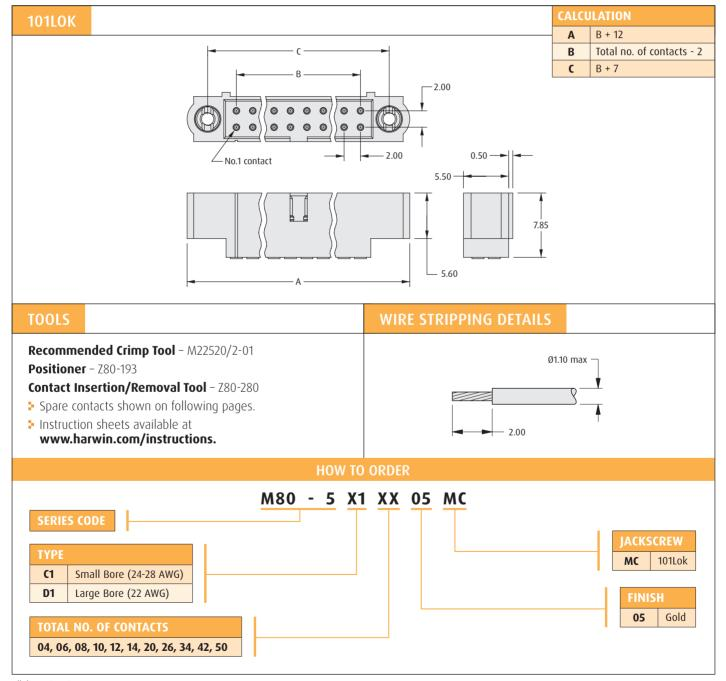


Male Crimp Kit 101Lok

- Part numbers are for a complete kit of a housing and the applicable number of contacts.
- 101Lok fixing gives secure, fast and simple mating; no special tooling required. Just a simple 101-degree turn is required to fix the connectors together.
- Connectors mate with Datamate J-Tek female connectors with applicable 101Lok fixings.
- Crimp contacts supplied loose.



1ARWiN

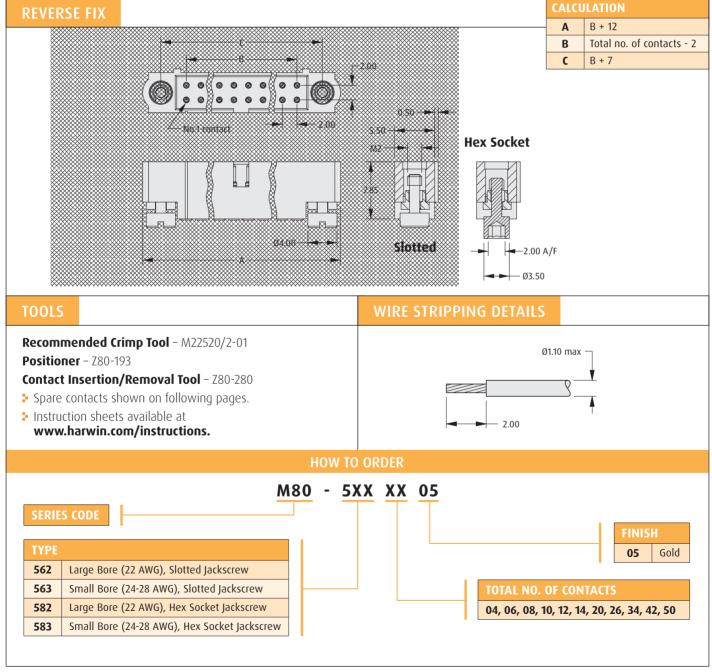


Datamate J-Tek Connectors

Male Crimp Kit Reverse Fix

- Allows for further flexibility in system design.
- Part numbers are for a complete kit of a housing and the applicable number of contacts.
- Crimp contacts are rear insertable and replaceable.
- Mates with female Datamate J-Tek connectors with compatible Reverse Fix jackscrews.





All dimensions in mm.

IARWiN

Male Crimp Kit Extended Wall

- Extended Wall Datamate allows back potting to be performed.
- Fully shrouded contacts.

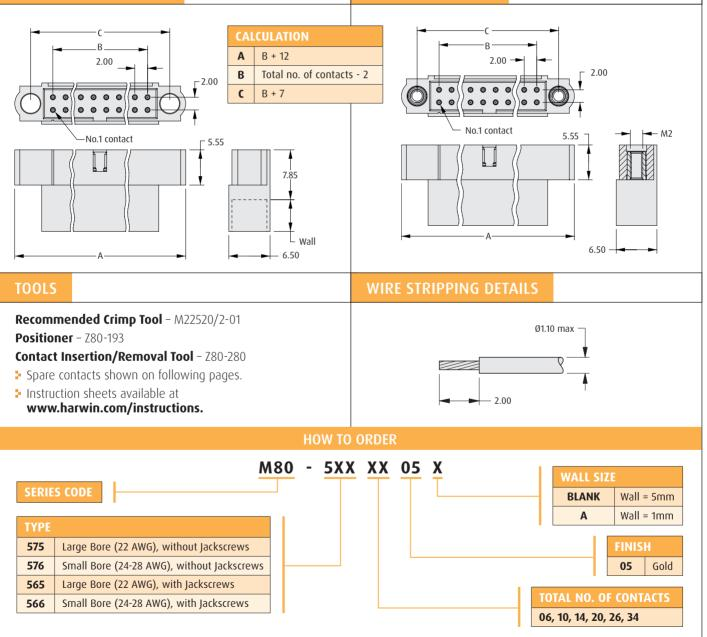
DATAMATE J-TEK

- Large Bore 22 AWG, Small Bore 24 28 AWG
- Part numbers are for a complete kit of a housing and the applicable number of contacts.
- Crimp contacts are rear insertable and replaceable.
- Crimp contacts supplied loose.



WITH JACKSCREWS

WITHOUT JACKSCREWS



All dimensions in mm.

IARWIN

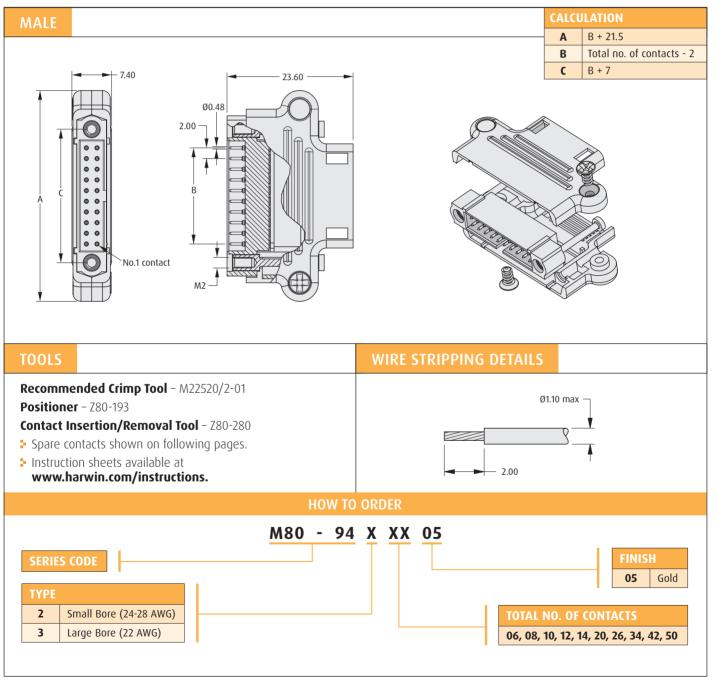
Male Crimp with Hood

- Supplied as a complete kit: jackscrews assembled to housing; hood, contacts and assembly screws supplied loose.
- Provides strain relief by preventing cable bending at the rear of the connector, and also the option of inserting a cable tie to reduce pull strain.



HARWIN

DATAMATE J-TEK

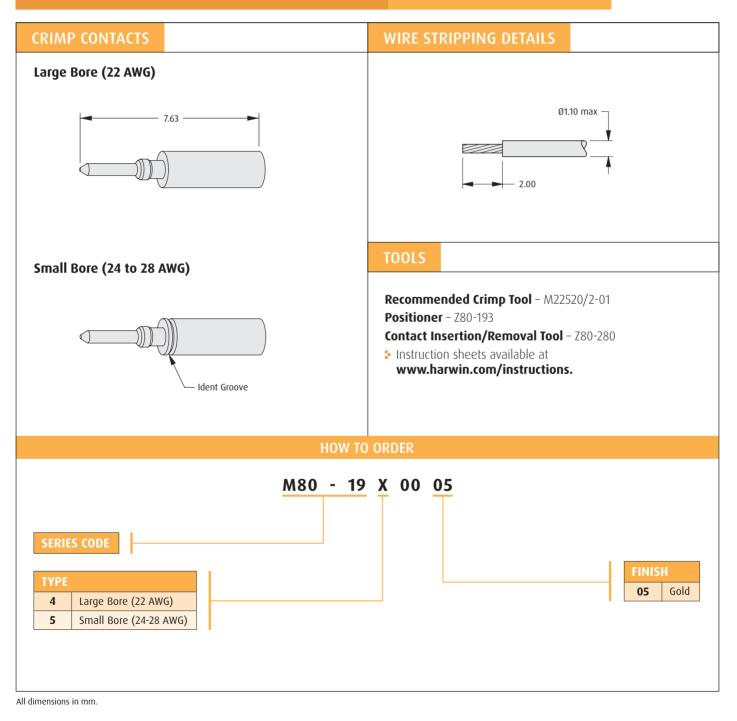


Spare Male Crimp Contacts

 Barrel Crimp Contacts are supplied with the connectors - see previous page. Use the order code for extra spare crimps.



HARWiN



DATAMATE J-TEK

Datamate J-Tek Connectors

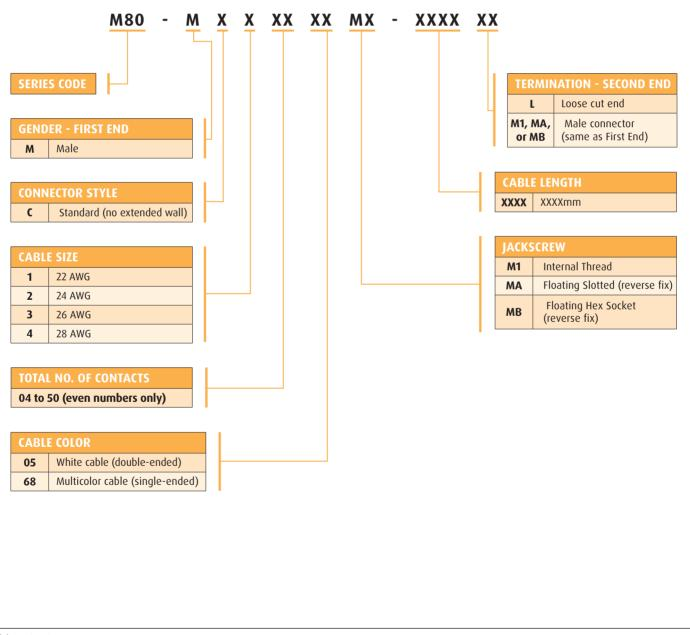
Male Cable Assemblies

- Ready-made cable assemblies, fully tested and inspected.
- Stainless steel jackscrews to mate with applicable male connector.
- Constructed with Contact 1 to Contact 1, Contact 2 to Contact 2, etc.
- For multicolor sequence, check applicable Technical Drawing.

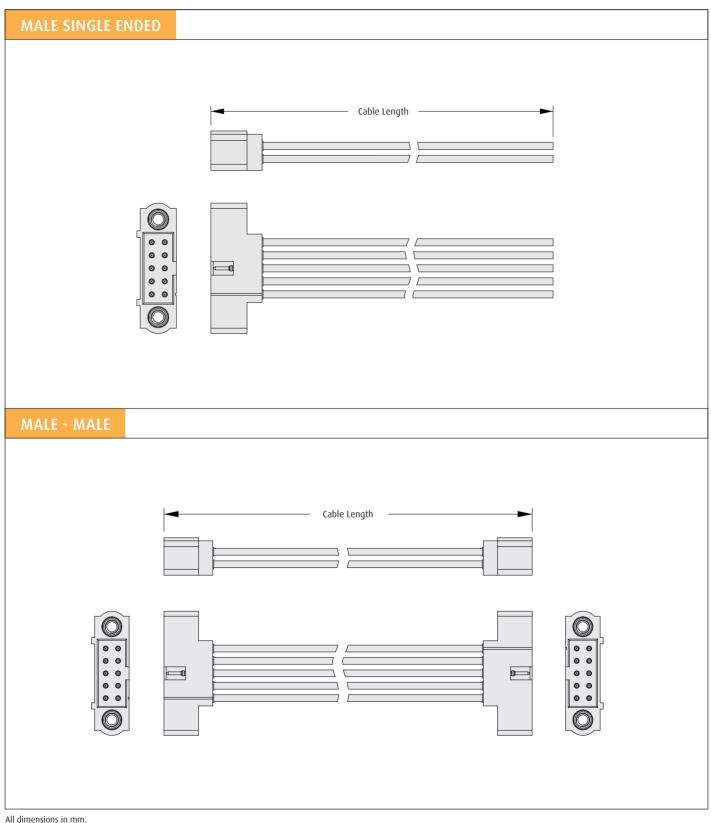


HARWIN

PART NUMBERING SYSTEM



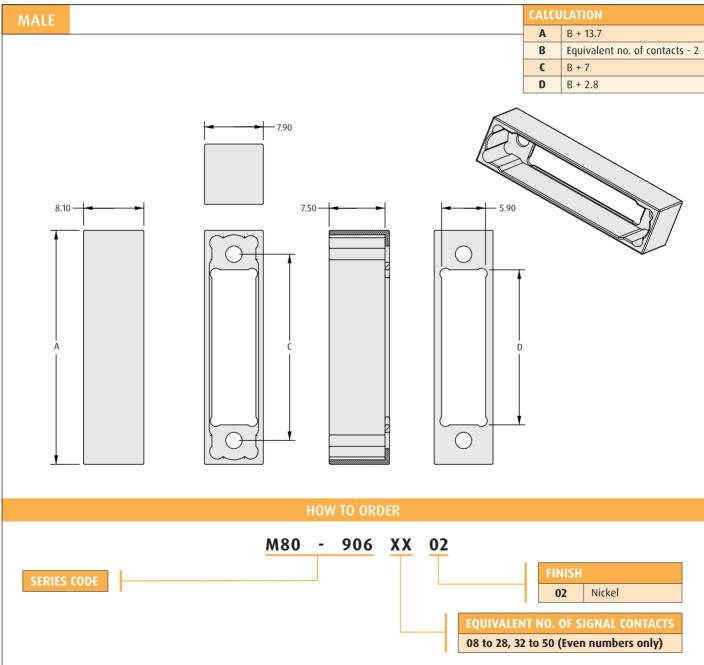
- Examples of available cable assembly options see previous page for part numbering.
- Cable assemblies are constructed with Contact 1 to Contact 1, Contact 2 to Contact 2, etc.



1ARWiN

Male Metal Backshell

- Supplied as an accessory, to be used with existing male connectors.
- Can be fitted to either male vertical PCB connectors with board mount, or male cable connectors with panel mount jackscrews.
- Gives 360 degree shielding when mounted to a conductive panel and mated to a compatible female connector with metal backshell.

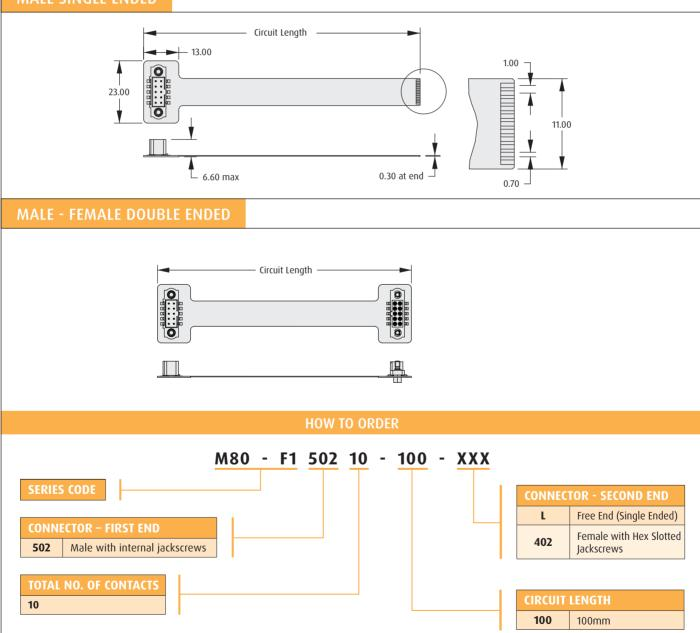


IARWIN

Flexible Circuit Assemblies

- Surface mount connectors with jackscrews, assembled to flexible printed circuit for an alternative to cable connection.
- Improved bend radius and lower mated height than equivalent cable assemblies.
- The free end of the single-ended assembly is compatible with 1mm pitch FPC connectors.
- Contact Harwin for alternative connector sizes and cable lengths.

MALE SINGLE ENDED





Datamate J-Tek 3-Row Specification

Glass-filled thermoplastic UL94V-0

Brass shell, with Beryllium Copper

Materials

Housings: Female contacts:

Male contacts: Finish:

Electrical

Current

Individual contacts in isolation:	3.3A max (at 25°C)
	2.6A max (at 85°C)
All contacts simultaneously:	3.0A max (at 25°C)

Working voltage At sea level 1013 mbar:

Voltage proof

At sea level 1013 mbar: Contact resistance

Initial: After conditioning:

Insulation resistance Initial: After conditioning: 2.2A max (at 85°C) 800V DC or ACrms 1,200V DC or ACrms

inner contact

Gold

Phosphor bronze

20mΩ max 25mΩ max

1000MΩ min 100MΩ min

• Mechanical

Durability:	5
Insertion force (max):	1.
Withdrawal force (min):	0
Signal crimp accommodation:	2: B
	D

500 operations 1.0N 0.2N 22 AWG to 28 AWG BS 3G 210 Type A or MIL-DTL-16878/6 Type ET

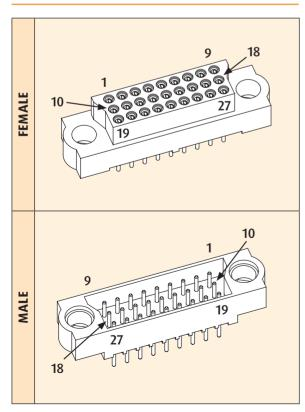
Environmental

Environmental classification: Operational temperature: *Vibration sensitivity:

*Bump severity: *Shock severity: *Acceleration severity: 55/125/56 days at 95% RH -55°C to +125°C 10Hz to 2000Hz, 0.75mm, 98m/s² (10G), duration 6h 390m/s² (40G), 4000 ±10 bumps 981m/s² (100G) for 6ms 490m/s² (50G)

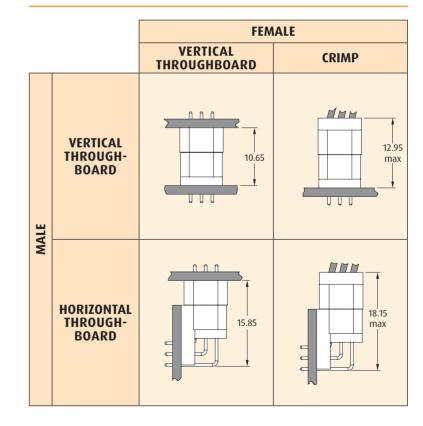
* Tested with connectors with Jackscrews.

Pin Numbering



All dimensions in mm.

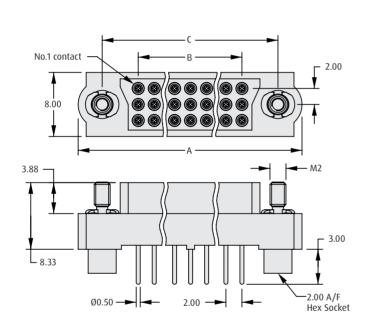
Mating Profiles

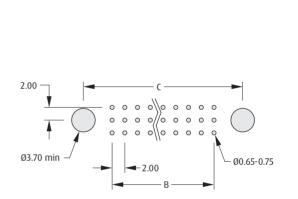


Female Vertical Throughboard

- Low-force 4-finger Beryllium Copper contact clip.
- Fully shrouded contacts.
- Polarized housings.
- All contacts are gold finish for full RoHS compliance.
- Mates with all Datamate 3-Row male connectors with compatible jackscrews.

THROUGHBOARD





CALCULATION

A B

C

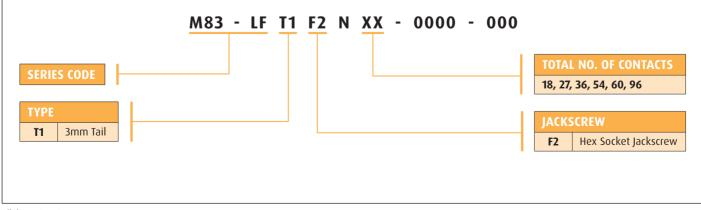
B + 15

B + 9

(Total no. of contacts - 3) x 2/3


Recommended PC Board Pattern

HOW TO ORDER



Female Crimp Kit

- Part numbers are for a complete kit of a housing and the applicable number of contacts.
- Jackscrews are assembled where specified
- > Crimp contacts are rear insertable.
- Low-force 4-finger Beryllium Copper contact clip.
- Spare contacts are available



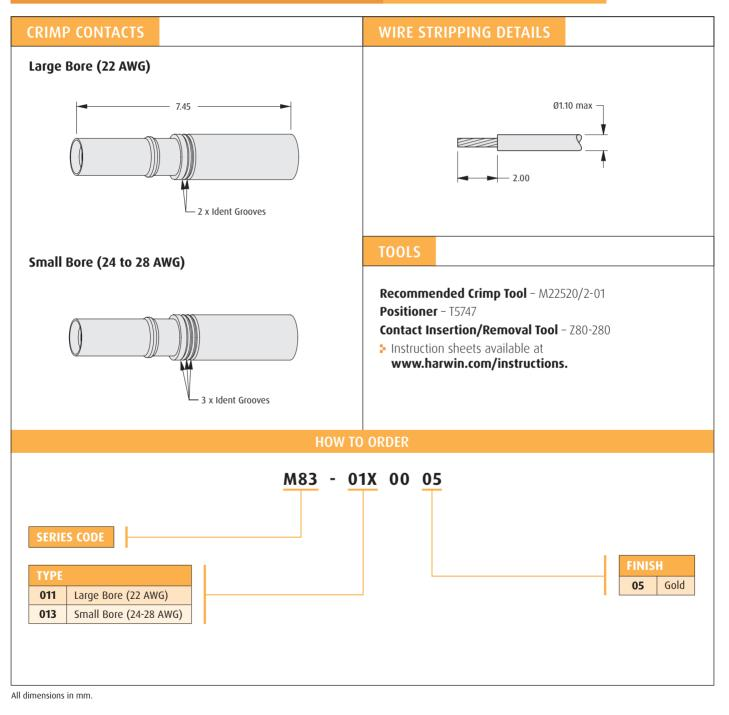
CALCULATION **FEMALE CRIMP** B + 15 Α (Total no. of contacts - 3) x 2/3 B No.1 contact С B + 9 **2.00** 0000 00 000 00000 00000 2.00 -·M2 3 88 10.55 - 8.00 2.00 A/F Hex Socket TOOLS WIRE STRIPPING DETAILS Recommended Crimp Tool - M22520/2-01 Ø1.10 max Positioner - T5747 Contact Insertion/Removal Tool - Z80-280 Spare contacts shown on following pages. Instruction sheets available at - 2.00 www.harwin.com/instructions. M83 - LF X1 F2 N XX - 0000 - 000 TOTAL NO. OF CONTACTS 18, 27, 36, 54, 60, 96 TYPE **IACKSCREW** Small Bore (24-28 AWG) **C1** D1 Large Bore (22 AWG) F2 Hex Socket Jackscrew



Spare Female Crimp Contacts

 Barrel Crimp Contacts are supplied with the connectors - see previous page. Use the order code for extra spare crimps.

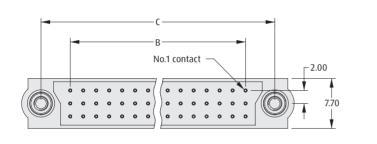


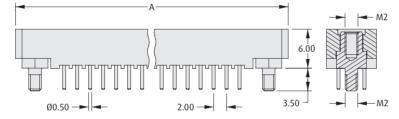


Male Vertical Throughboard

- Board Mount nuts to be tightened to a maximum torque of 23cmN.
- Fully shrouded contacts.
- Polarized housings.
- All contacts are gold finish for full RoHS compliance.
- Mates with all Datamate 3-Row female connectors with compatible jackscrews.

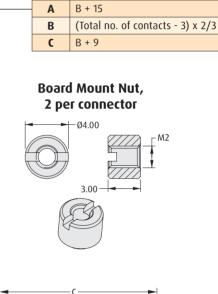
MALE VERTICAL

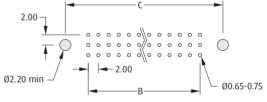




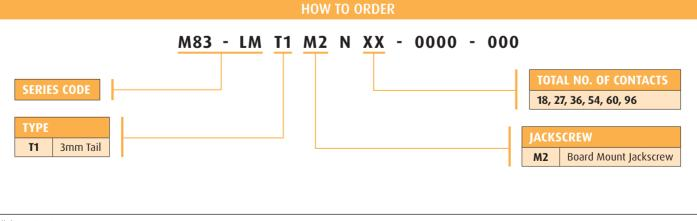


CALCULATION





Recommended PC Board Pattern



All dimensions in mm.

<u>HARWiN</u>

Male Horizontal Throughboard

- Board Mount jackscrews provide PCB strain relief. Hex socket bolts are included, and are supplied loose - tighten to a maximum torque of 23cmN.
- Suitable for motherboard/daughterboard configurations
- Fully shrouded contacts, polarized housings
- All contacts are gold finish for full RoHS compliance.
- Mates with all Datamate 3-Row female connectors with compatible standard gender jackscrews.

CALCULATION

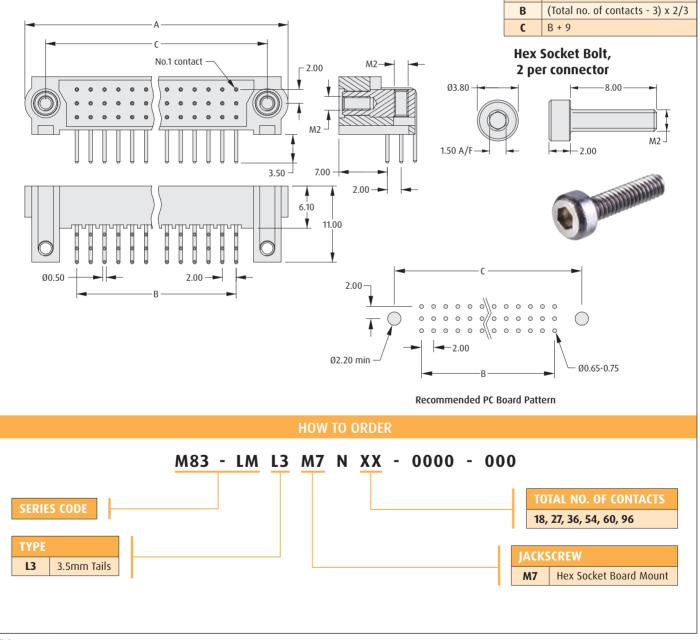
Α

B + 15

1ARWin

MALE HORIZONTAL

DATAMATE J-TEK 3-ROW



Datamate L-Tek Specification

Glass-filled thermoplastic UL94V-0

Brass shell, with Beryllium Copper

inner contact

Copper alloy

See individual pages

Materials

Housings: Female contacts:

Male contacts: Finish:

Electrical

Current

Current	
Individual contacts in isolation:	3.3A max (at 25°C)
	2.6A max (at 85°C)
All contacts simultaneously:	3.0A max (at 25°C)
All contacts simultaneously.	
	2.2A max (at 85°C)
Working voltage	
At sea level 1013 mbar	800V DC or ACrms
	boov be of Aems
Voltage proof	
At sea level 1013 mbar:	1,200V DC OF ACrms
Contact resistance	
	20
Initial:	20mΩ max
After conditioning:	25mΩ max
Insulation resistance	
Initial:	1000M0 min
	1,000MΩ min
After conditioning:	100MΩ min

Mechanical

Durability:	500 operations
Insertion force (max):	2.8N
Withdrawal force (min):	0.2N
Signal crimp accommodation:	22 AWG to 32 AWG BS 3G 210 Type A, MIL-W-16878

Environmental

Environmental classification: Operational temperature: *Vibration sensitivity:

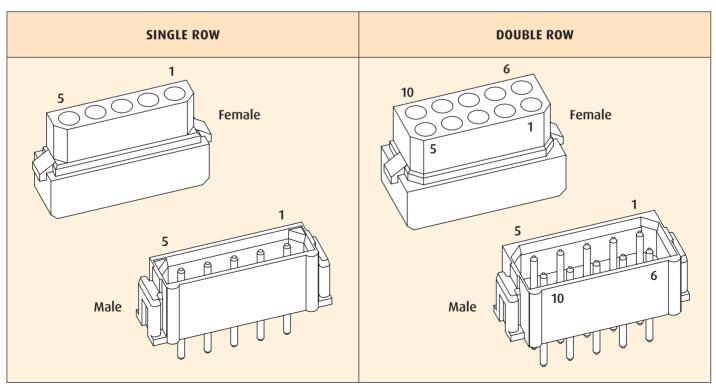
*Bump severity: *Shock severity: *Acceleration severity: 55/125/56 days at 95% RH -55°C to +125°C 10Hz to 2000Hz, 0.75mm, 98m/s² (10G), duration 6h 390m/s² (40G), 4000 ±10 bumps 981m/s² (100G) for 6ms 490m/s² (50G)

* Tested with latched connectors.

RWiN

DATAMATE L-TEK

Pin Numbering



Datamate L-Tek Mating Profiles


			FEMALE				
		VERTICAL THROUGHBOARD		VERTICAL SMT	CRI	MP	
		SIL	DIL	DIL	SIL	DIL	
	VERTICAL THROUGHBOARDD	7.23				10.00 max	
	HORIZONTAL THROUGHBOARD	7.98	9.98		10.85 max	12.95 max	
MALE	VERTICAL SMT		7.93	8.53		10.75 max	
	HORIZONTAL SMT			12.38		14.60 max	
	CRIMP	10.79 max	10.79 max	11.39 max	13.30 max	13.30 max	

All dimensions in mm.

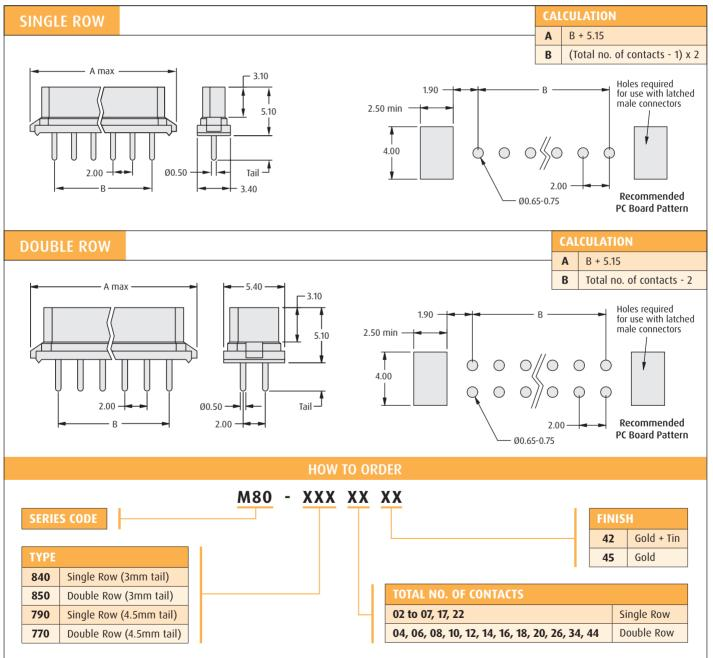
DATAMATE L-TEK

Female Vertical Throughboard

- Polarized housings.
- Dummy contacts are available for additional polarization, use order code M80-023.




IARWiN



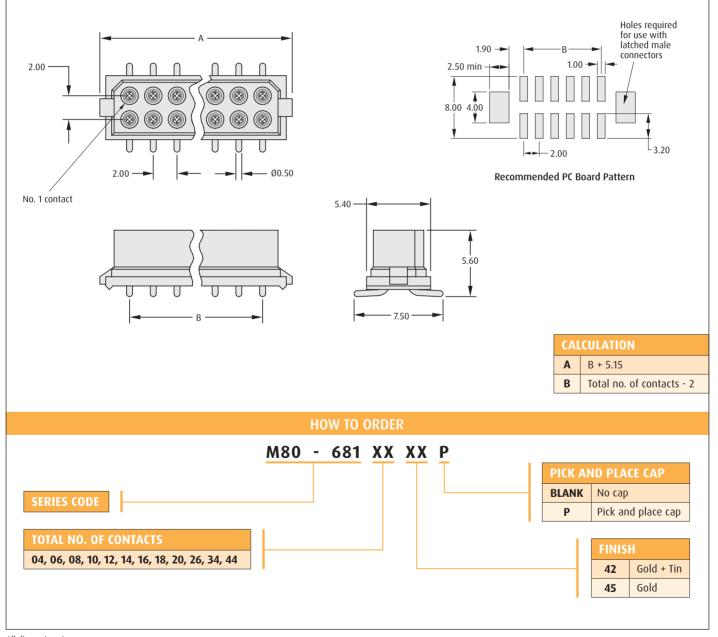
Female Vertical Surface Mount

- Optional pick and place cap.
- Gull wing SMT tails simplify inspection process.



IARWIN

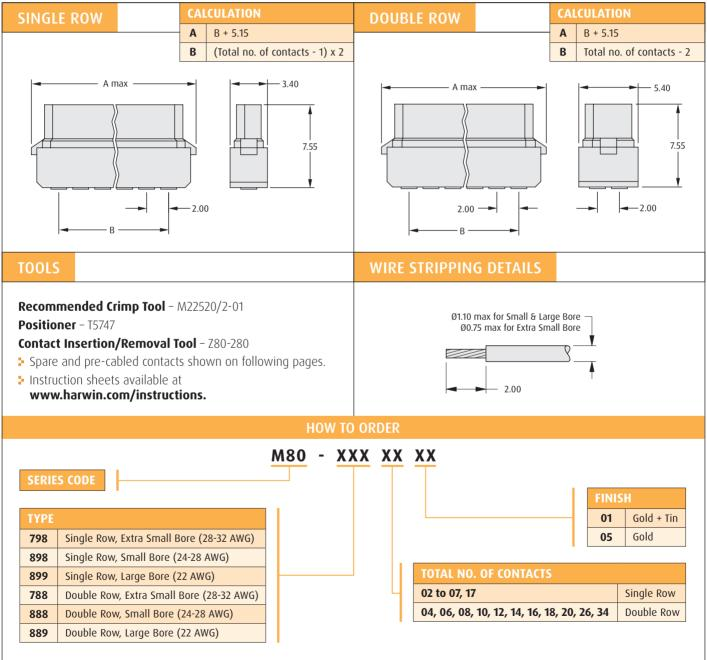
DOUBLE ROW



Female Crimp Kit

- Part numbers are for a complete kit of a housing and the applicable number of contacts.
- Contacts are rear insertable.
- Spare contacts are available see the following page.





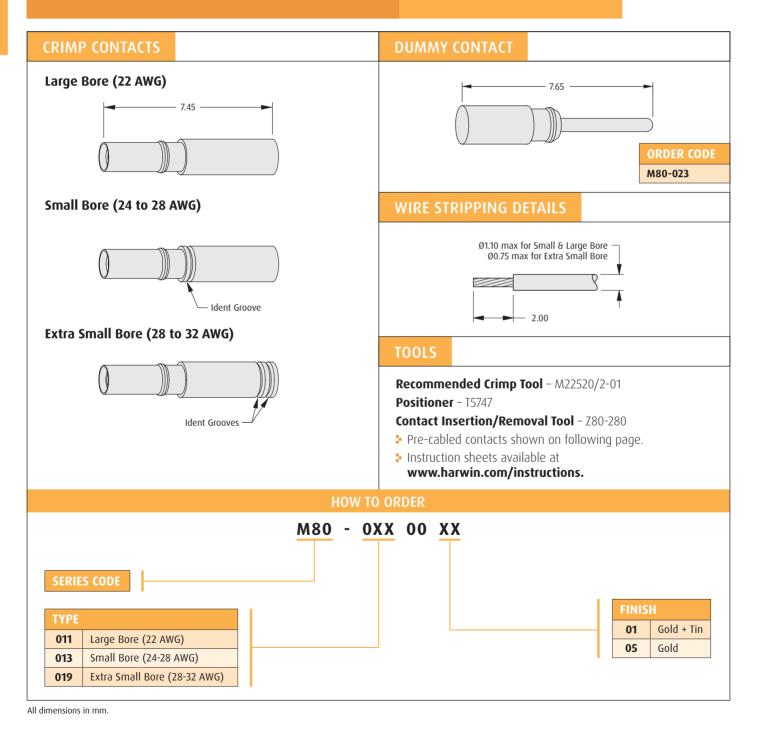
IARWIN

DATAMATE L-TEK

Spare Female Crimp Contacts


Barrel Crimp Contacts are supplied with the connectors
 see previous page. Use the order code for extra spare crimps





Female Crimp Contacts – Pre-Crimped Wires

- Female crimp contacts pre-assembled with a choice of BS 3G 210 Type A cable at selected lengths.
- PTFE-insulated, multi-strand silver-plated copper conductor equipment wire.
- Ideal for prototype and pre-production applications.



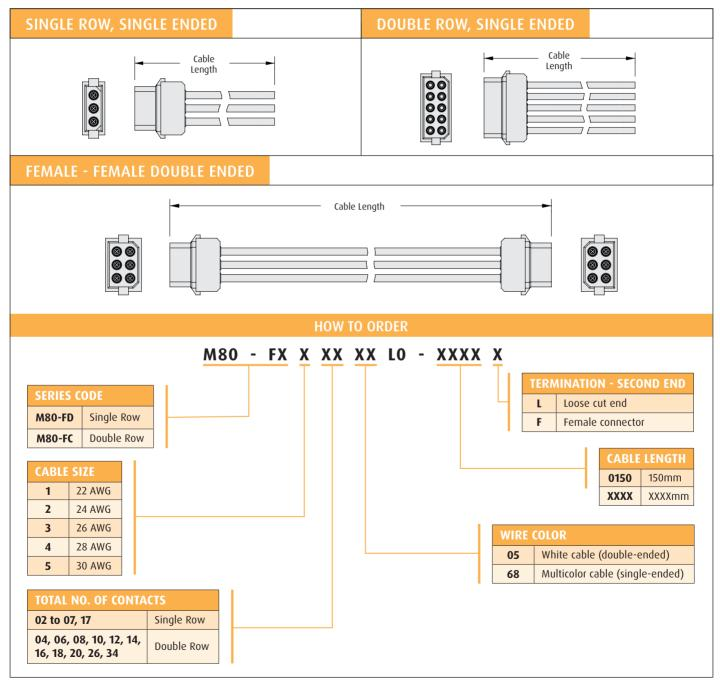
FEMALE SINGLE ENDED	FEMALE -	FEMALE		
Cable Length		Cable L	ength	
TOOLS				
Contact Insertion/Removal Tool – Z80-280	previous p Instruction	connector kits and s ages. sheets available at win.com/instructi		
HOW T	O ORDER			
M80 - 9XX 00 99 CABLE COLOR 99 Red				
SERIES CODE	SINGLE ENDED	FEMALE-FEMALE		
	910	918	22 AWG Cable, 150mm length	
	911	919	24 AWG Cable, 150mm length	
	912	920	26 AWG Cable, 150mm length	
	913	921	28 AWG Cable, 150mm length	
	914	922	22 AWG Cable, 300mm length	
	915 916	923 924	24 AWG Cable, 300mm length 26 AWG Cable, 300mm length	
	916	924	28 AWG Cable, 300mm length	

All dimensions in mm.

HARWin

Female Cable Assemblies

- Ready-made cable assemblies, fully tested and inspected.
- Constructed with Contact 1 to Contact 1, Contact 2 to Contact 2, etc.
- Double Row connectors (10 contacts and larger) compatible with plastic Hood shown on following page.
- For multicolor sequence, check applicable Technical Drawing.



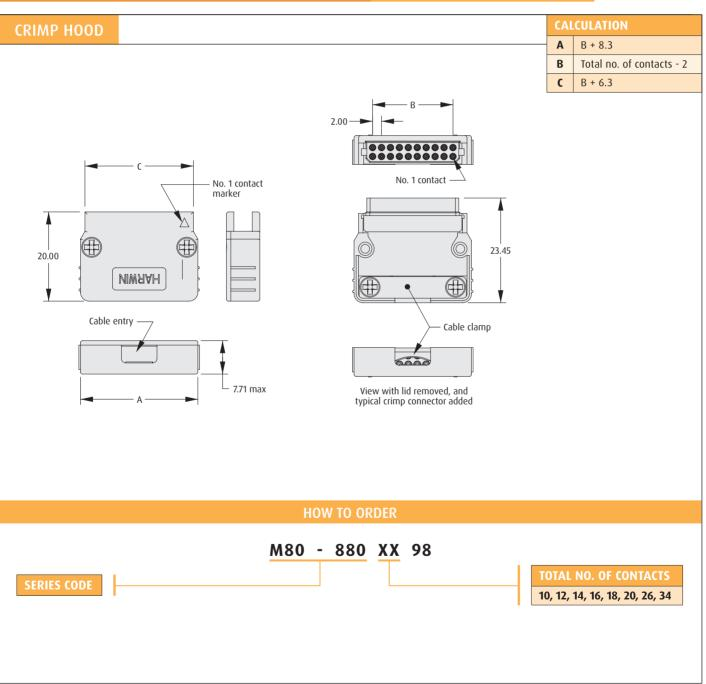
All dimensions in mm.

Female Plastic Cable Hood

- Supplied as a kit of parts, including body, lid, cable clamp and 4 screws.
- For use with double row female crimp connectors.
- Mates with unlatched male connectors



HARWIN




Male Single Row Vertical Throughboard

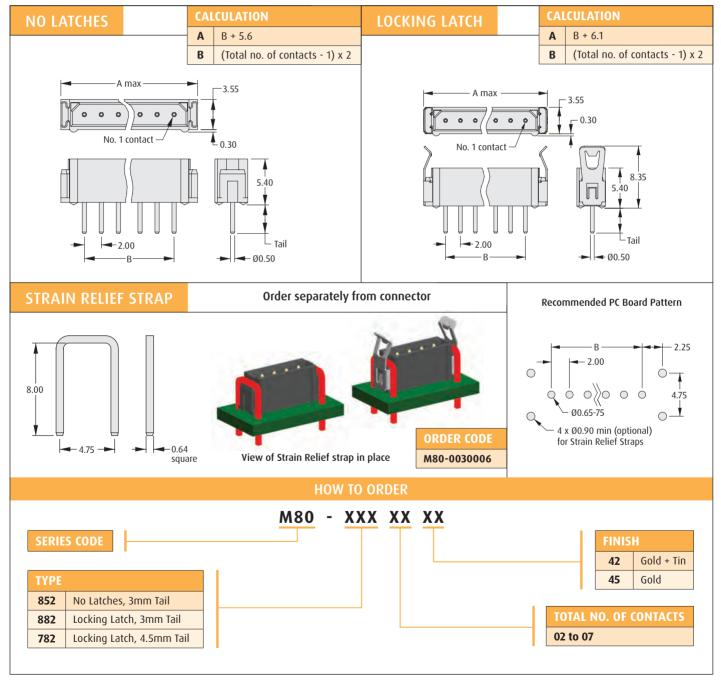
Polarized housings.

DATAMATE L-TEK

- Fully shrouded contacts.
- Mates with standard Datamate L-Tek female connectors.
- Can be used with optional Strain Relief straps, available to order separately: order code M80-0030006.




IARWiN

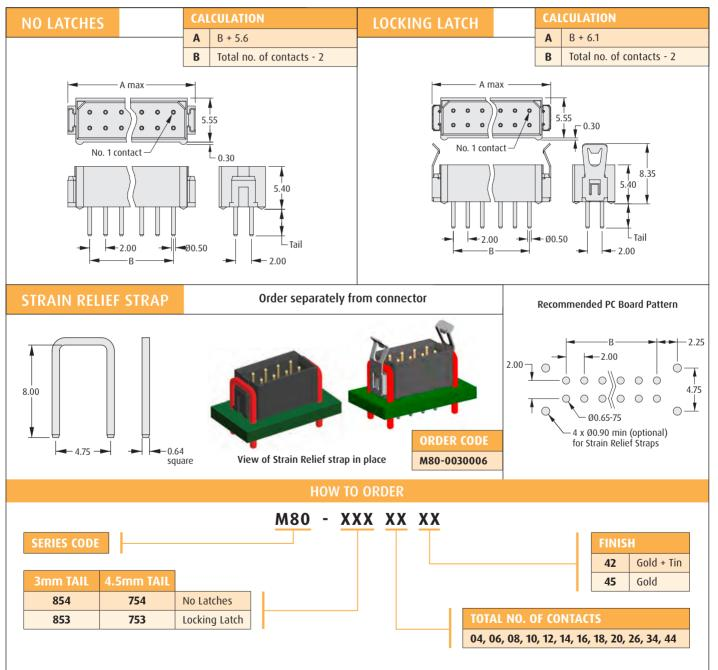


Male Double Row Vertical Throughboard

- Polarized housings.
- Fully shrouded contacts.
- Mates with standard Datamate L-Tek female connectors.
- Can be used with optional Strain Relief straps, available to order separately: order code M80-0030006.



IARWIN




Male Single Row Horizontal Throughboard

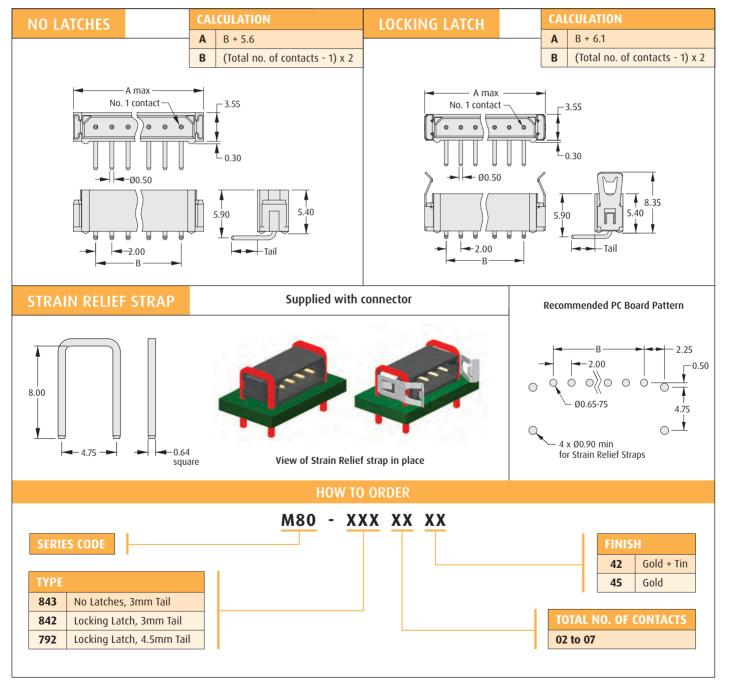
Polarized housings.

DATAMATE L-TEK

- Fully shrouded contacts.
- Mates with standard Datamate L-Tek female connectors.
- Supplied with two Strain Relief straps per connector; spares available under order code M80-0030006.




IARWiN



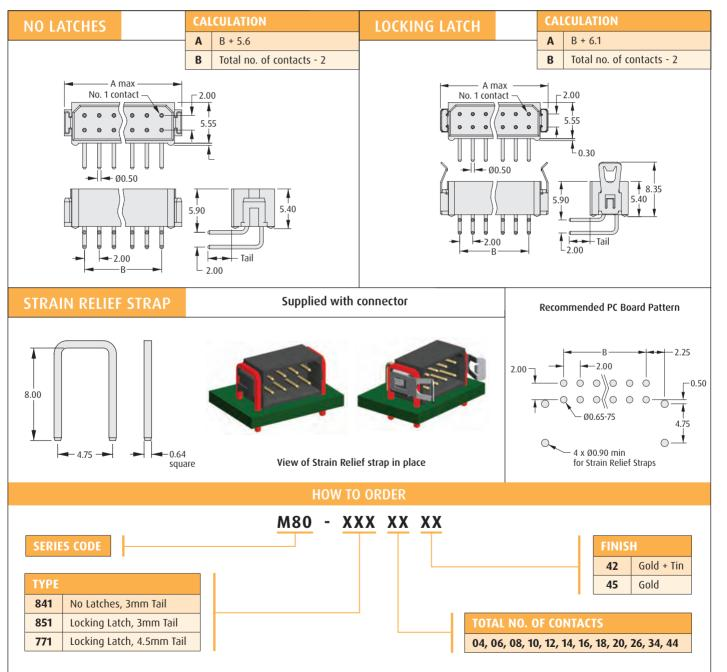
Male Double Row Horizontal Throughboard

- Polarized housings.
- Fully shrouded contacts.
- Mates with standard Datamate L-Tek female connectors.
- Supplied with two Strain Relief straps per connector; spares available under order code M80-0030006.



IARWiN

DATAMATE L-TEK



Male Vertical Surface Mount

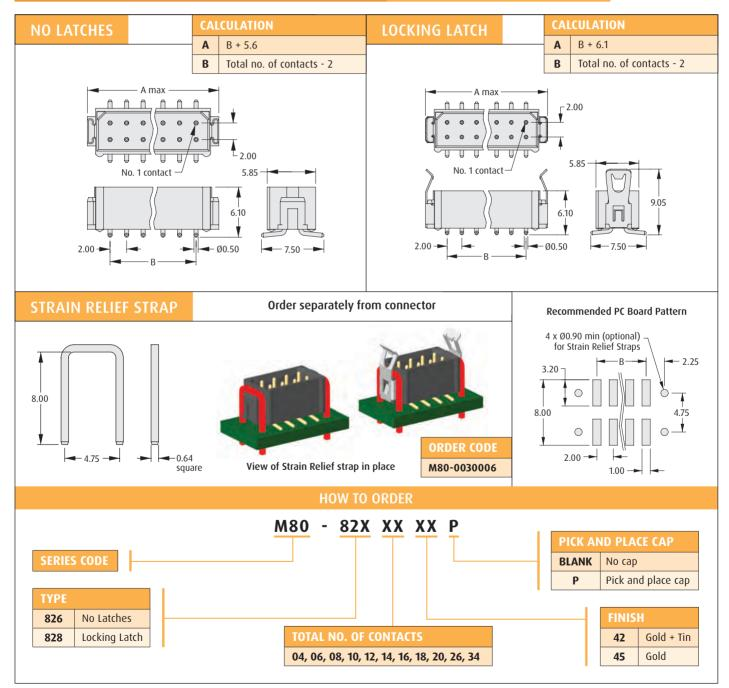
- Mates with standard Datamate L-Tek female connectors.
- Can be used with optional Strain Relief straps, available to order separately: order code M80-0030006.
- Optional pick and place cap.

DATAMATE L-TEK

• Gull wing SMT tails simplify inspection process.




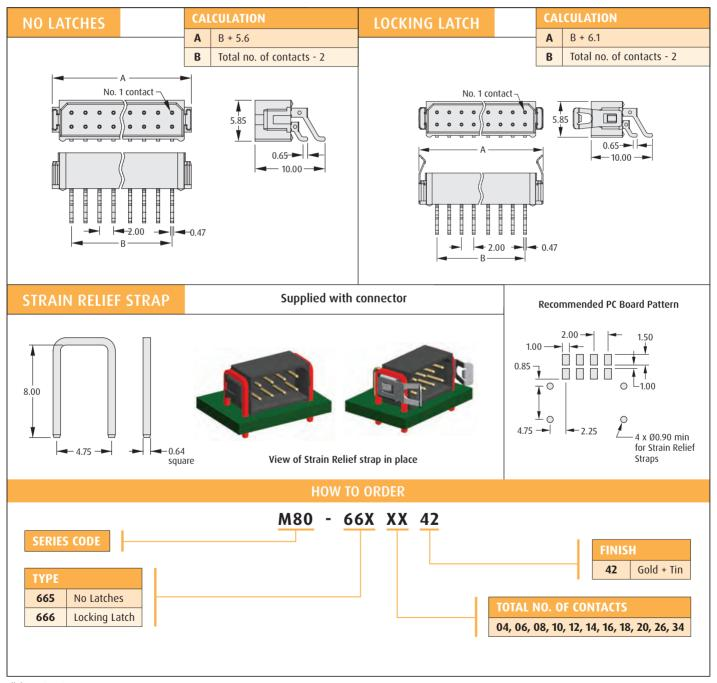
IARWIN



Male Horizontal Surface Mount

- Mates with standard Datamate L-Tek female connectors.
- Supplied with two Strain Relief straps per connector; spares available under order code M80-0030006.
- Stamped contact ensures co-planarity.

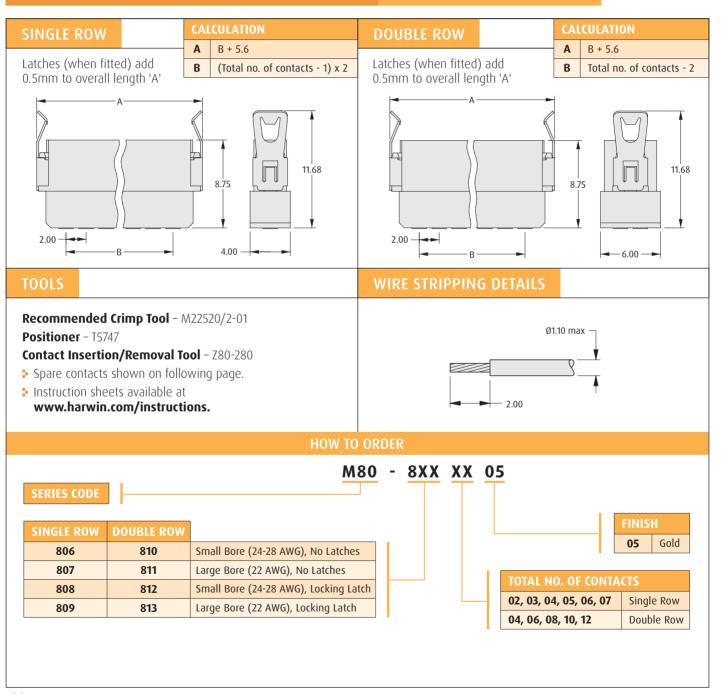




IARWIN

Male Crimp Kit

- Part numbers are for a complete kit of a housing and the applicable number of contacts.
- Contacts are rear insertable.
- Spare contacts are available see the following page.



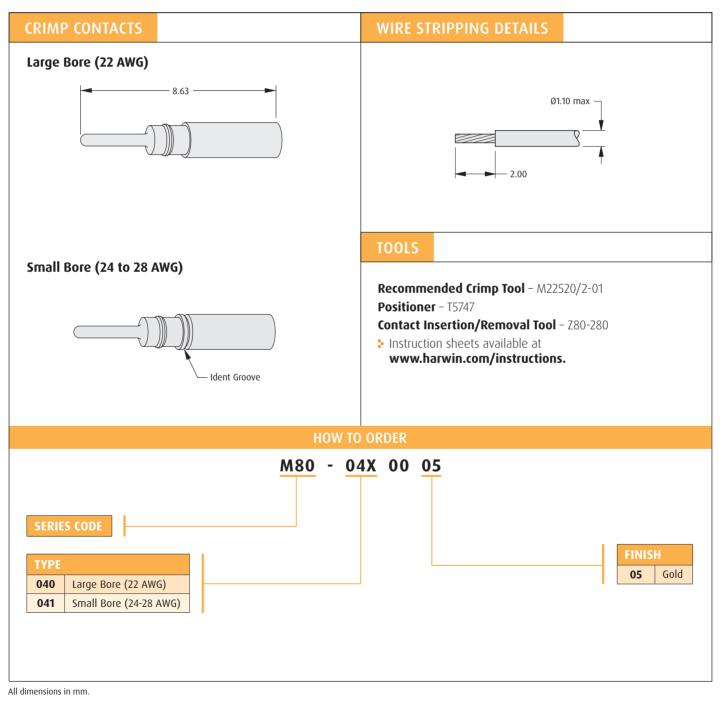
All dimensions in mm.

Spare Male Crimp Contacts

Barrel Crimp Contacts are supplied with the connectors
 see previous page. Use the order code for extra Spare crimps



HARWiN



www.harwin.com

Datamate Tooling

- > Instruction sheets can be accessed at www.harwin.com/instructions.
- A Datamate Crimping Instruction video is available at **www.harwin.com/harwintv.**



All dimensions in mm.

DATAMAI

1ARWiN

DATAMATE

Datamate Tooling

- > Instruction sheets can be accessed at **www.harwin.com/instructions.**
- A Datamate Crimping Instruction video is available at **www.harwin.com/harwintv.**

INSERTION/REMOVAL TOOL		REMOVAL TOOL		
 For inserting crimped contacts into the of housings. Suitable for all Datamate signal Barrel 		To aid removal of sp Mix-Tek connectors.	pecial cable contacts from	
	RA RA)
ORDER Signal cor			ORDER CODE Power & Coax cable contacts	Z80-290
SEPARATOR TOOL		DRIVERS		
 Recommended for unplugging L-Tek lat (tool releases the latches prior to diser Can also be used with unlatched connet Adjustable to suit all housing sizes. 	ngagement).	23cmN max.	o be tightened to a torque of nd bolts to be tightened to a	torque
de la		ORDER CODE Slotted Nut Scre	wdriver (board mount nuts)	Z80-298
		1.5mm A/F Hex	Drive Bit (board mount bolts)	Z9950-00
	ORDER CODE		rive Bit (floating jackscrews) Hex Driver (board mount bolts)	Z9951-00 Z9952-00

All dimensions in mm.