IF IN DOUBT - ASK

 \overline{C}

NOT TO SCALE

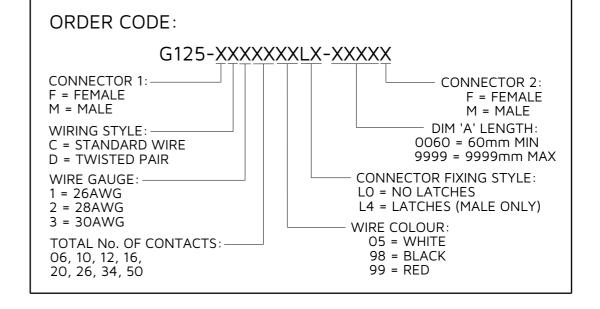
THIRD ANGLE PROJECTION

ALL DIMENSIONS IN mm

TABLE 1: CONFIGURATIONS & BILL OF MATERIALS														
ORDER CODE CONFIGURATIONS					SURAT	IONS		BOM ITEM No.						
					3010711	10113		1	2	3	4	5		
G125-XXXXXXXLX-XXXXX				X		CONNECTOR 1 (SEE ORDER CODE FOR TOTAL No. OF CONTACTS)	PTFE WIRE (SEE CO49XX OR USE PART NUMBERS BELOW)	CONNECTOR 1 CONTACT (SEE ORDER CODE FOR QTY.)	CONNECTOR 2 CONTACT (SEE ORDER CODE FOR QTY.)	CONNECTOR 2 (SEE ORDER CODE FOR TOTAL No. OF CONTACTS)				
G125 -	FC FD			X 98 99	8 LU - XXXX		F	G125-204XX96	STANDARD WIRE WHITE/BLACK/RED (SEE CO49XX)	FEMALE SIGNAL 26AWG: G125-0010005	FEMALE SIGNAL 26AWG: G125-0010005	G125-204XX96		
	MC 1 2 3	1 2 3	XX			- xxxx	М	G125-304XX96LX	TWISTED PAIRS 2 TURNS PER INCH: WHITE & RED (SEE CO49XX)	28-30AWG: G125-0020005 MALE SIGNAL	28-30AWG: G125-0020005 MALE SIGNAL	G125-304XX96LX		
	MC MD									LO L4	G125-304XX96LX	3 TURNS PER INCH: WHITE & GREEN (SEE CO49XX) SEE NOTE 9	26AWG: G125-1010005 28-30AWG: G125-1020005	26AWG: G125-1010005 28-30AWG: G125-1020005

NOTES:

- . FOR COMPLETE SPECIFICATION, INCLUDING WIRE TYPE AND GAUGE SEE COMPONENT SPECIFICATIONS C125XX & C049XX (LATEST ISSUES).
- 2. FOR POTTING COMPOUND AND WIRE TYPE SEE CO49XX COMPONENT SPECIFICATION.
- 3. SEE SHEET 7 FOR ASSEMBLIES WITH STANDARD WIRING CONFIGURATIONS.
- 4. SEE SHEET 8 FOR ASSEMBLIES WITH TWISTED PAIR WIRING CONFIGURATIONS.
- 5. SEE SHEET 9 FOR HARDWARE FIXING INFORMATION.
- 6. FOR ALL HOUSING DIMENSIONS, SEE RESPECTIVE DRAWINGS FOR BOM ITEMS 1 & 5.
- 7. CABLE ASSEMBLIES ARE BULK PACKED IN BAGS.
- 8. CUSTOM LENGTH CABLE ASSEMBLIES CAN BE PRODUCED FROM 60mm TO 9999mm.
- 9. FOR TWISTED PAIR CABLE ASSEMBLIES, USE '05' (WHITE) WIRE COLOUR IN ORDER CODE.



1		I I	l		
RTP	1	04.04.23	32231		
NAME	ISS.	DATE	CN/CO		
APPROVED: A.BOXALL					
CHECKED: M.RUDKIN					
DRAWN: R.PORTLOCK					
ASSEMBLY DRG:					

HARWIN

TOLERANCES

X. = ± 1 mm

X.X = ± 0.50 mr

 $X. = \pm 111111$ $X.X = \pm 0.50$ mm $X.XX = \pm 0.20$ mm $X.XXX = \pm 0.01$ mm $ANGLES = \pm 5^{\circ}$

UNLESS STATED

THIS DRAWING AND ANY INFORMATION OR DESCRIPTIVE MATTER SET OUT HEREON ARE CONFIDENTIAL AND COPYRIGHT PROPERTY OF THE HARWIN GROUP AND MUST NOT BE DISCLOSED, LOANED, COPIED OR USED FOR MANUFACTURING, TENDERING OR FOR ANY OTHER PURPOSE WITHOUT THEIR WRITTEN PERMISSION.

MATERIAL:

SEE ABOVE

GECKO LATCHED
DOUBLE-ENDED CABLE ASSEMBLY

DRAWING NUMBER:

G125-XXXXXXXXLX-XXXXX 60

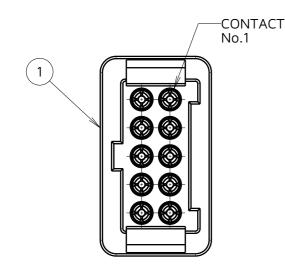
www.harwin.com

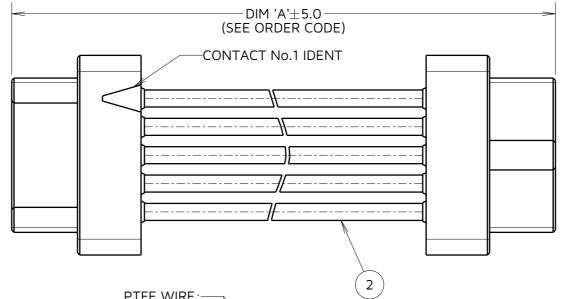
IF IN DOUBT - ASK

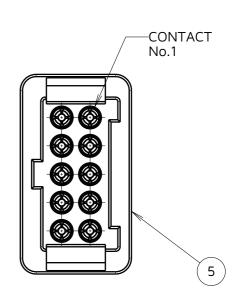
NOT TO SCALE

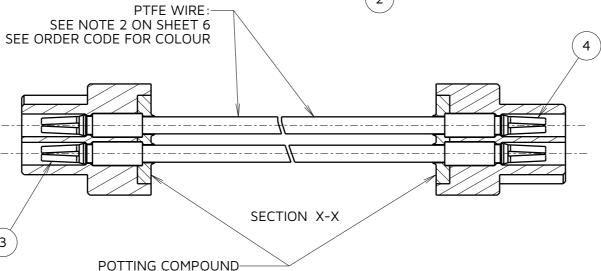
THIRD ANGLE PROJECTION

ALL DIMENSIONS IN mm







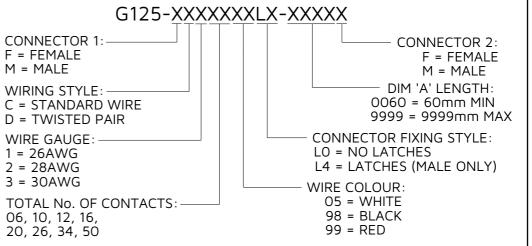


EXAMPLE SHOWN: FEMALE-TO-FEMALE STANDARD WIRING G125-FC11005L0-0150F

10. POSSIBLE CONFIGURATIONS: FEMALE-TO-FEMALE, MALE-TO-FEMALE, MALE-TO-MALE.

- 11. FOR POSSIBLE COMBINATIONS, SEE BOM TABLE ON SHEET 1.
- 12. ASSEMBLY G125-FC11005L0-0150F SHOWN FOR ILLUSTRATIVE PURPOSES ONLY. SEE ORDER CODE FOR PART NUMBER.
- 13. WIRING OF CONNECTOR: CONTACT 1 TO CONTACT 1 CONTACT 2 TO CONTACT 2, ETC.

ORDER CODE:



Ì		1	l	l		
	RTP	1	04.04.23	32231		
	NAME	ISS.	DATE	CN/CO		
	APPRO	VED:	A.BOXA	LL		
	CHECK	ED:	M.RUDK	M.RUDKIN		
	DRAWI	V :	R.PORTL	R.PORTLOCK		

www.harwin.com

SEE NOTE 2 ON SHEET 6

TOLERANCES

 $X. = \pm 1$ mm $X.X = \pm 0.50$ mm $X.XX = \pm 0.20mm$

 $X.XXX = \pm 0.01mm$ ANGLES = $\pm 5^{\circ}$ **UNLESS STATED**

THIS DRAWING AND ANY INFORMATION OR DESCRIPTIVE MATTER SET OUT HEREON ARE CONFIDENTIAL AND COPYRIGHT PROPERTY OF THE HARWIN GROUP AND MUST NOT BE DISCLOSED LOANED, COPIED OR USED FOR MANUFACTURING, TENDERING OR FOR ANY OTHER PURPOSE WITHOUT THEIR

WRITTEN PERMISSION.

MATERIAL:

SEE SHEET 6

GECKO LATCHED DOUBLE-ENDED CABLE ASSEMBLY

DRAWING NUMBER:

G125-XXXXXXXXLX-XXXXX| 'OF $_{g}$

ASSEMBLY DRG:

IF IN DOUBT - ASK

NOT TO SCALE

THIRD ANGLE PROJECTION

ALL DIMENSIONS IN mm

-CONTACT

5

No.1

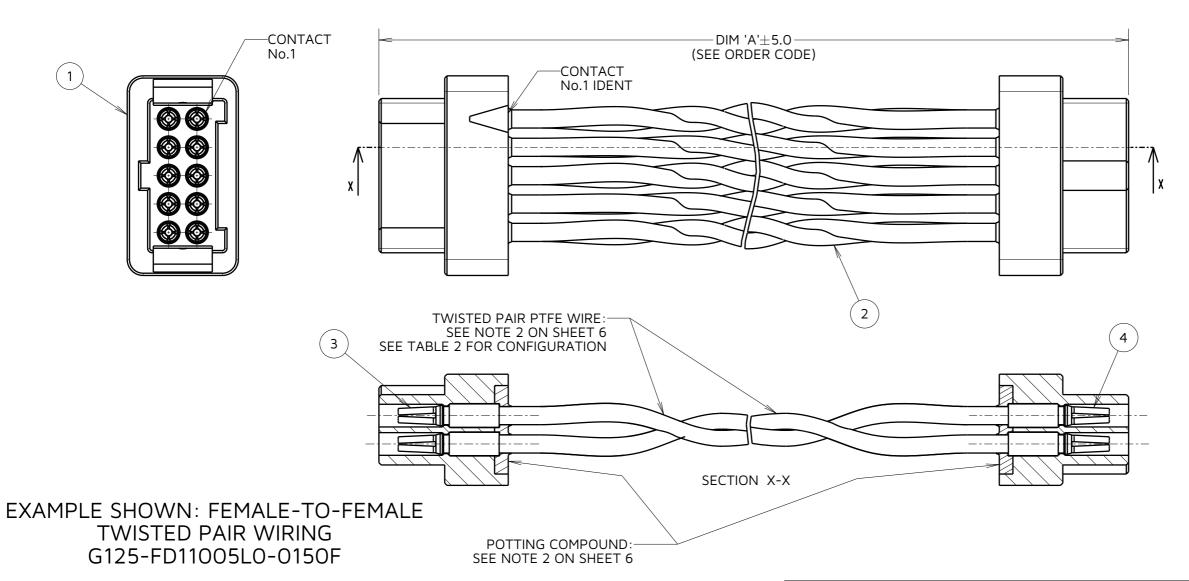


TABLE 2: TWISTED PAIR CABLE CONFIGURATIONS							
WIRING FOR EXAMPLE PART No. G125-FD11005L0-0150F							
TWISTED PAIR No.	WIRE COLOUR						
1	1 6		3	WHITE & GREEN			
'	6	1	3	WITH & OILLIN			
2	2	7	2	WHITE & RED			
2	7	2	2				
3	3	8	3	WHITE & GREEN			
3	8	3	3	WHILE & GREEN			
4	4	9	2	WHITE & RED			
4	9	4	2	WHILE & RED			
5	5	10	3	WHITE & GREEN			
<u> </u>	10	5	3	WHITE & GREEN			

FOR CONNECTORS WITH MORE THAN 10 SIGNAL CONTACTS, CONTINUE TWIST & CABLE PIN OUT CONVENTION IN THE SAME PATTERN.

(I.E. TWISTED PAIR BETWEEN CONTACT X & CONTACT X)

SEE BILL OF MATERIALS TABLE ON SHEET 1 FOR TWISTED PAIR PART NUMBERS.

- 14. POSSIBLE CONFIGURATIONS: FEMALE-TO-FEMALE, MALE-TO-FEMALE, MALE-TO-MALE.
- 15. FOR POSSIBLE COMBINATIONS, SEE BOM TABLE ON SHEET 6.
- 16. ASSEMBLY G125-FC11005L0-0150F SHOWN FOR ILLUSTRATIVE PURPOSES ONLY. SEE ORDER CODE FOR PART NUMBER.

ORDER CODE: G125-XXXXXXXXLX-XXXXX CONNECTOR 1: CONNECTOR 2: F = FEMALE F = FEMALE M = MALE M = MALEDIM 'A' LENGTH: WIRING STYLE: 0060 = 60mm MIN C = STANDARD WIRE 9999 = 9999mm MAX D = TWISTED PAIR CONNECTOR FIXING STYLE: WIRE GAUGE: LO = NO LATCHES 1 = 26AWG 2 = 28AWGL4 = LATCHES (MALE ONLY) 3 = 30AWGWIRE COLOUR: 05 = WHITE TOTAL No. OF CONTACTS: SEE NOTE 9 ON SHEET 6 06, 10, 12, 16, 20, 26, 34, 50

RTP	1	04.04.23	32231			
NAME	ISS.	DATE	CN/CO			
APPROVED: A.BOXALL						
CHECKED: M.RUDKIN						
DRAWN: R.PORTLOCK						
ASSEMBLY DRG:						

www.harwin.com

TOLERANCES

 $X. = \pm 1$ mm $X.X = \pm 0.50$ mm $X.XX = \pm 0.20mm$ $X.XXX = \pm 0.01mm$

ANGLES = $\pm 5^{\circ}$ **UNLESS STATED**

THIS DRAWING AND ANY INFORMATION OR DESCRIPTIVE MATTER SET OUT HEREON ARE CONFIDENTIAL AND COPYRIGHT PROPERTY OF THE HARWIN GROUP AND MUST NOT BE DISCLOSED LOANED, COPIED OR USED FOR MANUFACTURING, TENDERING OR FOR ANY OTHER PURPOSE WITHOUT THEIR

WRITTEN PERMISSION.

SEE SHEET 6

MATERIAL:

GECKO LATCHED

DOUBLE-ENDED CABLE ASSEMBLY

DRAWING NUMBER:

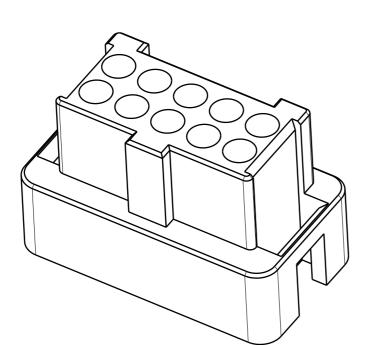
G125-XXXXXXXXLX-XXXXX

THIRD ANGLE PROJECTION

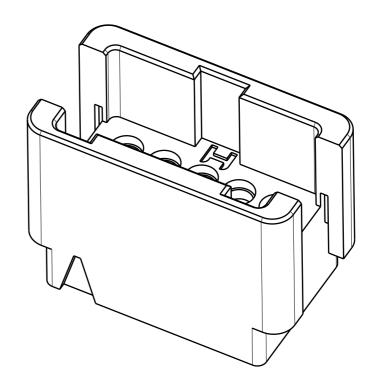
ALL DIMENSIONS IN mm

FIXING STYLES

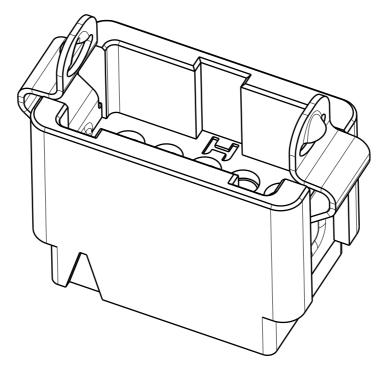
LO - FEMALE EXAMPLE: G125-2041096



LO - MALE EXAMPLE: G125-3041096



L4 - MALE ONLY EXAMPLE: G125-3041096L4



RTP	1	04.04.23	32231		
NAME	ISS.	DATE	CN/CO		
APPROVED: A.BOXALL					
CHECKED: M.RUDKIN					
DRAWN	۱:	R.PORTL	OCK		
ASSEMBLY DRG:					

17. SEE BILL OF MATERIALS TABLE ON SHEET 6 AND ORDER CODE FOR FIXING IDENTIFICATION.

www.harwin.com

TOLERANCES

 $X. = \pm 1$ mm $X.X = \pm 0.50$ mm $X.XX = \pm 0.20$ mm

 $X.XXX = \pm 0.01mm$ ANGLES = $\pm 5^{\circ}$ UNLESS STATED

THIS DRAWING AND ANY INFORMATION OR DESCRIPTIVE MATTER SET OUT HEREON ARE CONFIDENTIAL AND COPYRIGHT PROPERTY OF THE HARWIN GROUP AND MUST NOT BE DISCLOSED, LOANED, COPIED OR USED FOR MANUFACTURING, TENDERING OR FOR ANY OTHER PURPOSE WITHOUT THEIR

WRITTEN PERMISSION.

MATERIAL:

SEE SHEET 6

TITLE:

GECKO LATCHED DOUBLE-ENDED CABLE ASSEMBLY

DRAWING NUMBER:

G125-XXXXXXXXLX-XXXXXX 90F9