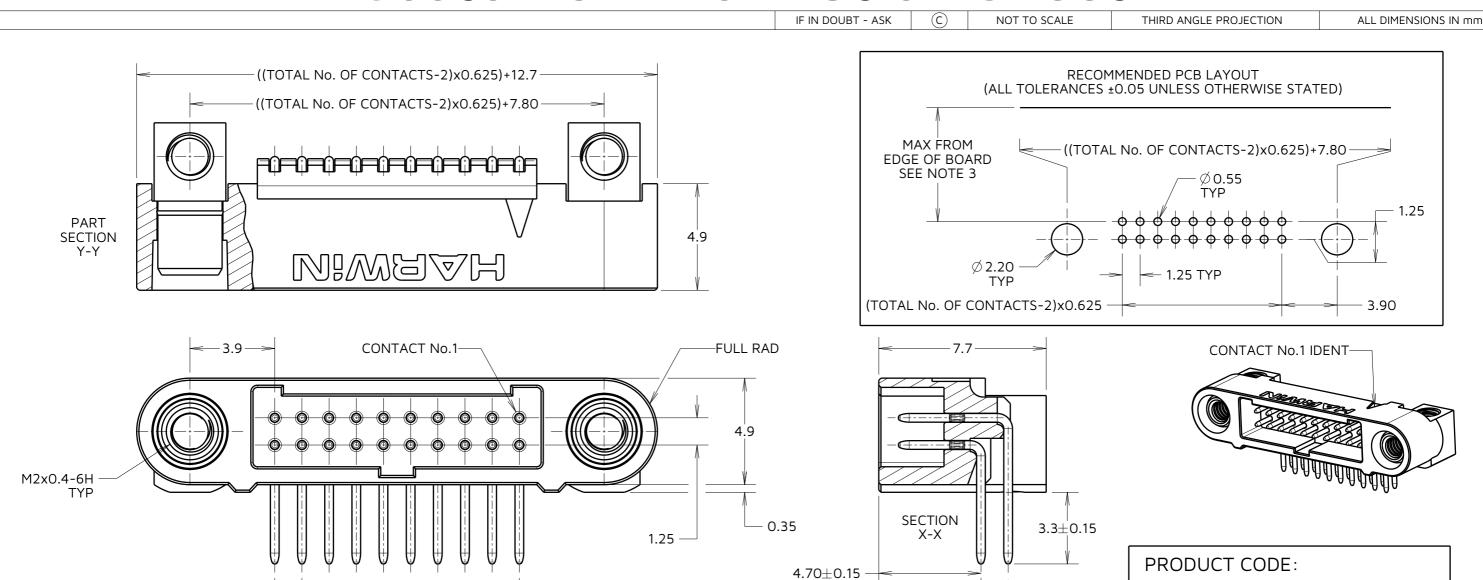
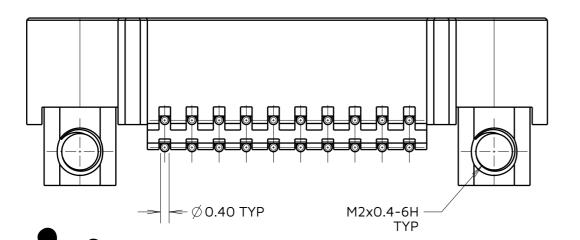
Customer Information Sheet





(TOTAL No. OF CONTACTS-2)x0.625

CONNECTOR AND PCB LAYOUT DETAILS ONLY. SEE SHEET 4 FOR TAPE AND REEL DETAILS.

- 1. FOR MATERIALS, FINISH AND SPECIFICATION SEE GECKO SERIES CONNECTORS SPECIFICATION SUMMARY SHEET OR COMPONENT SPECIFICATION C125XX (LATEST ISSUE) FOR FULL SPECIFICATION.
- 2. DRAWING SHOWS CONNECTOR WITH 20 CONTACTS.

1.25

- 3. MAX DISTANCE OF NEARSIDE CONTACTS TO BOARD EDGE WHEN MATED WITH: -UNSHIELDED CABLE: 4.90mm -SHIELDED CABLE : 2.75mm
- 4. A RANGE OF SUITABLE M2 BOARD MOUNT SCREWS ARE AVAILABLE SEPARATELY. VISIT HARWIN.COM FOR DETAILS.

THIS DRAWING AND ANY INFORMATION OR DESCRIPTIVE

	1	I	I		
AB	3	01.05.24	34006		
NAME	ISS.	DATE	CN/CO		
APPROVED: A.BOXALL					
CHECK	ED:	A.YEOMANS			
DRAWN:		R.PORTLOCK			
ASSEMBLY DRG:					

www.harwin.com

 $X. = \pm 1$ mm $X.X = \pm 0.50$ mm $X.XX = \pm 0.20mm$ $X.XXX = \pm 0.01$ mm ANGLES = $\pm 5^{\circ}$

UNLESS STATED

MATTER SET OUT HEREON ARE CONFIDENTIAL AND COPYRIGHT PROPERTY OF THE HARWIN GROUP AND MUST NOT BE DISCLOSED LOANED, COPIED OR USED FOR MANUFACTURING, TENDERING OR FOR ANY OTHER PURPOSE WITHOUT THEIR WRITTEN PERMISSION.

MATERIAL:

TITLE: GECKO-SL HORIZONTAL

G125-MH1XX05M4R

SEE ABOVE

TOTAL No. OF CONTACTS -06, 10, 12, 16, 20, 26, 34 & 50.

> PC-TAIL MALE CONNECTOR **ASSEMBLY IN TAPE & REEL**

DRAWING NUMBER: G125-MH1XX05M4R

Customer Information Sheet

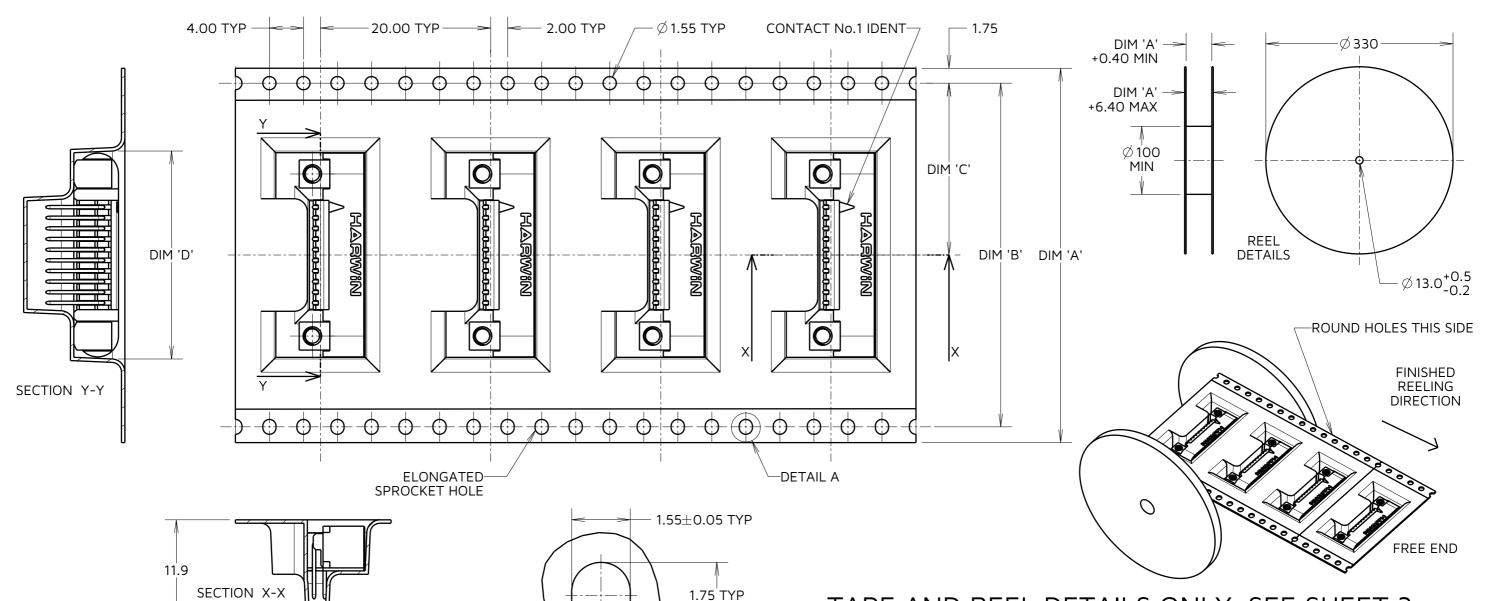
IF IN DOUBT - ASK

c)

OT TO SCALE

THIRD ANGLE PROJECTION

ALL DIMENSIONS IN mm





PRODUCT CODE:

G125-MH1XX05M4R

DETAIL A

TOTAL No. OF CONTACTS —— 06, 10, 12, 16, 20, 26, 34 & 50.

TAPE AND REEL DETAILS ONLY. SEE SHEET 3 FOR CONNECTOR AND PCB LAYOUT DETAILS.

PART No.	DIM 'A'	DIM 'B'	DIM 'C'	DIM 'D'
G125-MH10605M4R	32.0±0.3	28.40	14.20	15.30±0.15
G125-MH11005M4R				17.80±0.15
G125-MH11205M4R				19.05±0.15
G125-MH11605M4R	44.0±0.3	40.40	20.20±0.15	21.55±0.15
G125-MH12005M4R				24.05±0.15
G125-MH12605M4R				27.80±0.15
G125-MH13405M4R	56.0±0.3	52.40	26.20±0.15	32.80±0.15
G125-MH15005M4R				42.80±0.15

	ı	ı	ı			
AB	3	01.05.24	34006			
NAME	ISS.	DATE	CN/CO			
APPROVED: A.BOXALL						
CHECK	ED:	A.YEOMANS				
DRAWI	٧:	R.PORTLOCK				
ASSEMBLY DRG:						

NOTES:

- 5. COMPONENTS ARE ORIENTED IN TAPE POCKETS AS SHOWN.
- 6. COMPONENTS ARE SUPPLIED IN REELS OF 250 CONNECTORS
- 7. THIS PRODUCT IS TAPE AND REELED IN GENERAL ACCORDANCE WITH EIA-481 (ELECTRONICS INDUSTRIES ASSOCIATION).
- 8. SEE DRAWING G125-MH1XX05M4P FOR OTHER QUANTITIES.



www.harwin.com

TOLERANCES X = +1mm

X. = ±1mm X.X = ±0.50mm X.XX = ±0.20mm X.XXX = ±0.01mm

ANGLES = $\pm 5^{\circ}$ UNLESS STATED

THIS DRAWING AND ANY INFORMATION OR DESCRIPTIVE MATTER SET OUT HEREON ARE CONFIDENTIAL AND COPYRIGHT PROPERTY OF THE HARWIN GROUP AND MUST NOT BE DISCLOSED, LOANED, COPIED OR USED FOR MANUFACTURING, TENDERING OR FOR ANY OTHER PURPOSE WITHOUT THEIR

WRITTEN PERMISSION.

MATERIAL:

SEE SHEET 3

TITL

TITLE: GECKO-SL HORIZONTAL PC-TAIL MALE CONNECTOR ASSEMBLY IN TAPE & REEL

DRAWING NUMBER:

G125-MH1XX05M4R

SHT 4 OF